**DATE:** February 18, 2025

**REPORT NO:** T-02-2025

SUBJECT: 2025 Operating and Capital Budget Update

**CONTACT:** Katelyn Repovs, CPA, CA Director of Corporate Services/ Chief

Financial Officer

#### OVERVIEW:

- At the January 27, 2025 Council meeting, Administration presented the 2025 Draft Operating and Capital Budget which required a base tax levy of \$10,542,540, equating to a levy increase of 7.58%, after factoring in assessment growth. With the inclusion of the hospital levy of \$206,900, the total proposed levy, after assessment growth, represented a 7.21% increase over 2024.
- This report recommends a revised base tax levy of \$10,363,130, reflecting a decrease of \$179,410 (or 1.85%), compared to the January 27, 2025 report.
- This revised levy represents a 5.73% increase over 2024, after factoring in assessment growth. With the inclusion of the hospital levy, the **total** recommended levy, after assessment growth, represents a 5.40% increase over 2024. The estimated increase in the West Lincoln portion of the tax bill, for an average residential home, is \$90.34, or \$7.53 increase per month.
- Council will be presented with the Final 2025 Operating and Capital Budget Report, with all necessary schedules, at the February 24, 2025 Council meeting.

#### **RECOMMENDATION:**

- 1. That, Recommendation Report T-02-2025, titled "2025 Operating and Capital Budget Update", dated February 18, 2025, be received; and,
- 2. That, the 2025 general base tax levy of \$10,363,130 be approved; and,
- 3. That, the 2025 hospital levy of \$206,900 be approved; and,
- 4. That, the 2025 urban service area levy of \$199,440 be approved; and,
- 5. That, the 2025 water and wastewater utility user fees and charges, as presented in Schedule B, with an effective date of July 1, 2025 be approved; and,
- 6. That, Administration be directed to prepare the Final 2025 Operating and Capital Budget report, with all necessary attachments, for presentation and approval at the February 24, 2025 Council Meeting.

#### **ALIGNMENT TO STRATEGIC PLAN:**

The 2025 Budget supports all of the Strategic Plan Themes:

- Build a safe, connected, caring and active community
- · Champion strategic and responsible growth
- Enrich our strong agricultural legacy
- Advance organizational capacity and effectiveness

#### **BACKGROUND:**

At the January 27, 2025 Council meeting, Report T-01-2025 was presented to Council, which outlined the 2025 Draft Operating and Capital Budget. This is attached as **Schedule C**, as information for Council. This draft budget required a 2025 general base tax levy of \$10,542,540, which represented a 7.58% increase over the 2024 levy.

While Administration continues to endorse the previously proposed levy of \$10,542,540, representing a 7.58% increase over 2024, the feedback received from Council at the January 27, 2025 Council meeting has been recognized. Therefore, in response to this, Administration has provided a path towards a reduced 2025 general levy requirement ask from Council through this report.

It is important to remember that every \$97,091 increase or decrease in the tax-funded budget equates to a 1% general tax levy adjustment, which translates to an approximate \$16 adjustment in taxes paid on an average residential home assessed at \$390,400.

#### **CURRENT SITUATION:**

The following adjustments have been made to the initial Draft 2025 Operating and Capital Budget that was presented at the January 27, 2025 Council meeting. These adjustments have resulted in a **decrease to the levy of \$179,410 or a 1.85% decrease**. This results in a revised levy requirement of \$10,363,130, reflecting a 5.73% increase over 2024, after assessment growth. With the inclusion of the hospital levy, the total recommended levy of \$10,570,030, after assessment growth, **is a 5.40% increase over 2024**. Administration is not recommending any changes to the hospital levy or the urban service area levy as presented in Report T-01-2025.

Administration has prepared a presentation outlining the changes to the 2025 Operating and Capital Budget, which is attached as **Schedule A** to this report. These changes, and any further changes, will be reflected in the Final 2025 Operating and Capital Budget Report and its accompanying schedules, at the February 24, 2025 Council meeting.

#### 1. \$120,000 Reduction to Capital-Related Reserve Transfers

The budget for Project 1185, Silverdale Road Resurfacing (Twenty Mile Road to Regional Road 20), has been further analysed by Administration upon recently being in receipt of a pavement/geotechnical report that better informed Administration of the existing pavement structure and subsurface condition of this road. While the project

scope would remain the same, a new budget is proposed of \$1,200,000, a reduction of \$300,000 from what was presented through Report T-01-2025. The new budget of \$1,200,000 would be funded through a Transfer from the Capital Reserve of \$650,000 and \$550,000 of CCBF funding. This expenditure reduction allows for a decrease in the capital reserve transfer in 2025.

In addition, in light of Administration's continued work on the 2024 year-end financial analysis, further review of the levy-funded reserve transfer requirements has been performed. This, coupled with the Silverdale Road project change, has resulted in the following reserve transfer adjustments:

- Capital Reserve Transfer, reduced by \$100,000
- Facility Reserve Transfer, reduced by \$10,000
- Planning Reserve Transfer, reduced by \$10,000

It is important to note that the 2025 reserve transfers that remain within the base levy would still allow for the appropriate funding of the 2025 capital and special projects.

#### 2. \$59,410 Decrease to Wages and Benefits Budget

Through the 2024 Operating Budget, Council approved a temporary role of Community Engagement and Events Coordinator within the Recreation Department, which represented a 0.5 FTE (full-time equivalent) increase. This 0.5 FTE position was originally included in the Draft 2025 Budget presented on January 27, 2025. While Administration endorses retaining of the position, based on feedback received along with the need to balance budgetary pressures, Administration has now removed the role from the 2025 base budget, resulting in a **decrease to the levy of \$53,840**.

In addition, the West Lincoln Public Library Board approved a reduction to the part-time Public Service Assistant pooled hours, by 210 hours, resulting in a **decrease to the levy of \$5,570**.

#### **ADDITIONAL OPTIONS:**

In addition to the above adjustments, Administration has provided additional options to Council if the desire is to lower the levy requirement further. If Council were to approve any of the options below, the result would be an additional decrease to the levy as outlined. A separate resolution would be required to direct Administration to make these changes to the 2025 Operating and Capital Budget.

Option 1: Remove Project 1221, Trees for All, from the Ten Year Capital Plan Trees for All represents a Niagara Peninsula Conservation Authority (NPCA)-led initiative where funding is provided to enable tree plantings on private and public property. More information on this project is included on Schedule D to Report T-01-2025. This is a three-year project, spanning 2025 to 2027, at a total budget of \$30,000, and is funded through a Transfer from the Capital Reserve. If this project is eliminated from the Ten Year Capital Plan, this would result in a decrease to the levy of \$30,000. This would not result in any service level changes provided to the public.

## Option 2: Use of Planning Reserve to Fund the Loss in Developer Contribution for Planning Department Position

As discussed during the 2024 budget process, the Land Owners Group is not providing funding in the amount of \$121,200 that was to be used towards the additional Planning Department position as approved through Report PD-76-2022. The 2024 levy impact was \$61,200, with the remaining \$60,000 being funded from the Planning Reserve. In the 2025 budget, Administration has proposed the full impact of this position to be levy-funded, with this remaining \$60,000 on the 2025 levy, rather than funded from the Planning Reserve.

However, Council could opt for the deferral of this \$60,000 on the 2025 levy, and have it funded through the Planning Reserve. This means that the full impact of this position, with the remaining \$60,000, would be deferred for one more year, and it would be included on the 2026 levy. If this was done, it would result in a decrease to the 2025 levy of \$60,000. This would not result in any service level changes currently provided to the public.

#### **Option 3: Remove Budget for Community Group Grants Program**

The Township has historically provided funding in the budget towards a community sponsorship program for local non-profit organizations. Upon review of the applications, Administration provides a recommendation to Council on how to allocate the funding.

Currently, the 2025 budget reflects an amount of \$15,610 towards this program. If the program was eliminated, it would result in a decrease to the levy of \$15,610. While this would not result in a service level change provided to the general public, these non-profit organizations may be negatively impacted by this loss in funding.

Options 1 to 3 listed above have been offered to Council as they would not result in significant service level changes or the elimination of any permanent staff. Council can direct Administration to include one of the above options, or a combination of them. The inclusion of any of the above options would result in a new levy.

#### WATER AND WASTEWASTER USER FEES:

**Schedule B** to this report outlines the recommended Water and Wastewater utility user fees and charges, all of which would come into effect on July 1, 2025.

It is important to remember that the Township's Water and Wastewater expenditures are to be funded 100% through user fees, therefore having appropriate user fees established to cover the costs of providing the associated service is essential.

The 2025 budget accounts for a 6.0% increase to the water and wastewater variable (consumptive) rates, a 6.0% increase to the fixed water and wastewater base rates, and a 6.0% increase in the bulk water filling station rate, all effective July 1, 2025. The resulting new fees are included on the attached schedule.

Administration is proposing a new user fee, "Customer Failure to Allow Access to or Installation of Water Meter", of \$100. When a situation arises that warrants this fee, it

would be charged quarterly through the customer's utility bill, until the meter is replaced. The justification for this fee is as follows: In the event that Administration identifies a need to replace an existing water meter, time is spent coordinating with the customer on this. For customers that are responsive to these requests in a reasonable time, no fee would be charged. However, in some cases, the customer is unresponsive to all communication attempts or the customer refuses access, which leads to the water meter never being replaced. This results in estimates being placed on the customer's water account, which can lead to inaccurate billing. Therefore, for repeatedly unresponsive customers or those that refuse access, this fee is warranted to recover costs associated with the attempt to install a new meter, which is essential to ensure accurate billing and system maintenance. This fee will allow for better cooperation in the meter installation process, reduce administrative burden, and improve overall system efficiency. Administration is currently reviewing the process in which the fee would be charged, with a planned implementation of the new fee on July 1, 2025, in line with all other utility user fee changes.

#### FINANCIAL IMPLICATIONS:

Administration is recommending a 2025 general tax levy of \$10,363,130, a 2025 hospital tax levy of \$206,900, and a 2025 urban service area levy of \$199,440. These proposed levy requirements represent the revenue that the Township needs to collect from taxpayers in order to fund services and infrastructure needs, such as road maintenance, emergency services, parks and libraries.

This levy supports a 2025 Capital Budget that includes 50 Capital and Special Projects, at a total value of \$10.1 million, and supports a 2025 Operating Budget that includes \$24 million in operating expenditures.

From a taxpayer perspective, the estimated impact to the total local portion of the tax bill, based on an average assessment of \$390,400, is as follows:

	2024 Total Taxes	2025 Total Taxes (Updated)	\$ Change	% Change
Assessment	\$390,400	\$390,400	\$0	0%
Municipal Hospital	\$1,658.00 \$38.68	\$1,752.04 \$34.98	\$94.04 -\$3.70	5.67% -9.57%
TOTAL	\$1,696.68	\$1,787.02	\$90.34	5.32%
Urban Service Area	\$72.60	\$76.83	\$4.23	5.83%
TOTAL WITH URBAN SERVICE AREA	\$1,769.28	\$1,863.85	\$94.57	5.35%

The Township portion of the tax bill will see a monthly increase of \$7.53 on the average single detached home in the rural area and a monthly increase of \$7.88 on the average single detached home in the urban area of Smithville.

#### **INTER-DEPARTMENTAL COMMENTS:**

Department Heads worked with their staff to send in initial budget plans which were then reviewed and discussed with the Finance Department and CAO. The budget adjustments presented in this report were prepared and discussed with each applicable department. This report was prepared in consultation with the CAO. The Library Board approves the budget submitted for the Library and any requested adjustments. The Water and Wastewater utility user fees were prepared in conjunction with the applicable departments.

#### **CONCLUSION:**

It is requested that the updated 2025 Operating and Capital Budget and the water and wastewater user fees be approved as presented. Administration will be presenting the Final 2025 Operating and Capital Budget, with all necessary attachments, at the February 24, 2025 Council Meeting.

#### **SCHEDULES:**

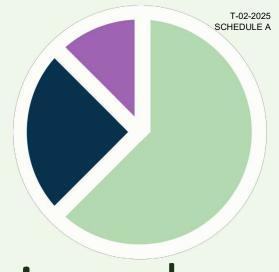
- **Schedule A** 2025 Operating and Capital Budget Update Presentation
- Schedule B Water and Wastewater Utility User Fees and Charges
- Schedule C Report T-01-2025 2025 Draft Operating and Capital Budget

Prepared & Submitted by: Approved by:

Katelyn Repovs, CPA, CA
Director of Corporate Services/
Chief Financial Officer

Justin Paylove (On behalf of CAO McBride)





# Township of West Lincoln

2025 OPERATING AND CAPITAL BUDGET UPDATE February 18, 2025

## Budget 2025 – Key Factors

- Due to assessment growth of 1.01%, the first \$97,772 of increase to the overall tax levy has no impact to property owners
- An expenditure increase/decrease of \$97,091 equates to a 1% change in the tax levy
- A 1% change to the tax levy equates to an approximate \$16 change to the West Lincoln portion of taxes for an average residential home, with an assessment of \$390,400
- MPAC valuations are based on the assessment date of January 1, 2016, and will continue to be used for both the 2024 and 2025 property tax years

## Updates Made to 2025 Budget

Budget presented at the January 27, 2025 Council meeting included a general tax levy of \$10,542,540; 2025 levy has now been reduced by Administration to \$10,363,130, a **reduction of \$179,410.** Changes are outlined below:

	Net \$ Change	% Change
<ul> <li>Reduction in Transfer to Capital-Related Reserves (facility, planning, capital reserves)</li> </ul>	• \$(120,000)	• (1.24)%
<ul> <li>Decrease in Wages &amp; Benefits Budget:</li> <li>Removal of Community Engagement &amp; Events Coordinator Position</li> <li>Decrease in Part-Time Library Public Service Assistant Hours</li> </ul>	<ul><li>\$(53,840)</li><li>\$(5,570)</li></ul>	<ul><li>(0.55)%</li><li>(0.06)%</li></ul>

T-02-2025 SCHEDULE A

# Summary of Levy Requirement Changes – 2025 vs 2024

		2025 Updated Levy	2	2024 Approved Levy	Variance (\$)	Variance (%)	2025 Original Draft Levy Variance (%)
Assessment Growth (%)	·	1.01%		0.36%			
Assessment Growth (\$)	\$	97,772	\$	32,800			
BASE LEVY	\$	10,363,130	\$	9,709,110	\$ 654,020	6.74%	8.58%
LESS: VALUE OF 2025 ASSESSMENT GROWTH	\$	(97,772)			\$ (97,772)		
TOTAL BASE LEVY, AFTER GROWTH	\$	10,265,358	\$	9,709,110	\$ 556,248	5.73%	7.58%
HOSPITAL LEVY	\$	206,900	\$	226,500	\$ (19,600)	-8.65%	-8.65%
TOTAL LEVY, AFTER GROWTH	\$	10,472,258	\$	9,935,610	\$ 536,648	5.40%	7.21%

# 2025 Base Operating and Capital Budget Levy – Township Portion

	202	2024 Township Taxes		2025 Township Taxes 2 (Original Draft)		2025 Township Taxes (Updated)		Change	% Change
Assessment	\$	390,400	\$	390,400	\$	390,400	\$	-	0%
Municipal	\$	1,658.00	\$	1,782.37	\$	1,752.04	\$	94.04	5.67%
Hospital	\$	38.68	\$	34.98	\$	34.98	\$	(3.70)	-9.57%
TOTAL	\$	1,696.68	\$	1,817.35	\$	1,787.02	\$	90.34	5.32%
Urban Service Area	\$	72.60	\$	76.83	\$	76.83	\$	4.23	5.83%
TOTAL WITH URBAN SERVICE AREA	\$	1,769.28	\$	1,894.18	\$	1,863.85	\$	94.57	5.35%

# 2025 Base Operating and Capital Budget Levy – Blended Rate

	2	024 Total	2025 Total Taxes	2	2025 Total Taxes	Ś	Change	% Change
		Taxes	(Original Draft)		(Updated)	y change		, o cinange
Assessment	\$	390,400	\$ 390,400	\$	390,400	\$	-	0%
Municipal	\$	1,658.00	\$ 1,782.37	\$	1,752.04	\$	94.04	5.67%
Hospital	\$	38.68	\$ 34.98	\$	34.98	\$	(3.70)	-9.57%
Total Township	\$	1,696.68	\$ 1,817.35	\$	1,787.02	\$	90.34	5.32%
Total Region	\$	2,889.18	\$ 3,128.40	\$	3,128.40	\$	239.22	8.28%
Education	\$	597.31	\$ 597.31	\$	597.31	\$	-	0.00%
TOTAL	\$	5,183.17	\$ 5,543.06	\$	5,512.73	\$	329.56	6.36%
Urban Service Area	\$	72.60	\$ 76.83	\$	76.83	\$	4.23	5.83%
TOTAL WITH URBAN SERVICE AREA	\$	5,255.77	\$ 5,619.89	\$	5,589.56	\$	333.79	6.35%

Page 25 of 186

## Additional Options to Decrease Levy

- 1) Remove Project 1221, Trees for All, from the Ten Year Capital Plan
  - Reduction in levy of \$30,000 (or 0.31%)
- 2) Use of Planning Reserve to Fund the Loss in Developer Contribution for Planning Department Position
  - Reduction in levy of \$60,000 (or 0.62%)
- 3) Remove Budget for Community Group Grants Program
  - Reduction in levy of \$15,610 (or 0.16%)

## Questions/Comments

. .

**SERVICE AREA: UTILITY** 

Description	2024 Fee	2025 Fee	Change	HST
WATER & WASTEWATER RATES				
Note: Changes are effective July 1 of each year.				
Metered Water Rates				
Consumptive Rate (per cubic metre)	\$1.71	\$1.81	\$0.10	N
Quarterly Base Charge - 5/8" Meter	\$47.99	\$50.87	\$2.88	N
Quarterly Base Charge - 3/4" Meter	\$47.99	\$50.87	\$2.88	N
Quarterly Base Charge - 1" Meter	\$119.96	\$127.16	\$7.20	N
Quarterly Base Charge - 1 ¼" Meter	\$179.93	\$190.73	\$10.80	N
Quarterly Base Charge - 1 ½" Meter	\$239.92	\$254.32	\$14.40	N
Quarterly Base Charge - 2" Meter	\$383.86	\$406.89	\$23.03	N
Quarterly Base Charge - 3" Meter	\$767.73	\$813.79		N
Quarterly Base Charge - 4" Meter	\$1,199.58	\$1,271.55		N
Quarterly Base Charge - 6" Meter	\$2,399.13	\$2,543.08		N
Quarterly Base Charge - 8" Meter	\$3,838.61	\$4,068.93		N
Metered Wastewater Rates	40/00000	7 7/2 2 2 2 2 2		
Consumptive Rate (per cubic metre)	\$1.97	\$2.09	\$0.12	N
Quarterly Base Charge - 5/8" Meter	\$110.62	\$117.26	\$6.64	N
Quarterly Base Charge - 3/4" Meter	\$110.62	\$117.26	\$6.64	N
Quarterly Base Charge - 1" Meter	\$276.58	\$293.17	\$16.59	N
Quarterly Base Charge - 1 1/4" Meter	\$414.84	\$439.73	\$24.89	N
Quarterly Base Charge - 1 ½" Meter	\$553.14	\$586.33	\$33.19	N
Quarterly Base Charge - 2" Meter	\$885.00	\$938.10	\$53.10	N
Quarterly Base Charge - 3" Meter	\$1,770.01	\$1,876.21	\$106.20	N
Quarterly Base Charge - 4" Meter	\$2,765.63	\$2,931.57	\$165.94	N
Quarterly Base Charge - 6" Meter	\$5,531.26	\$5,863.14		N
Quarterly Base Charge - 8" Meter	\$8,850.02	\$9,381.02		N
Bulk Water Filling Station Rate	+0/000.0=1	40/002.02	122	
Consumptive Rate (per cubic metre)	\$2.32	\$2.46	\$0.14	N
FINANCE UTILITY ADMINISTRATION				
New Bulk Water Account Set Up Fee (Permanent and	±47.00	<b>#E0.00</b>	#2.00	
remporary)	\$47.00	\$50.00	\$3.00	Y
Non-Refundable Fee, if Bulk Water Account Denied	N/A	\$25.00	\$25.00	Υ
New Bulk Water Account Credit Check (if needed)	Actual costs	Actual costs		Y
New Metered Account Set Up Fee	\$17.00	\$18.00	\$1.00	Y
Penalty for Late Water Account Payment (per quarter)	5%	5%	-	N
Penalty for Late Bulk Water Payment (per month)	1.25%	1.25%	-	N
Final Reminder Notice for Overdue Accounts	\$24.00	\$25.00	\$1.00	N
Minimum Bulk Water Usage (per month)	\$16.00	\$17.00	\$1.00	N
Water Bill - Duplicate Copy	\$9.00	\$10.00	\$1.00	N
Vater Statement	\$9.00	\$10.00	\$1.00	N
Bulk Water Deposit, non-interest bearing (refundable upon				
closure of account in good standing)	\$400.00	\$500.00	\$100.00	N
Collection Charges per External Vendor(s)	Actual costs	Actual costs	-	N

**SERVICE AREA: UTILITY** 

Description 2024 Fee 2025 Fee Change HST

#### **PUBLIC WORKS UTILITY ADMINISTRATION**

PUBLIC WORKS UTILITY ADMINISTRATION  Tests United of Water Meter & Service Pine				
Installation of Water Meter & Service Pipe	h with a financial to	.i.i.a.a./a	ا ما المانية	
The cost of installing a Township owned water meter in each	n unit of a subaiv	ision/ muiti-unit	builaing, ai	na eacn
new building.			140 00L	
Installation of New 5/8" Meter (includes installation)	\$660.00	\$700.00	\$40.00	N
Installation of New 3/4" Meter (includes installation)	\$725.00	\$775.00	\$50.00	N
Installation of New 1" Meter (includes installation)	\$865.00	\$915.00	\$50.00	N
Installation of New 1 ¼" Meter (includes installation)	\$865.00	N/A	-	N
Installation of New 1 1/2" Meter (includes installation)	\$1,300.00	\$1,350.00	\$50.00	N
Cost of New 2" Meter (excludes installation)	\$1,475.00	\$1,550.00	\$75.00	N
Cost of New 3" Meter (excludes installation)	\$5,100.00	\$5,300.00	\$200.00	N
Cost of New 4" Meter (excludes installation)	\$6,500.00	\$6,700.00	\$200.00	N
Cost of New 6" Meter (excludes installation)	\$10,000.00	\$10,200.00	\$200.00	N
Cost of New 8" Meter (excludes installation)	\$14,250.00	\$14,500.00	\$250.00	N
Cost of New Compound Motor (evaluate installation)	Actual + 10%	Actual + 10%		N
Cost of New Compound Meter (excludes installation)	admin	admin	-	N
The cost of installing each water service from the watermain	n in or under any	highway to the	limits of the	private
property.	ŕ	- ,		•
	Actual + 10%	Actual + 10%		
Installation of New 3/4" Service (meter not included)	admin	admin	-	N
Installation of New Service Exceeding 3/4" (meter not	Actual + 10%	Actual + 10%		
included)	admin	admin	-	N
Tapping Service Exceeding 3/4" up to 2"	\$286.00	\$295.00	\$9.00	N
	Actual + 10%	Actual + 10%	42.00	
Public Sewer Hook-Up	admin	admin	-	N
Other Charges	dumin	danning		
Water Turn On/Off - During Normal Business Hours	\$85.00	\$88.00	\$3.00	N
Water Turn On/Off - Outside Normal Business Hours	\$250.00	\$258.00	\$8.00	N
Water Same Day Read Request	\$125.00	\$129.00	\$4.00	N
Customer Failure to Allow Access to or Installation of				
Water Meter (per quarter)	N/A	\$100.00	\$100.00	N
Water Meter Rox Deposit, non-interest bearing (refundable				
upon closure of customer in good standing)	\$5,000.00	\$5,000.00	\$0.00	N
Water On Construction (Flat Rate)				
Residential	\$266.00	\$274.00	\$8.00	N
Commercial, Industrial and Institutional	\$425.00	\$438.00	\$13.00	N N
כטווווויבוכומו, ווועטטוומו מווע וווטנונענוטוומו	φπ∠J.00 <u> </u>	φτ.ου[	Φ12.00	IN



**DATE:** January 27, 2025

**REPORT NO:** T-01-2025

SUBJECT: 2025 Draft Operating and Capital Budget

**CONTACT:** Katelyn Repovs, CPA, CA, Director of Corporate Services and Chief

Financial Officer

#### **OVERVIEW:**

• The Draft 2025 Operating Budget supports \$24 million in operating expenditures, funded through property taxes, user fees, grants and reserve transfers.

- The Draft 2025 Capital Budget includes 50 Capital & Special Projects at a total value of \$10.4 million, with the largest investment being in Transportation Infrastructure totaling \$6.8 million.
- The Draft 2025 Budget proposes a base tax levy of \$10,542,540, which represents a 7.58% increase over 2024, after factoring in 2025 assessment growth of 1.01%.
- With the inclusion of the hospital levy of \$206,900, which reflects a decrease of \$19,600 over 2024, the total proposed levy, after assessment growth, represents a 7.21% increase over 2024. The estimated increase in the West Lincoln portion of the tax bill, for an average residential home, is \$120.68.
- The total urban service area levy is proposed at \$199,440, an increase of \$13,120 over 2024. For an average residential home in the urban area of Smithville, this represents an estimated increase of \$4.23 from 2024.
- Every \$97,081 of additional expenditures or savings added to this draft budget equates to a 1% base tax levy adjustment, which translates to a \$16 adjustment in taxes to the average residential home.
- The final budget presentation and discussion will take place at the Corporate Services Committee meeting scheduled for Tuesday, February 18, 2025, with an additional date set for Wednesday, February 19, 2025, if required, with ratification at the Council meeting scheduled for Monday, February 24, 2025.

#### **RECOMMENDATION:**

1) That, Report T-01-2025, regarding the "2025 Draft Operating and Capital Budget" dated January 27, 2025, be received for information.

#### ALIGNMENT TO STRATEGIC PLAN:

The 2025 Draft Budget supports the following Strategic Plan Themes:

- Build a safe, connected, caring and active community
- Champion strategic and responsible growth
- Enrich our strong agricultural legacy
- Advance organizational capacity and effectiveness

#### **BACKGROUND:**

The purpose of this report is to give Council an opportunity to review and discuss the draft budget prior to the final budget meeting. Approval of the 2025 Operating and Capital Budget is scheduled to take place on Monday, February 18, 2025. If necessary, Tuesday, February 19, 2025 has also been set aside as a budget meeting.

Council is asked to approve an Operating and Capital budget each year, which is developed and presented by Administration. The 2025 budget includes approximately \$24 million of operating expenditures and approximately \$10.4 million in Capital and Special Project expenditures. These expenditure items are mainly funded through user fees, grants, reserve transfers and the tax levy. One of the key outcomes of the budget process is the establishment of the required tax levy and ultimately the tax rate, which will be levied on properties in West Lincoln. Property owners in West Lincoln receive a tax bill from the Township that includes taxes levied by the Township, Niagara Region and Province of Ontario (for Education).

Every \$97,091 increase or decrease in the tax-funded budget equates to a 1% general tax levy adjustment, which translates to an approximate \$16 adjustment in taxes paid on an average residential home assessed at \$390,400. The increase in the amount needed from the tax base does not directly relate to an increase in taxes on a residential home, but rather it is the increase in the overall tax levy required year over year.

This information is provided to assist Council in understanding the estimated effects of the draft budget as presented and alternatively how adjustments to the amount needed from the tax levy impacts the average residence. The average value of \$390,400 is based on MPAC (Municipal Property Assessment Corporation) data and is reflective of 2016 market values. At the time of writing this report, there has been no announcement from the Minister of Finance as to when a new assessment date may be introduced.

To foster public engagement in the budget process, a Budget Survey was launched in the fall of 2024 to gather community input, with the detailed findings found in **Schedule G** to this report. We received 126 responses to the Budget Survey; those that responded to the survey have provided observations on various services provided by the Township. 65% of the respondents rated the overall value they are receiving from their tax dollars as fair or better.

#### **CURRENT SITUATION:**

#### **OPERATING BUDGET**

The operating budget provides funding for the Township's day-to-day costs of delivering services. In addition, the operating levy provides funding for Capital and Special Projects through reserve transfers and debt repayment. The 2025 draft base budget requires an overall tax levy of \$10,542,540, which represents a 7.58% (or \$833,430) levy increase over 2024, after factoring in assessment growth.

Assessment growth represents new assessment that is brought on the tax roll from new builds, improvements or additions. Assessment growth results in a portion of the tax levy increase not impacting the actual taxes paid by property owners. For the 2025 budget, assessment growth is valued at \$97,772 (1.01%), which is a result of 2025 increases in the industrial and commercial assessment bases compared to 2024. This means that of the \$833,430 increase in the required tax levy, the first \$97,772 of that increase does not increase the taxes paid by property owners.

The 2025 Draft Budget Presentation, attached as **Schedule H**, outlines the major pressures contributing to the 2025 levy increase, along with the significant mitigating factors that reduce the impact of the pressures.

Further information regarding the 2025 Operating Budget can be found in **Schedule A**, which provides a summary of net expenditures broken down by each department for the current and previous budget years. **Schedule B** provides a more detailed breakdown of expenses and revenues, organized by department, comparing the current and previous budget years.

#### 2025 HOSPITAL LEVY

As part of the 2021 Budget, a new hospital levy was introduced, with proposed yearly increases to the levy also shared with Council. This hospital levy is part of the financing plan related to the required local contribution to the \$200 million build. The West Lincoln contribution is \$4,524,850, to be paid for by reserves and debenture funding. The hospital levy ensures that funds are available to pay back the debenture.

To date, \$226,500 had been included in the hospital levy. The debenture proceeds of \$2,670,950 were received in July 2024, which provided Administration with the actual debenture repayment schedule over a 20-year term. Now that the annual repayment amounts are solidified, Administration has determined that a balance of \$206,900 is required in the hospital levy. This supports a decrease in the hospital levy requirement of \$19,600 from 2024, which translates to a \$3.70 decrease for an average residential home.

#### URBAN SERVICE AREA LEVY

The 2025 Draft Budget includes an Urban Service Area levy of \$199,440, an increase of \$13,120 over 2024. The Urban Service Area levy is a special levy collected in the Urban

Service Area of Smithville and funds the cost of streetlights and sidewalks (including sidewalk snow removal) within this designated area. The average homeowner will pay \$76.83 in 2025, an increase of \$4.23 from 2024.

#### WATER AND WASTEWATER (SANITARY SEWER)

The Township's Water and Wastewater expenditures are funded 100% through user fees. The expenditure budget for these two service areas in 2025 is \$2,354,480 for Water and \$2,631,040 for Wastewater for a total of \$4,985,520 being funded through Water and Wastewater fees. The expenditures include transfers totalling \$386,580 to the Water and Wastewater reserves in order to ensure adequate funding for infrastructure repairs and replacements.

The 2025 budget includes a 5.85% increase to the water consumptive rate, a 6.09% increase to the wastewater consumptive rate, and 6.0% increase to the fixed water and wastewater base rates, all effective July 1, 2025. This represents a blended 5.99% increase over the previous year's rates.

In previous years, Administration has proposed fee increases based solely on the Water and Wastewater Rate Study and Financial Plan presented and approved by Council through staff report T-25-2020. However, this 2020 Rate Study forecasted certain levels of expenditure increases from the Niagara Region that are now being surpassed. It is important to note that the Niagara Region approved a 2025 water budget increase of 7.06% over 2024 and a 2025 wastewater budget increase of 15.01% over 2024. The Niagara Region is responsible for the treatment and supply of water and the treatment of wastewater flows for the Township. Region charges make up the majority of the costs in the Township's water and wastewater budgets. Township Administration made concerted effort to keep the 2025 water and wastewater increases below the approved Region increases.

As the rate changes would be effective July 1, 2025, the impact would be on the September 2025 and December 2025 billings. The water consumptive rate would increase to \$1.81 from \$1.71 (per cubic meter) and the fixed quarterly rate for a ¾" service would increase to \$50.87 from \$47.99. The Bulk Water per cubic meter rate change will be \$2.46 from \$2.32. The wastewater consumptive rate would increase to \$2.09 from \$1.97 (per cubic meter) and the fixed quarterly rate for a ¾" service would increase to \$117.26 from \$110.62.

#### 2025 CAPITAL BUDGET

The 2025 proposed projects total \$10,439,650. Funding of the 2025 projects requires a 5.02% increase to the levy, which equates to \$487,330 in additional revenue. **Schedule C** to this report provides a summary of each project, along with its funding source, and **Schedule D** provides a detailed description of each 2025 project. Furthermore, the 2025 Draft Budget Presentation, attached as **Schedule H**, shows the 2025 projects allocated into one of four categories: Rehabilitation/Renewal, Compliance, Growth, or Service

Improvement. Based on project values, 85% of projects fall in the Rehabilitation/Renewal category, 5% in Compliance, 7% in Growth and 3% in Service Improvement. This categorization provides further information to Council to support decision-making.

The Ten Year Capital Plan proposes a total investment of \$160,850,100 over the years 2025 to 2034. Further details regarding these projects listed by department can be found in **Schedule F** and the project funding sources can be found in **Schedule E**.

#### FINANCIAL IMPLICATIONS:

As noted above, Administration is proposing a 2025 general tax levy of \$10,542,540, a 2025 hospital tax levy of \$206,900, and a 2025 urban service area levy of \$199,440. These proposed levy requirements represent the revenue that the Township needs to collect from taxpayers in order to fund services and infrastructure needs, such as road maintenance, emergency services, parks and libraries.

From a taxpayer perspective, the estimated impact to the total local portion of the tax bill, based on an average assessment of \$390,400, is as follows:

	2024 Total Taxes	2025 Total Taxes (Proposed)	\$ Change	% Change
Assessment	\$390,400	\$390,400	\$0	0.00%
Municipal Hospital	\$1,657.99 \$38.68	\$1,782.37 \$34.98	\$124.38 -\$3.70	7.50% -9.57%
TOTAL	\$1,696.67	\$1,817.35	\$120.68	7.11%
Urban Service Area	\$72.60	\$76.83	\$4.23	5.83%
TOTAL WITH URBAN SERVICE AREA	\$1,769.27	\$1,894.18	\$124.91	7.06%

The Township portion of the tax bill will see a monthly increase of \$10.06 on the average single detached home in the rural area and a monthly increase of \$10.41 on the average single detached home in the urban area of Smithville.

#### **INTER-DEPARTMENTAL COMMENTS:**

Department Heads worked with their staff to send in initial budget plans, which are then reviewed and discussed with the Treasurer and CAO, resulting in the final draft document as presented to Council. The Library Board approves the budget submitted for the Library.

#### **CONCLUSION:**

The 2025 Draft Operating and Capital Budget presented to Council is a collaboration

between all Township departments. This has been a challenging budget as Administration continues the attempt to balance the pressure of rising costs and the need to address the infrastructure funding gap, while managing the impact of levy increases to the property tax bill. This is an information report as the request for Final Budget approval will take place at the Corporate Services Committee meeting on February 18, 2025.

#### **SCHEDULES:**

- Schedule A 2025 Draft Operating Budget Summary
- Schedule B 2025 Draft Operating Budget by Department
- Schedule C 2025 Draft Capital and Special Projects Summary
- Schedule D 2025 Draft Capital and Special Projects Detail
- Schedule E 2025 Draft Ten Year Capital Plan by Funding Source
- Schedule F 2025 Draft Ten Year Capital Plan by Department
- Schedule G 2025 Budget Survey Results
- Schedule H 2025 Draft Budget Presentation

Prepared & Submitted by: Approved by:

Katelyn Repovs, CPA, CA
Director of Corporate Services/
Chief Financial Officer

**Truper McBride** CAO

### TOWNSHIP OF WEST LINCOLN 2025 DRAFT OPERATING BUDGET SUMMARY

	2025	2024		
General	Budget	Budget	Variance (\$)	Variance (%)
General	(12,513,270)	(11,459,500)	(1,053,770)	9%
Equipment	-	-	-	0%
Total General	(12,513,270)	(11,459,500)	(1,053,770)	9%
General Government				
Government	406,750	392,610	14,140	4%
Corporate Services	2,439,070	2,066,070	373,000	18%
Total General Government	2,845,820	2,458,680	387,140	16%
Protection Services	4 700 400	4 600 000	400.000	70/
Fire	1,736,400	1,628,200	108,200	7% <b>-</b> 16%
Building Permit & Inspection Services Provincial Offences Act	91,490 (6,330)	109,490 (6,330)	(18,000)	0%
Animal Control	22,540	22,000	540	2%
Total Protection Services	1,844,100	1,753,360	90,740	5%
Transportation Services				
Roads Paved & Unpaved	2,724,890	2,611,610	113,280	4%
Traffic Operations & Roadside Maintenance	199,430	227,570	(28,140)	-12%
Winter Control Crossing Guards	774,540 120,500	730,610 117,170	43,930 3,330	6% 3%
Streetlights	28,410	28,720	(310)	-1%
Bridges & Culverts	301,000	250,920	50,080	20%
Total Transportation Services	4,148,770	3,966,600	182,170	5%
Environmental Services				
Wastewater	<u>-</u>		-	0%
Storm Sewer	119,710	117,810	1,900	2%
Water Total Environmental Services	119,710	- 117,810	1,900	0% <b>2%</b>
Total Environmental Services	110,710	111,010	1,000	270
Heath Services				
Cemeteries	129,500	145,900	(16,400)	-11%
Total Heath Services	129,500	145,900	(16,400)	-11%
Decreeding & Cultural Commisses				
Recreation & Cultural Services Parks	724,500	597,980	126,520	21%
Recreation Programs	645,840	558,990	86,850	16%
Recreational Facilities	702,000	621,000	81,000	13%
Libraries	976,410	855,160	121,250	14%
Total Recreation & Cultural Services	3,048,750	2,633,130	415,620	16%
Planning & Development				
Planning & Heritage	346,670	345,000	1,670	0%
Drainage Total Planning & Development	29,950 <b>376,620</b>	39,020 <b>384,020</b>	(9,070)	<b>-</b> 23%
Total Flamming & Development	370,020	304,020	(7,400)	<b>-2</b> %
=		-	-	0%
				2,0
_	2025	2024	Variance (\$)	Variance (%)
Assessment Growth (%)	1.01%	0.36%		
Assessment Growth (\$)	\$97,772	\$32,800		
DASELEVV	¢10 540 540	¢0.700.440	<b>\$022.420</b>	0 500/
BASE LEVY LESS: VALUE OF 2025 ASSESSMENT GROWTH	\$10,542,540 (\$97,772)	\$9,709,110	\$833,430 (\$97,772)	8.58%
TOTAL BASE LEVY, AFTER GROWTH	\$10,444,768	\$9,709,110	\$735,658	7.58%
TO THE BROKE LEVI, ALTER SHOWITI	Ψ 10,444,700	ψυ, 100, 110	Ψ1 00,000	7.5070
HOSPITAL LEVY	\$206,900	\$226,500	(\$19,600)	-8.65%
TOTAL LEVY, AFTER GROWTH	\$10,651,668	\$9,935,610	\$716,058	7.21%
	•	•	•	

Function 00 - General

Department General

	2024	2025		
	Budget	Budget	Change	% Change
Revenues				
00000 - GF				
Funding from Reserves	150,000	150,000	0	0.00%
Government Transfers	1,046,200	1,232,900	186,700	17.85%
Other Revenue	1,084,800	1,194,800	110,000	10.14%
Tax Levy	9,709,110	10,542,540	833,430	8.58%
Tax Other	1,005,000	990,400	(14,600)	-1.45%
User Charges	142,900	405,700	262,800	183.90%
Total 00000 - GF	13,138,010	14,516,340	1,378,330	10.49%
Total Revenues	13,138,010	14,516,340	1,378,330	10.49%
Expenses				
00000 - GF				
Contracted Services	0	0	0	0.00%
Contribution to Reserves	519,500	650,000	130,500	25.12%
Debenture Interest	525,610	621,720	96,110	18.29%
Debenture Principal	633,400	731,350	97,950	15.46%
Total 00000 - GF	1,678,510	2,003,070	324,560	19.34%
Total Expenses	1,678,510	2,003,070	324,560	19.34%
Net Total	11,459,500	12,513,270	1,053,770	9.20%

Function 00 - General

Department Equipment

	2024	2025		
	Budget	Budget	Change	% Change
Revenues				
00001 - GF-EQU				
Internal Functional Adjustments - Transfers	791,130	915,690	124,560	15.74%
Total 00001 - GF-EQU	791,130	915,690	124,560	15.74%
Total Revenues	791,130	915,690	124,560	15.74%
Expenses				
00001 - GF-EQU				
Contracted Services	116,010	119,630	3,620	3.12%
Contribution to Reserves	460,000	575,000	115,000	25.00%
Repairs and Maintenance	113,030	115,290	2,260	2.00%
Wages and Benefits	102,090	105,770	3,680	3.60%
Total 00001 - GF-EQU	791,130	915,690	124,560	15.74%
Total Expenses	791,130	915,690	124,560	15.74%
Net Total	0	0	0	0.00%

Function 02 - General Government

Department Governance

	2024	2025		
	Budget	Budget	Change	% Change
Expenses				
02401 - GOV-MAY				
Administrative Expenses	11,190	11,410	220	1.97%
Insurance	0	0	0	0.00%
Supplies and Equipment	0	0	0	0.00%
Wages and Benefits	53,100	54,630	1,530	2.88%
Total 02401 - GOV-MAY	64,290	66,040	1,750	2.72%
02402 - GOV-COU				
Administrative Expenses	28,740	29,320	580	2.02%
Insurance	7,200	6,400	(800)	-11.11%
Supplies and Equipment	2,650	2,690	40	1.51%
Wages and Benefits	253,730	266,300	12,570	4.95%
Total 02402 - GOV-COU	292,320	304,710	12,390	4.24%
02403 - GOV-ELE				
Administrative Expenses	0	0	0	0.00%
Contracted Services	0	0	0	0.00%
Contribution to Reserves	36,000	36,000	0	0.00%
Supplies and Equipment	0	0	0	0.00%
Wages and Benefits	0	0	0	0.00%
Total 02403 - GOV-ELE	36,000	36,000	0	0.00%
Total Expenses	392,610	406,750	14,140	3.60%
Revenues				
02403 - GOV-ELE				
Funding from Reserves	0	0	0	0.00%
Total 02403 - GOV-ELE	0	0	0	0.00%
Total Revenues	0	0	0	0.00%
Net Total	(392,610)	(406,750)	(14,140)	3.60%

Function 02 - General Government

**Department Corporate Services** 

	2024	2025		
D.	Budget	Budget	Change	% Change
Revenues				
02400 - GOV	0	0	0	0.00%
Funding from Reserves	0	0	0	0.00%
Total 02400 - GOV	U	U	U	0.00%
02502 - CRPMGT-CLK	105 100	105 700	(70, 400)	42 00%
Funding from Reserves	185,100	105,700	(79,400)	-42.90%
Government Transfers	0	0	0	0.00%
Other Revenue	2,000	4,000	2,000	100.00%
Transfer of Program Support	616,600	617,900	1,300	0.21%
User Charges	9,220	10,220	1,000	10.85%
Total 02502 - CRPMGT-CLK	812,920	737,820	(75,100)	-9.24%
Total Revenues	812,920	737,820	(75,100)	-9.24%
Expenses				
02400 - GOV				
Special Projects	0	0	0	0.00%
Total 02400 - GOV	0	0	0	0.00%
02502 - CRPMGT-CLK				
Administrative Expenses	95,370	97,370	2,000	2.10%
Allocation of Program Support	0	0	0	0.00%
Contracted Services	367,320	463,090	95,770	26.07%
Debenture Principal	0	0	0	0.00%
External Transfers	32,800	33,110	310	0.95%
Insurance	80,070	78,850	(1,220)	-1.52%
Rents and Financial Expenses	16,420	16,750	330	2.01%
Repairs and Maintenance	17,450	17,800	350	2.01%
Special Projects	68,200	0	(68,200)	-100.00%
Subscriptions and Periodicals	2,150	2,190	40	1.86%
Supplies and Equipment	56,320	57,040	720	1.28%
Tax Write Off	77,500	79,050	1,550	2.00%
Utilities	63,600	59,540	(4,060)	-6.38%
Wages and Benefits	2,001,790	2,272,100	270,310	13.50%
Total 02502 - CRPMGT-CLK	2,878,990	3,176,890	297,900	10.35%
Total Expenses	2,878,990	3,176,890	297,900	10.35%
Net Total	(2,066,070)	(2,439,070)	(373,000)	18.05%
1100 10001	(=,:::,0::0)	(=, :::, :: 0)	(2.2,000)	

Function 04 - Protection Services

Department Fire

	2024 Budget	2025 Budget	Change	% Change
Revenues	budget	Duaget	Change	70 Change
04101 - FIR-ST1				
Funding from Reserves	16,800	14,400	(2,400)	-14.29%
Other Revenue	1,000	1,000	0	0.00%
User Charges	11,500	11,500	0	0.00%
Total 04101 - FIR-ST1	29,300	26,900	(2,400)	-8.19%
04102 - FIR-ST2				
User Charges	0	76,330	76,330	100.00%
Total 04102 - FIR-ST2	0	76,330	76,330	100.00%
04109 - FIR-EMM				
Funding from Reserves	0	3,540	3,540	100.00%
Government Transfers	0	16,460	16,460	100.00%
Total 04109 - FIR-EMM	0	20,000	20,000	100.00%
Total Revenues	29,300	123,230	93,930	320.58%
Expenses				
04101 - FIR-ST1				
Administrative Expenses	29,020	29,630	610	2.10%
Contracted Services	151,130	161,680	10,550	6.98%
Contribution to Reserves	360,000	414,000	54,000	15.00%
Insurance	39,200	43,200	4,000	10.20%
Rents and Financial Expenses	2,440	2,440	0	0.00%
Repairs and Maintenance	30,160	30,750	590	1.96%
Supplies and Equipment	40,870	44,390	3,520	8.61%
Utilities	48,430	41,300	(7,130)	-14.72%
Wages and Benefits	732,310	818,130	85,820	11.72%
Total 04101 - FIR-ST1	1,433,560	1,585,520	151,960	10.60%
04102 - FIR-ST2				
Administrative Expenses	0	0	0	0.00%
Contracted Services	8,580	15,520	6,940	80.89%
Contribution to Reserves	0	0	0	0.00%
Debenture Interest	79,200	75,000	(4,200)	-5.30%
Debenture Principal	79,630	79,700	70	0.09%
Insurance	16,800	18,500	1,700	10.12%
Repairs and Maintenance	13,440	13,710	270	2.01%
Supplies and Equipment	5,000	5,100	100	2.00%
Utilities	16,280	16,040	(240)	-1.47%
Wages and Benefits	0	0	0	0.00%
Total 04102 - FIR-ST2	218,930	223,570	4,640	2.12%
04109 - FIR-EMM	ŕ	·	•	
Contracted Services	4,480	30,000	25,520	569.64%
Supplies and Equipment	530	20,540	20,010	3,775.47%
Total 04109 - FIR-EMM	5,010	50,540	45,530	908.78%
Total Expenses	1,657,500	1,859,630	202,130	12.19%
Net Total	(1,628,200)	(1,736,400)	(108,200)	6.65%
1100 10001	(1,020,200)	(=,)	(===,===,	0.05/0

Function 04 - Protection Services

Department Building Permit & Inspection Services

	2024	2025		
	Budget	Budget	Change	% Change
Revenues				_
04401 - PRCTINSP-BYLW				
User Charges	3,790	3,790	0	0.00%
Total 04401 - PRCTINSP-BYLW	3,790	3,790	0	0.00%
04403 - PRCTINSP-BYPK				
Other Revenue	7,500	7,500	0	0.00%
Total 04403 - PRCTINSP-BYPK	7,500	7,500	0	0.00%
04451 - BPINSP-BLD				
Funding from Reserves	302,620	335,970	33,350	11.02%
User Charges	377,720	377,720	0	0.00%
Total 04451 - BPINSP-BLD	680,340	713,690	33,350	4.90%
Total Revenues	691,630	724,980	33,350	4.82%
Expenses				
04401 - PRCTINSP-BYLW				
Administrative Expenses	5,900	5,700	(200)	-3.39%
Contracted Services	22,540	1,450	(21,090)	-93.57%
Repairs and Maintenance	1,390	1,420	30	2.16%
Supplies and Equipment	2,430	3,540	1,110	45.68%
Utilities	550	560	10	1.82%
Wages and Benefits	81,260	84,270	3,010	3.70%
Total 04401 - PRCTINSP-BYLW	114,070	96,940	(17,130)	-15.02%
04403 - PRCTINSP-BYPK				
Contracted Services	4,350	4,440	90	2.07%
Supplies and Equipment	2,360	1,400	(960)	-40.68%
Total 04403 - PRCTINSP-BYPK	6,710	5,840	(870)	-12.97%
04451 - BPINSP-BLD				
Administrative Expenses	13,080	17,260	4,180	31.96%
Allocation of Program Support	208,300	222,300	14,000	6.72%
Contracted Services	67,570	63,760	(3,810)	-5.64%
Contribution to Reserves	11,000	11,000	0	0.00%
Repairs and Maintenance	1,390	1,420	30	2.16%
Subscriptions and Periodicals	200	200	0	0.00%
Supplies and Equipment	6,880	6,660	(220)	-3.20%
Utilities	2,000	1,920	(80)	-4.00%
Wages and Benefits	369,920	389,170	19,250	5.20%
Total 04451 - BPINSP-BLD	680,340	713,690	33,350	4.90%
Total Expenses	801,120	816,470	15,350	1.92%
Net Total	(109,490)	(91,490)	18,000	-16.44%

Function 04 - Protection Services

Department POA

	2024	2025		
	Budget	Budget	Change	% Change
Revenues				
04600 - POA				
User Charges	6,430	6,430	0	0.00%
Total 04600 - POA	6,430	6,430	0	0.00%
Total Revenues	6,430	6,430	0	0.00%
Expenses				
04600 - POA				
Contracted Services	100	100	0	0.00%
Total 04600 - POA	100	100	0	0.00%
Total Expenses	100	100	0	0.00%
Net Total	6,330	6,330	0	0.00%

Function 04 - Protection Services

Department Animal Control

	2024	2025		
	Budget	Budget	Change	% Change
Revenues				
04402 - PRCTINSP-ANML				
Government Transfers	3,000	3,000	0	0.00%
Total 04402 - PRCTINSP-ANML	3,000	3,000	0	0.00%
Total Revenues	3,000	3,000	0	0.00%
Expenses				
04402 - PRCTINSP-ANML				
Administrative Expenses	0	50	50	100.00%
Contracted Services	22,000	22,440	440	2.00%
External Transfers	3,000	3,050	50	1.67%
Total 04402 - PRCTINSP-ANML	25,000	25,540	540	2.16%
Total Expenses	25,000	25,540	540	2.16%
Net Total	(22,000)	(22,540)	(540)	2.45%

Function 06 - Transportation Services

Department Roads Paved and Unpaved

	2024	2025		
	Budget	Budget	Change	% Change
Revenues				
06110 - RDS-PAV				
Funding from Reserves	56,000	36,000	(20,000)	-35.71%
Other Revenue	0	0	0	0.00%
Transfer of Program Support	354,500	383,600	29,100	8.21%
User Charges	90,500	90,500	0	0.00%
Total 06110 - RDS-PAV	501,000	510,100	9,100	1.82%
Total Revenues	501,000	510,100	9,100	1.82%
Expenses				
06110 - RDS-PAV				
Administrative Expenses	23,080	23,530	450	1.95%
Allocation of Program Support	0	0	0	0.00%
Contracted Services	312,370	319,070	6,700	2.14%
Contribution to Reserves	0	0	0	0.00%
Debenture Interest	8,100	7,420	(680)	-8.40%
Debenture Principal	24,000	24,000	0	0.00%
Insurance	104,800	105,800	1,000	0.95%
Internal Functional Adjustments	412,170	477,070	64,900	15.75%
Rents and Financial Expenses	2,450	2,500	50	2.04%
Repairs and Maintenance	101,660	103,680	2,020	1.99%
Special Projects	0	0	0	0.00%
Supplies and Equipment	102,720	92,230	(10,490)	-10.21%
Utilities	43,880	36,800	(7,080)	-16.13%
Wages and Benefits	1,231,910	1,291,440	59,530	4.83%
Total 06110 - RDS-PAV	2,367,140	2,483,540	116,400	4.92%
06120 - RDS-UNP				
Allocation of Program Support	23,100	26,800	3,700	16.02%
Contracted Services	152,840	155,900	3,060	2.00%
Contribution to Reserves	70,000	58,200	(11,800)	-16.86%
Debenture Interest	66,000	66,030	30	0.05%
Debenture Principal	90,000	91,080	1,080	1.20%
Repairs and Maintenance	172,210	175,650	3,440	2.00%
Wages and Benefits	171,320	177,790	6,470	3.78%
Total 06120 - RDS-UNP	745,470	751,450	5,980	0.80%
Total Expenses	3,112,610	3,234,990	122,380	3.93%
Net Total	(2,611,610)	(2,724,890)	(113,280)	4.34%

Function 06 - Transportation Services

Department Traffic Operations & Roadside Maintenance, Transportation Services-General

	2024	2025		
	Budget	Budget	Change	% Change
Revenues				
06140 - RDS-TRAF				
Funding from Reserves	0	0	0	0.00%
User Charges	0	0	0	0.00%
Total 06140 - RDS-TRAF	0	0	0	0.00%
06141 - USWLK				
Tax Levy-Urban Service Area	113,180	145,940	32,760	28.95%
Total 06141 - USWLK	113,180	145,940	32,760	28.95%
Total Revenues	113,180	145,940	32,760	28.95%
Expenses				
06140 - RDS-TRAF				
Contracted Services	134,100	93,770	(40,330)	-30.07%
Repairs and Maintenance	57,300	58,440	1,140	1.99%
Special Projects	0	0	0	0.00%
Wages and Benefits	47,590	49,520	1,930	4.06%
Total 06140 - RDS-TRAF	238,990	201,730	(37,260)	-15.59%
06141 - USWLK				
Allocation of Program Support	29,300	28,700	(600)	-2.05%
Contracted Services	16,280	55,000	38,720	237.84%
Contribution to Reserves	10,700	5,000	(5,700)	-53.27%
Internal Functional Adjustments	22,910	26,520	3,610	15.76%
Repairs and Maintenance	960	980	20	2.08%
Tax Write Off	0	0	0	0.00%
Wages and Benefits	9,420	9,960	540	5.73%
Total 06141 - USWLK	89,570	126,160	36,590	40.85%
06142 - RSWLK				
Allocation of Program Support	2,200	2,500	300	13.64%
Contracted Services	9,990	14,980	4,990	49.95%
Total 06142 - RSWLK	12,190	17,480	5,290	43.40%
Total Expenses	340,750	345,370	4,620	1.36%
Net Total	(227,570)	(199,430)	28,140	-12.37%

Function 06 - Transportation Services

Department Winter Control

	2024	2025		
	Budget	Budget	Change	% Change
Expenses				
06210 - WC-RDS				
Contribution to Reserves	5,210	5,200	(10)	-0.19%
Internal Functional Adjustments	221,180	256,000	34,820	15.74%
Repairs and Maintenance	200,360	204,370	4,010	2.00%
Supplies and Equipment	53,500	58,200	4,700	8.79%
Wages and Benefits	214,710	222,350	7,640	3.56%
Total 06210 - WC-RDS	694,960	746,120	51,160	7.36%
06221 - WC-USWLK				
Repairs and Maintenance	4,490	0	(4,490)	-100.00%
Wages and Benefits	19,120	19,780	660	3.45%
Total 06221 - WC-USWLK	23,610	19,780	(3,830)	-16.22%
06222 - WC-RSDWK				
Contracted Services	3,570	0	(3,570)	-100.00%
Total 06222 - WC-RSDWK	3,570	0	(3,570)	-100.00%
06223 - WC-PARK				
Contracted Services	8,470	8,640	170	2.01%
Total 06223 - WC-PARK	8,470	8,640	170	2.01%
Total Expenses	730,610	774,540	43,930	6.01%
Net Total	(730,610)	(774,540)	(43,930)	6.01%

Function 06 - Transportation Services

Department Crossing Guards

	2024	2025		
	Budget	Budget	Change	% Change
Expenses				
06143 - RDS-CXG				
Contracted Services	2,080	2,120	40	1.92%
Supplies and Equipment	1,200	1,230	30	2.50%
Wages and Benefits	113,890	117,150	3,260	2.86%
Total 06143 - RDS-CXG	117,170	120,500	3,330	2.84%
Total Expenses	117,170	120,500	3,330	2.84%
Net Total	(117,170)	(120,500)	(3,330)	2.84%

Function 06 - Transportation Services

Department Streetlights

	2024	2025		
	Budget	Budget	Change	% Change
Revenues				
06501 - RDS-USTL				
Tax Levy-Urban Service Area	73,140	53,500	(19,640)	-26.85%
Total 06501 - RDS-USTL	73,140	53,500	(19,640)	-26.85%
Total Revenues	73,140	53,500	(19,640)	-26.85%
Expenses				
06501 - RDS-USTL				
Allocation of Program Support	18,000	16,100	(1,900)	-10.56%
Contracted Services	9,600	9,800	200	2.08%
Contribution to Reserves	21,860	5,000	(16,860)	-77.13%
Utilities	23,680	22,600	(1,080)	-4.56%
Total 06501 - RDS-USTL	73,140	53,500	(19,640)	-26.85%
06502 - RDS-RSTL				
Allocation of Program Support	6,700	7,800	1,100	16.42%
Contracted Services	9,720	9,910	190	1.95%
Contribution to Reserves	0	0	0	0.00%
Utilities	12,300	10,700	(1,600)	-13.01%
Total 06502 - RDS-RSTL	28,720	28,410	(310)	-1.08%
Total Expenses	101,860	81,910	(19,950)	-19.59%
Net Total	(28,720)	(28,410)	310	-1.08%

Function 06 - Transportation Services

Department Bridges & Culverts

	2024	2025		
	Budget	Budget	Change	% Change
Expenses				
06130 - BRG				
Contracted Services	53,020	54,020	1,000	1.89%
Contribution to Reserves	165,000	215,000	50,000	30.30%
Debenture Interest	3,900	2,980	(920)	-23.59%
Debenture Principal	29,000	29,000	0	0.00%
Total 06130 - BRG	250,920	301,000	50,080	19.96%
Total Expenses	250,920	301,000	50,080	19.96%
Net Total	(250,920)	(301,000)	(50,080)	19.96%

Function 08 - Environmental Services

Department Wastewater

	2024	2025		
	Budget	Budget	Change	% Change
Revenues				
08110 - WW-COLL				
Funding from Reserves	0	0	0	0.00%
Government Transfers	0	0	0	0.00%
User Charges	2,433,240	2,631,040	197,800	8.13%
Total 08110 - WW-COLL	2,433,240	2,631,040	197,800	8.13%
Total Revenues	2,433,240	2,631,040	197,800	8.13%
Expenses				
08110 - WW-COLL				
Allocation of Program Support	304,700	250,200	(54,500)	-17.89%
Contracted Services	65,880	67,280	1,400	2.13%
Contribution to Reserves	166,580	90,270	(76,310)	-45.81%
Insurance	42,300	39,700	(2,600)	-6.15%
Internal Functional Adjustments	10,550	12,210	1,660	15.73%
Repairs and Maintenance	10,430	10,640	210	2.01%
Special Projects	0	0	0	0.00%
Supplies and Equipment	6,940	7,150	210	3.03%
Wages and Benefits	199,060	146,590	(52,470)	-26.36%
Total 08110 - WW-COLL	806,440	624,040	(182,400)	-22.62%
08120 - WW-TREAT				
Contracted Services	1,626,800	2,007,000	380,200	23.37%
Total 08120 - WW-TREAT	1,626,800	2,007,000	380,200	23.37%
Total Expenses	2,433,240	2,631,040	197,800	8.13%
Net Total	0	0	0	0.00%

Function 08 - Environmental Services

Department Storm Sewer

	2024	2025		
	Budget	Budget	Change	% Change
Revenues				
08210 - USTRM				
Funding from Reserves	0	0	0	0.00%
User Charges	0	0	0	0.00%
Total 08210 - USTRM	0	0	0	0.00%
Total Revenues	0	0	0	0.00%
Expenses				
08210 - USTRM				
Contracted Services	0	32,000	32,000	100.00%
Contribution to Reserves	41,620	0	(41,620)	-100.00%
Repairs and Maintenance	8,570	18,740	10,170	118.67%
Special Projects	0	0	0	0.00%
Total 08210 - USTRM	50,190	50,740	550	1.10%
08220 - RSTRM				
Contracted Services	43,550	44,420	870	2.00%
Contribution to Reserves	0	0	0	0.00%
Repairs and Maintenance	24,070	24,550	480	1.99%
Total 08220 - RSTRM	67,620	68,970	1,350	2.00%
Total Expenses	117,810	119,710	1,900	1.61%
Net Total	(117,810)	(119,710)	(1,900)	1.61%

Function 08 - Environmental Services

Department Water

	2024	2025		
	Budget	Budget	Change	% Change
Revenues				
08321 - WAT-UTLY				
Funding from Reserves	0	0	0	0.00%
Other Revenue	14,240	18,600	4,360	30.62%
User Charges	1,585,220	1,726,780	141,560	8.93%
Total 08321 - WAT-UTLY	1,599,460	1,745,380	145,920	9.12%
08322 - WAT-BLK				
User Charges	532,200	609,100	76,900	14.45%
Total 08322 - WAT-BLK	532,200	609,100	76,900	14.45%
Total Revenues	2,131,660	2,354,480	222,820	10.45%
Expenses				
08321 - WAT-UTLY				
Administrative Expenses	11,180	11,400	220	1.97%
Allocation of Program Support	368,800	447,100	78,300	21.23%
Contracted Services	41,750	42,870	1,120	2.68%
Contribution to Reserves	382,880	296,310	(86,570)	-22.61%
Insurance	36,300	35,600	(700)	-1.93%
Internal Functional Adjustments	25,930	30,010	4,080	15.73%
Repairs and Maintenance	708,380	779,710	71,330	10.07%
Special Projects	0	0	0	0.00%
Supplies and Equipment	13,940	14,280	340	2.44%
Utilities	4,060	6,800	2,740	67.49%
Wages and Benefits	295,210	416,830	121,620	41.20%
Total 08321 - WAT-UTLY	1,888,430	2,080,910	192,480	10.19%
08322 - WAT-BLK				
Contracted Services	3,950	4,030	80	2.03%
Internal Functional Adjustments	1,930	2,230	300	15.54%
Repairs and Maintenance	234,130	263,430	29,300	12.51%
Utilities	3,220	3,880	660	20.50%
Total 08322 - WAT-BLK	243,230	273,570	30,340	12.47%
Total Expenses	2,131,660	2,354,480	222,820	10.45%
Net Total	0	0	0	0.00%

Function 10 - Health Services

**Department Cemeteries** 

	2024	2025		
	Budget	Budget	Change	% Change
Revenues				_
10400 - CEM				
Funding from Reserves	0	0	0	0.00%
User Charges	5,220	5,220	0	0.00%
Total 10400 - CEM	5,220	5,220	0	0.00%
Total Revenues	5,220	5,220	0	0.00%
Expenses				
10400 - CEM				
Administrative Expenses	2,120	2,160	40	1.89%
Contracted Services	62,880	37,240	(25,640)	-40.78%
Contribution to Reserves	15,000	20,000	5,000	33.33%
External Transfers	15,600	15,910	310	1.99%
Repairs and Maintenance	5,000	5,100	100	2.00%
Special Projects	0	0	0	0.00%
Supplies and Equipment	1,060	1,080	20	1.89%
Wages and Benefits	49,460	53,230	3,770	7.62%
Total 10400 - CEM	151,120	134,720	(16,400)	-10.85%
Total Expenses	151,120	134,720	(16,400)	-10.85%
Net Total	(145,900)	(129,500)	16,400	-11.24%

Function 16 - Recreation and Cultural Services

Department Parks

	2024	2025		
	Budget	Budget	Change	% Change
Revenues				
16100 - PRK				
Funding from Reserves	4,200	3,600	(600)	-14.29%
Other Revenue	3,250	4,000	750	23.08%
User Charges	3,300	3,900	600	18.18%
Total 16100 - PRK	10,750	11,500	750	6.98%
16101 - PRK-LPX				
Funding from Reserves	0	0	0	0.00%
User Charges	29,800	33,000	3,200	10.74%
Total 16101 - PRK-LPX	29,800	33,000	3,200	10.74%
Total Revenues	40,550	44,500	3,950	9.74%
Expenses				
16100 - PRK				
Administrative Expenses	13,790	14,060	270	1.96%
Contracted Services	66,170	89,030	22,860	34.55%
Insurance	16,900	17,200	300	1.78%
Internal Functional Adjustments	61,070	70,690	9,620	15.75%
Repairs and Maintenance	45,000	45,900	900	2.00%
Special Projects	0	0	0	0.00%
Supplies and Equipment	24,640	25,620	980	3.98%
Utilities	3,300	3,400	100	3.03%
Wages and Benefits	213,820	293,880	80,060	37.44%
Total 16100 - PRK	444,690	559,780	115,090	25.88%
16101 - PRK-LPX				
Contracted Services	9,840	10,060	220	2.24%
Repairs and Maintenance	22,800	23,250	450	1.97%
Utilities	9,400	8,400	(1,000)	-10.64%
Wages and Benefits	151,800	167,510	15,710	10.35%
Total 16101 - PRK-LPX	193,840	209,220	15,380	7.93%
Total Expenses	638,530	769,000	130,470	20.43%
Net Total	(597,980)	(724,500)	(126,520)	21.16%

Function 16 - Recreation and Cultural Services

Department Recreation Programs

	2024	2025		0/ <b>6</b> l
Revenues	Budget	Budget	Change	% Change
16200 - RECPG				
Funding from Reserves	12,600	10,800	(1,800)	-14.29%
Other Revenue	10,500	4,500	(6,000)	-57.14%
Total 16200 - RECPG	23,100	15,300	(7,800)	-33.77%
16201 - RECPG-YTH	,	,	. , ,	
Government Transfers	0	0	0	0.00%
Other Revenue	0	2,000	2,000	100.00%
User Charges	65,500	85,700	20,200	30.84%
Total 16201 - RECPG-YTH	65,500	87,700	22,200	33.89%
16202 - RECPG-ADL	,	,	,	
Government Transfers	0	0	0	0.00%
User Charges	25,500	28,000	2,500	9.80%
Total 16202 - RECPG-ADL	25,500	28,000	2,500	9.80%
16203 - RECPG-CAN	ŕ	ŕ	·	
Government Transfers	9,810	0	(9,810)	-100.00%
Other Revenue	1,500	1,500	0	0.00%
Total 16203 - RECPG-CAN	11,310	1,500	(9,810)	-86.74%
16204 - RECPG-HAR	ŕ	ŕ		
User Charges	8,660	8,660	0	0.00%
Total 16204 - RECPG-HAR	8,660	8,660	0	0.00%
16205 - RECPG-PAR				
Other Revenue	0	5,000	5,000	100.00%
Total 16205 - RECPG-PAR	0	5,000	5,000	100.00%
16206 - RECPG-MAR				
User Charges	0	3,050	3,050	100.00%
Total 16206 - RECPG-MAR	0	3,050	3,050	100.00%
Total Revenues	134,070	149,210	15,140	11.29%
Expenses				
16200 - RECPG				
Administrative Expenses	9,280	9,220	(60)	-0.65%
Contracted Services	53,810	37,140	(16,670)	-30.98%
Insurance	8,500	8,900	400	4.71%
Rents and Financial Expenses	18,980	19,360	380	2.00%
Supplies and Equipment	12,800	7,650	(5,150)	-40.23%
Utilities	3,400	3,400	0	0.00%
Wages and Benefits	322,190	420,330	98,140	30.46%
Total 16200 - RECPG	428,960	506,000	77,040	17.96%
16201 - RECPG-YTH				
Administrative Expenses	1,300	1,220	(80)	-6.15%
Contracted Services	21,250	20,660	(590)	-2.78%
Rents and Financial Expenses	0	0	0	0.00%
Supplies and Equipment	9,200	9,650	450	4.89%
Wages and Benefits	107,960	123,230	15,270	14.14%
Total 16201 - RECPG-YTH	139,710	154,760	15,050	10.77%
16202 - RECPG-ADL	•	•	•	

Function 16 - Recreation and Cultural Services

et Total	(543,690)	(645,840)	(102,150)	18.79%
otal Expenses	677,760	795,050	117,290	17.31%
Total 16206 - RECPG-MAR	0	8,400	8,400	100.00%
Supplies and Equipment	0	1,000	1,000	100.00%
Contracted Services	0	5,200	5,200	100.00%
Administrative Expenses	0	2,200	2,200	100.00%
16206 - RECPG-MAR				
Total 16205 - RECPG-PAR	0	18,150	18,150	100.00%
Supplies and Equipment	0	1,750	1,750	100.00%
Contracted Services	0	15,200	15,200	100.00%
Administrative Expenses	0	1,200	1,200	100.00%
16205 - RECPG-PAR				
Total 16204 - RECPG-HAR	30,710	28,760	(1,950)	-6.35%
Wages and Benefits	1,440	1,470	30	2.08%
Supplies and Equipment	6,100	5,850	(250)	-4.10%
Rents and Financial Expenses	820	840	20	2.44%
Contracted Services	21,150	19,900	(1,250)	-5.91%
Administrative Expenses	1,200	700	(500)	-41.67%
16204 - RECPG-HAR	,320	,	ζ=, · · · · ·	2 - 22/0
Total 16203 - RECPG-CAN	45,310	43,850	(1,460)	-3.22%
Wages and Benefits	2,870	2,900	30	1.05%
Supplies and Equipment	2,000	1,250	(750)	-37.50%
Administrative Expenses Contracted Services	38,940	38,700	(240)	-0.62%
16203 - RECPG-CAN	1,500	1,000	(500)	-33.33%
Total 16202 - RECPG-ADL	33,070	33,130	2,000	0.23%
Wages and Benefits	6,070 33,070	8,730 35,130	2,660	43.82%
Supplies and Equipment	2,600	2,600	0	0.00%
Rents and Financial Expenses	0	0	0	0.00%
Contracted Services	22,500	22,500	0	0.00%
	22 522	22 -22	•	

Function 16 - Recreation and Cultural Services

	2024	2025		
Department Recreation Facilities	Budget	Budget	Change	% Change
•				
Revenues				
16340 - RECFAC				
Funding from Reserves	4,200	3,600	(600)	-14.29%
User Charges	41,500	50,000	8,500	20.48%
Total 16340 - RECFAC	45,700	53,600	7,900	17.29%
16341 - RECFAC-ARN				
Funding from Reserves	0	0	0	0.00%
Government Transfers	0	0	0	0.00%
User Charges	316,410	339,000	22,590	7.14%
Total 16341 - RECFAC-ARN	316,410	339,000	22,590	7.14%
Total Revenues	362,110	392,600	30,490	8.42%
Expenses				
16340 - RECFAC				
Administrative Expenses	6,600	6,730	130	1.97%
Contracted Services	64,790	73,740	8,950	13.81%
Contribution to Reserves	680	2,500	1,820	267.65%
External Transfers	5,430	5,540	110	2.03%
Insurance	15,100	17,400	2,300	15.23%
Repairs and Maintenance	5,000	5,100	100	2.00%
Supplies and Equipment	2,060	2,100	40	1.94%
Utilities	81,720	85,960	4,240	5.19%
Wages and Benefits	108,280	164,070	55,790	51.52%
Total 16340 - RECFAC	289,660	363,140	73,480	25.37%
16341 - RECFAC-ARN				
Administrative Expenses	5,070	5,170	100	1.97%
Contracted Services	39,270	40,080	810	2.06%
Contribution to Reserves	14,900	16,100	1,200	8.05%
Insurance	30,300	35,200	4,900	16.17%
Internal Functional Adjustments	35,390	40,960	5,570	15.74%
Repairs and Maintenance	37,150	40,590	3,440	9.26%
Supplies and Equipment	8,230	8,390	160	1.94%
Utilities	150,000	151,610	1,610	1.07%
Wages and Benefits	353,780	373,610	19,830	5.61%
Total 16341 - RECFAC-ARN	674,090	711,710	37,620	5.58%
16343 - RECFAC-ABG				
Contracted Services	5,000	5,110	110	2.20%
Repairs and Maintenance	2,750	2,810	60	2.18%
Total 16343 - RECFAC-ABG	7,750	7,920	170	2.19%
16344 - RECFAC-SIL				
Contracted Services	3,010	3,060	50	1.66%
Repairs and Maintenance	2,800	2,850	50	1.79%
Total 16344 - RECFAC-SIL	5,810	5,910	100	1.72%
16345 - RECFAC-WLL				
Contracted Services	3,000	3,060	60	2.00%
Repairs and Maintenance	2,800	2,860	60	2.14%
Repairs and Maintenance			122	
Total 16345 - RECFAC-WLL	5,800	5,920	120	2.07%
•	5,800 983,110	1,094,600	111,490	2.07%

Page 58 of 186

Function 16 - Recreation and Cultural Services

Department Libraries

	2024	2025	Channe	0/ Change
Revenues	Budget	Budget	Change	% Change
16401 - LIB-ADM				
Funding from Reserves	20,500	0	(20,500)	-100.00%
Government Transfers	22,900	22,900	0	0.00%
Other Revenue	2,500	2,500	0	0.00%
Total 16401 - LIB-ADM	45,900	25,400	(20,500)	-44.66%
16402 - LIB-SMT				
User Charges	4,180	4,180	0	0.00%
Total 16402 - LIB-SMT	4,180	4,180	0	0.00%
16403 - LIB-CAI				
User Charges	1,020	1,020	0	0.00%
Total 16403 - LIB-CAI	1,020	1,020	0	0.00%
16404 - LIB-WLL				
User Charges	1,020	1,020	0	0.00%
Total 16404 - LIB-WLL	1,020	1,020	0	0.00%
Total Revenues	52,120	31,620	(20,500)	-39.33%
Expenses				
16401 - LIB-ADM				
Administrative Expenses	22,300	23,090	790	3.54%
Contracted Services	20,480	22,340	1,860	9.08%
Contribution to Reserves	15,000	25,000	10,000	66.67%
Rents and Financial Expenses	150	150	0	0.00%
Repairs and Maintenance	1,500	1,730	230	15.33%
Special Projects	10,000	0	(10,000)	-100.00%
Subscriptions and Periodicals	10,620	13,390	2,770	26.08%
Supplies and Equipment	33,360	36,630	3,270	9.80%
Utilities	3,740	4,060	320	8.56%
Wages and Benefits	613,940	699,380	85,440	13.92%
Total 16401 - LIB-ADM	731,090	825,770	94,680	12.95%
16402 - LIB-SMT				
Contracted Services	17,230	18,610	1,380	8.01%
Contribution to Reserves	2,900	0	(2,900)	-100.00%
Insurance	13,700	14,700	1,000	7.30%
Repairs and Maintenance	4,860	4,950	90	1.85%
Utilities	84,070	89,380	5,310	6.32%
Wages and Benefits	0	0	0	0.00%
Total 16402 - LIB-SMT	122,760	127,640	4,880	3.98%
16403 - LIB-CAI				
Contracted Services	6,470	8,470	2,000	30.91%
Contribution to Reserves	0	0	0	0.00%
Insurance	6,900	7,300	400	5.80%
Repairs and Maintenance	2,580	2,630	50	1.94%
Utilities	8,700	7,150	(1,550)	-17.82%
Wages and Benefits	0	0	0	0.00%
Total 16403 - LIB-CAI	24,650	25,550	900	3.65%

Function 16 - Recreation and Cultural Services

907,280	1,008,030	100,750	11.10%
20,700	23,070	230	1.01/0
28,780	29,070	290	1.01%
0	0	0	0.00%
11,740	11,910	170	1.45%
1,560	1,590	30	1.92%
0	0	0	0.00%
6,900	7,300	400	5.80%
2,350	0	(2,350)	-100.00%
6,230	8,270	2,040	32.74%
	2,350 6,900 0 1,560 11,740	2,350 0 6,900 7,300 0 0 1,560 1,590 11,740 11,910 0 0	2,350     0     (2,350)       6,900     7,300     400       0     0     0       1,560     1,590     30       11,740     11,910     170       0     0     0

Function 18 - Planning and Development

Department Planning & Heritage

	2024	2025		
	Budget	Budget	Change	% Change
Revenues	·			
18101 - PLZ - PLANNING				
Funding from Reserves	87,300	23,400	(63,900)	-73.20%
Government Transfers	0	0	0	0.00%
User Charges	457,850	502,530	44,680	9.76%
Total 18101 - PLZ - PLANNING	545,150	525,930	(19,220)	-3.53%
Total Revenues	545,150	525,930	(19,220)	-3.53%
Expenses				
18101 - PLZ - PLANNING				
Administrative Expenses	20,520	21,290	770	3.75%
Contracted Services	87,130	75,960	(11,170)	-12.82%
Contribution to Reserves	65,000	20,000	(45,000)	-69.23%
Special Projects	0	0	0	0.00%
Subscriptions and Periodicals	1,640	1,920	280	17.07%
Supplies and Equipment	1,260	1,290	30	2.38%
Utilities	840	1,720	880	104.76%
Wages and Benefits	709,970	746,160	36,190	5.10%
Total 18101 - PLZ - PLANNING	886,360	868,340	(18,020)	-2.03%
18102 - PLZ- HTG				
Administrative Expenses	3,790	4,260	470	12.40%
Total 18102 - PLZ- HTG	3,790	4,260	470	12.40%
Total Expenses	890,150	872,600	(17,550)	-1.97%
Net Total	(345,000)	(346,670)	(1,670)	0.48%

Function 18 - Planning and Development

Department Drainage

	2024	2025		
	Budget	Budget	Change	% Change
Revenues				
18401 - AGR-DRN				
Government Transfers	17,620	17,620	0	0.00%
Total 18401 - AGR-DRN	17,620	17,620	0	0.00%
Total Revenues	17,620	17,620	0	0.00%
Expenses				
18401 - AGR-DRN				
Administrative Expenses	330	340	10	3.03%
Allocation of Program Support	10,000	0	(10,000)	-100.00%
Contracted Services	46,310	47,230	920	1.99%
Total 18401 - AGR-DRN	56,640	47,570	(9,070)	-16.01%
Total Expenses	56,640	47,570	(9,070)	-16.01%
Net Total	(39,020)	(29,950)	9,070	-23.24%

#### Township of West Lincoln 2025 Draft Capital and Special Projects Summary

								Fun	ding Source			
Project	Department	Expe	enditure	Re	serves	ICIP Grant	OCIF Grant			nt User Charges	Develop	ment Charges
1217 - Council Chambers Tech Upgrades	Corporate Services	\$	30,000		30,000				1 -			
1267 - Growth Fiscal Impact Study	Corporate Services	\$	70,000	\$	38,500						\$	31,500
1271 - M365 Migration	Corporate Services	\$	100,000	\$	100,000							
1277 - Townhall Security Cameras	Corporate Services	\$	7,500		7.500			1				
1278 - Information Technology Masterplan	Corporate Services	\$	75.000		75,000							
564 - Information Technology Network Hardware and Computers	Corporate Services	\$	52,500		52,500			<u> </u>				
833 - Miscellaneous Corporate Management Equipment and Furniture	Corporate Services	\$	5,500		5.500							
1088 - Miscellaneous Fire Equipment	Fire	\$	10,000		10.000			+				
1120 - Station 2 SBCA Cylinder Compressor and Filling Station	Fire	\$	90.000		10,000			+	1		\$	90.000
1214 - Tablets for Fire Vehicles	Fire	\$	5,200		5,200			1	1		Ψ	30,000
56 - Fire Bunker Gear	Fire	\$	35,000		35,000			+				
689 - Replacement of Pumper Station # 1	Fire	Ψ			1,000,000			+	1		-	
169 - Pickup - To replace 2015 GMC Pickup Truck TR# 10018	Transportation Services-General	\$	70.000		70.000			-				
237 - Miscellaneous Road Equipment	Transportation Services-General	\$	7,000		7,000			-				
		\$						+	-			
484 - Tandem Axle Dump Truck and Plow Unit - To replace 2015 International TR# 20036	Transportation Services-General	-	400,000		400,000			+	<u> </u>			
485 - Replace 1 Tonne Dump Truck - To replace 2015 GMC TR# 25017	Transportation Services-General	\$	110,000		110,000			+	1		+	
642 - Tandem Dump Truck and Plow Unit - To replace 2016 International TR# 20037	Transportation Services-General	\$	400,000		400,000							
1185 - Silverdale Road Resurfacing; from Twenty Mile Rd to Regional Road 20	Roads Paved & Unpaved		1,500,000		950,000			\$550,000				
602 - Spring Creek Rd Extension - From Hornak Rd to SG Rd 5	Roads Paved & Unpaved	\$	300,000								\$	300,000
976 - St. Ann's Road Reconstruction - From: Twenty Mile Rd to RR 20	Roads Paved & Unpaved		3,148,750				\$ 524,897					
14 - TWL-ID-B46 St. Ann's Bridge, 0.2 km South of Twenty Mile Rd.	Bridges & Culverts	\$	650,000			\$ 541,645						
1036 - St. Ann's Road Reconstruction - Sidewalk Portion	Traffic Operations & Roadside Maintenance	\$	200,000			\$ 166,660						
713 - Signs - New & Replacement	Traffic Operations & Roadside Maintenance	\$	18,000		18,000							
1250 - Dufferin Street Sanitary Sewer Replacement	Wastewater	\$	60,000		60,000							
430 - Urban Boundary Expansion - WW-SL-004B - Wastewater Servicing (Stage 3A)	Wastewater	\$	200,000	\$	94,800						\$	105,200
500 - Inflow & Infiltration Reduction Program	Wastewater	\$	200,000	\$	38,000				\$ 100,	000	\$	62,000
733 - Miscellaneous Wastewater Equipment	Wastewater	\$	5,000	\$	5,000							
1032 - St. Ann's Road Reconstruction - Storm Sewer Portion	Storm Sewer	\$	700,000	\$	334,000		\$ 366,000					
1182 - Townline Storm Water Management Pond	Storm Sewer	\$	265,000	\$	265,000							
1252 - Dufferin Street Watermain Replacement	Water	\$	60,000	\$	60,000							
324 - Water Rate Study and Financial Plan	Water	\$	60,000	\$	60,000							
325 - Cube Van - To replace 2007 Chevrolet Van TR# 12004	Water	\$	80,000	\$	80,000							
420 - Water Meter Replacement Program	Water	\$	35,000	\$	35,000							
723 - Miscellaneous Water Equipment	Water	\$	5,000		5.000							
743 - Water Meters - New Installation	Water	\$	25,000		25,000							
1181 - New Wellandport Park & Shoreline Enhancements	Parks	\$	150,000					1		\$ 97,500	) \$	52.500
138 - Miscellaneous Parks Equipment	Parks	\$	8,500		8,500			<b>†</b>		01,000	+	
1159 - Miscellaneous Recreation Program Equipment	Recreation Programs	\$	5,000		5,000							
1004 - Non Network Replacement Computers - Library Branches	Libraries	\$	3,000		3,000							
1077 - Revitalization of Caistorville Branch	Libraries	\$	100,000		100,000							
1171 - Library Furniture Replacement	Libraries	\$	6,100		6,100							
1173 - Addition to Makerspace	Libraries	\$	10,000		0,100			+			\$	10,000
775 - Addition to Makerspace	Libraries	\$	15,600					+	1		\$	15,600
1776 - Addition to Addition Visital Collection - All Library Branch	Libraries	\$	18,200		600			+	1		\$	17,600
777 - Replacement Computers - Library Branches	Libraries	\$	12,000		12,000			+	1		Ψ	17,000
779 - Addition to Printed Collection - Caistorville Library Branch	Libraries	\$	9,700		300			+	1		s	9,400
	Libraries	\$	12,100		400			1			\$	9,400
780 - Addition to Printed Collection - Wellandport Library Branch		<u> </u>						+	1		12	11,700
1213 - Affordable Housing Community Improvement Plan	Planning & Heritage	\$	15,000		15,000	1		+	1		+	
1221 - Trees for All	Planning & Heritage	\$	10,000		10,000						+-	
188 - Official Plan Update	Planning & Heritage	\$	85,000		27,630						\$	57,370
TOTAL		\$ 10	0,439,650	\$	4,706,225	\$ 3,332,158	\$ 890,897	\$ 550,000	\$ 100,	000   \$ 97,500	)   \$	762,870

#### 1217 - Council Chambers Tech Upgrades

**Project Number** 

1217

Title

Council Chambers Tech Upgrades

**Lock Status** 

Unlocked

Asset Type **Start Date** 

Pooled IT Hardware 2025-01-01

Department

Partner

**Corporate Services** 2025-12-31 **Completion Date** 

Year Identified

2023

Manager

Regions

Description Projector/Screen Replacement Council Chambers

Justification

The projector/screens in Council Chambers should be upgraded to LED screens as they near end of life. They are beginning to lose focus and brightness with age, making it difficult to

see presentations in Council/Committee meetings.

Strategic Plan

Theme

Advance Organizational Capacity and Effectiveness - Invest in tools that support Customer Service

**Scenario Details** 

**Budget Year Project Status**  2025

**CAO Review** 

Name

1217 - Council Chambers Tech Upgrades: Main

**Lock Status** 

Unlocked

Active

Yes

Description Comments

Justification

Object	2025	2026	2027	2028	2029	2030	2031	2032	2033	2034
Funding Source										
460110 - TSFR FROM FACILITIES	30,000	-	-	_	-	-	_	_	-	-
Total Funding Source	30,000	-	_	_	-	-	_	_	-	_
Percent Increase		(100.00%)	0.00%	0.00%	0.00%	0.00%	0.00%	0.00%	0.00%	0.00%
Expenditure										
699990 - CAPITAL OBJECT TO BE ASSIGNED BY FINANCE DEPT	30,000	-	-	-	-	-	-	-	-	-
Total Expenditure	30,000	-	_	_	-	-	_	_	-	_
Percent Increase		(100.00%)	0.00%	0.00%	0.00%	0.00%	0.00%	0.00%	0.00%	0.00%
Net Total	_	-	_	-	-	-	-	_	-	

1267 - Growth Fiscal Impact Study

**Project Number** 

1267

Title

**Partner** 

Growth Fiscal Impact Study

**Lock Status** 

Unlocked

**Asset Type** Corporate Study **Start Date** 

2025-01-01

Department Completion Date 2025-12-31

**Corporate Services** 

Year Identified

2024

Manager Regions

Description

A fiscal impact of growth study is an important tool for understanding the economic effects of growth on the Township. Such a study will assist the Township in making informed decisions about how to allocate resources and plan for future growth. This study will identify the costs and benefits of growth

Justification

This study will identify the costs and benefits of growth. Staff are looking for the following deliverables from this Fiscal Impact of Growth Study:

- Growth Forecast Review and projected Assessment
- Capital Forecast Analysis and Financing
- Impact of Growth on Operating Budgets
- Reserve and Reserve Fund Analysis
- Tax Rates, Assessment Forecast, and Analysis
- Analysis of Water and Wastewater Rates and Revenues
- Analysis of Debt Capacity and Other Policies

Strategic Plan Theme

Foundational: Advance organizational capacity and effectiveness

Object	2025	2026	2027	2028	2029	2030	2031	2032	2033	2034
Funding Source										
410402 - DC - GROWTH STUDIES	31,500	-	-	-	_	-	-	-	-	-
460105 - TSFR FROM CAPITAL	38,500	-	-	-	-	-	-	-	-	-
Total Funding Source	70,000	-	_	=	_	-	-	=	-	-
Percent Increase		(100.00%)	0.00%	0.00%	0.00%	0.00%	0.00%	0.00%	0.00%	0.00%
Expenditure										
520699 - SPECIAL PROJECT										
OBJECT TO BE ASSIGNED BY FINANCE DEPT	70,000	-	-	-	-	-	-	-	-	-
Total Expenditure	70,000	_	-	-	-	-	-	_	-	_
Percent Increase		(100.00%)	0.00%	0.00%	0.00%	0.00%	0.00%	0.00%	0.00%	0.00%
Net Total	-	-	-	-	-	-	-	-	-	

1271 - M365 Migration

**Project Number** 

1271

Title

M365 Migration

**Lock Status** 

Unlocked

**Asset Type** IT Project **Start Date** 

2025-01-01

Department **Completion Date** 

**Partner** 

**Corporate Services** 

2025-12-31

Year Identified

2025

Manager Regions

Description

Implementation of M365 to modernize office applications and provide secure anywhere access. Our current application for email will become End of Life in 2025, which mandates an upgrade before that time while allowing us to modernize in an efficient and timely manner. The project will include both operating and capital costs incurred by the project, while the

second year all licensing costs will transition to operating budget only.

Justification

The productivity, availability and security provided by this application will allow for increased accurate data to staff, Council and residents. The features offered in this software suite make it a cost efficient solution and over time will find cost savings in other software that will be made redundant by this suite. Allows for seamless workflow and integration, and real time updates of work within teams.

Strategic Plan

ADVANCE ORGANZATIONAL CAPACITY AND EFFECTIVENESS: 5. Invest in tools and professional development that support employee productivity and customer service.

**Theme** 

**Scenario Details** 

**Budget Year Project Status**  2025 **CAO** Review Name

1271 - M365 Migration: Main

**Lock Status** 

Unlocked

Active

Yes

Description Comments

Justification

**Project Forecast** 

Object	2025	2026	2027	2028	2029	2030	2031	2032	2033	2034
Funding Source										
460105 - TSFR FROM CAPITAL	85,000	-	-	-	-	-	-	-	-	-
460115 - TSFR FROM LIBRARY	15,000	-	-	-	-	-	-	-	-	-
Total Funding Source	100,000	-	-	-	-	-	-	-	-	-
Percent Increase		(100.00%)	0.00%	0.00%	0.00%	0.00%	0.00%	0.00%	0.00%	0.00%
Expenditure										
520640 - SOFTWARE IMPLEMENTATION	100,000	-	-	-	-	-	-	-	-	-
Total Expenditure	100,000	_	-	-	_	-	_	-	-	_
Percent Increase		(100.00%)	0.00%	0.00%	0.00%	0.00%	0.00%	0.00%	0.00%	0.00%
Net Total	-	-	-			-	-	-	-	_
=	·	· · · · · · · · · · · · · · · · · · ·	·	Page 66	of 186	·	· · · · · · · · · · · · · · · · · · ·	·	·	

#### 1277 - Townhall Security Cameras

**Project Number** 1277

Title

**Townhall Security Cameras** 

**Lock Status** 

Unlocked

Asset Type **Fixtures Start Date** 2025-01-01 Department

**Partner** 

**Corporate Services** 2025-12-31 **Completion Date** 

**Year Identified** 

2025

Manager Regions

Description

Installation of Additional Security Cameras at Townhall

Justification

Townhall is a key asset that the Township owns and essential municipal services are delivered at this location. Increased security cameras will enhance the safety of the public and staff.

Strategic Plan

Theme

Build a safe, connected, caring and active community

**Scenario Details** 

**Budget Year Project Status**  2025

**CAO** Review

Name

1277 - Townhall Security Cameras: Main

**Lock Status** 

Unlocked

Active

Yes

Comments Justification

Description

•										
Object	2025	2026	2027	2028	2029	2030	2031	2032	2033	2034
Funding Source										
460110 - TSFR FROM FACILITIES	7,500	-	-	-	-	-	=	-	-	-
Total Funding Source	7,500	-	_	_	-	-	-	-	_	-
Percent Increase		(100.00%)	0.00%	0.00%	0.00%	0.00%	0.00%	0.00%	0.00%	0.00%
Expenditure										
620203 - CAMERA	7,500	-	-	-	-	-	_	-	-	-
Total Expenditure	7,500	-	_	_	-	_	_	-	_	_
Percent Increase		(100.00%)	0.00%	0.00%	0.00%	0.00%	0.00%	0.00%	0.00%	0.00%
Net Total	-	-	-	_	-	_	-	-	-	

#### 1278 - Information Technology Masterplan

Project Number 1278 Title Information Technology Masterplan Lock Status Unlocked

Asset TypeIT ProjectDepartmentCorporate Services

**Start Date** 2025-01-01 **Completion Date** 2025-12-31 **Year Identified** 2025

Manager Partner

Regions

**Description** The Information Technology (IT) Masterplan will provide the Township with a document outlining a multi-year IT strategy that will match with Township goals and priorities while also

improving service delivery.

Justification Technology acts as an enabler for the Township to achieve many of the objectives in its Corporate Strategic Plan, specifically: Advance organizational capacity and effectiveness where

one of the key items is " invest in tools and professional development that support employee productivity and customer service".

By developing and following an IT masterplan, the Township aims to modernize their operations, improve service delivery, and adapt to the evolving needs of both internal and external stakeholders in the digital age. The deliverable on this project will provide a tool for the Township to ensure full organization awareness of IT related long-term objectives and initiatives and assist the Township in managing its resources to implement these initiatives successfully.

The following are some key areas that the Masterplan will address:

-IT infrastructure and operations

-Policies

-Cybersecurity and Risk Management

-Implementation of software systems to support municipal service delivery and integration of systems to reduce data duplication and errors. In addition, software solutions can digitize processes and offer online services to improve efficiency and customer service

-Technology Training and Skill Development

In order to fund this project, Administration are recommending that \$75,000 of funds previously budgeted in 2020 for an Intranet Site and a Business Disaster Recovery Study be reallocated to this project. The two projects noted above have changed in scope and Administration feels that they can be addressed using internal resources.

Strategic Plan Theme

Advance organizational capacity and effectiveness

meme

Project Forecast										
Object	2025	2026	2027	2028	2029	2030	2031	2032	2033	2034
Funding Source										
460107 - TSFR FROM CONTINGENCY	75,000	-	-	-	-	-	-	-	-	-
Total Funding Source	75,000	_	-	_	-	_	-	-	_	_
Percent Increase		(100.00%)	0.00%	0.00%	0.00%	0.00%	0.00%	0.00%	0.00%	0.00%
Expenditure										
520646 - INFORMATION TECHNOLOGY REVIEW	75,000	-	-	-	-	-	-	-	-	-
Total Expenditure	75,000	_	-	_	-	_	-	-	_	_
Percent Increase		(100.00%)	0.00%	0.00%	0.00%	0.00%	0.00%	0.00%	0.00%	0.00%
Net Total	_	-	-	-	-	_	_	_	_	

#### 564 - Information Technology Network Hardware and Computers

Project Number 564 Title Information Technology Network Hardware and Lock Status Unlocked

Computers

Asset Type Pooled IT Hardware Department Corporate Services

 Start Date
 2025-01-01
 Completion Date
 2034-12-31
 Year Identified
 2020

Manager Partner

Regions

**Description** Each year, IT hardware is replaced based on asset age and condition.

**Justification** Once IT hardware has reached its end of life and warranty period, it requires replacement. Network hardware is the backbone of all information technology within the Township. These

assets provide the platform from which many applications are hosted and where data is stored. Failure of this equipment would result in an inability to use software and would impede

service delivery.

Strategic Plan Theme ADVANCE - Organizational Capacity and Effectiveness

**Scenario Details** 

**Budget Year** 2025 **Name** 564 - Information Technology Network Hardware and **Lock Status** Unlocked

Computers: Main

Project Status CAO Review Yes

Description
Comments
Justification

Project Forecast										
Object	2025	2026	2027	2028	2029	2030	2031	2032	2033	2034
Funding Source										
460123 - TSFR FROM TECHNOLOGY	52,500	32,000	40,000	50,000	50,000	50,000	50,000	50,000	50,000	55,000
Total Funding Source	52,500	32,000	40,000	50,000	50,000	50,000	50,000	50,000	50,000	55,000
Percent Increase		(39.05%)	25.00%	25.00%	0.00%	0.00%	0.00%	0.00%	0.00%	10.00%
Expenditure										
620106 - IT HARDWARE POOL	52,500	32,000	40,000	50,000	50,000	50,000	50,000	50,000	50,000	55,000
Total Expenditure	52,500	32,000	40,000	50,000	50,000	50,000	50,000	50,000	50,000	55,000
Percent Increase		(39.05%)	25.00%	25.00%	0.00%	0.00%	0.00%	0.00%	0.00%	10.00%
Net Total	_	-	-	-	-	-	-	_	-	

#### 833 - Miscellaneous Corporate Management Equipment and Furniture

Project Number833TitleMiscellaneous Corporate Management EquipmentLock StatusUnlocked

and Furniture

Asset Type Pooled Equipment Department Corporate Services

Start Date 2025-01-01 Completion Date 2034-12-31 Year Identified 2020

Manager Partner

Regions

**Description** This budget is for miscellaneous small equipment or furniture, both new and replacement, for the Township building.

**Justification** Funds need to be allocated each year to ensure that assets are in good order.

**Strategic Plan** ADVANCE - Organizational Capacity and Effectiveness

Theme

**Scenario Details** 

**Budget Year** 2025 **Name** 833 - Miscellaneous Corporate Management **Lock Status** Unlocked

Equipment and Furniture: Main

Project StatusCAO ReviewActiveYes

Description Comments

Justification

Object	2025	2026	2027	2028	2029	2030	2031	2032	2033	2034
Funding Source										
460105 - TSFR FROM CAPITAL	5,500	6,000	7,000	7,000	8,000	8,000	8,500	9,000	9,000	10,000
Total Funding Source	5,500	6,000	7,000	7,000	8,000	8,000	8,500	9,000	9,000	10,000
Percent Increase		9.09%	16.67%	0.00%	14.29%	0.00%	6.25%	5.88%	0.00%	11.11%
Expenditure										
620103 - SMALL EQUIP POOL	5,500	6,000	7,000	7,000	8,000	8,000	8,500	9,000	9,000	10,000
Total Expenditure	5,500	6,000	7,000	7,000	8,000	8,000	8,500	9,000	9,000	10,000
Percent Increase		9.09%	16.67%	0.00%	14.29%	0.00%	6.25%	5.88%	0.00%	11.11%
— Net Total	_	_	_	_	-	_	_	_	_	_

1088 - Miscellaneous Fire Equipment

**Project Number** 

1088

Title

**Partner** 

Miscellaneous Fire Equipment

**Lock Status** 

Unlocked

**Asset Type Start Date** 

Pooled Equipment 2025-01-01

Department Fire

2034-12-31 **Completion Date** 

**Year Identified** 

2022

Manager Regions

Description

This budget is for miscellaneous small equipment or furniture, both new and replacement, for the Township Fire department.

Justification

Funds need to be allocated each year to ensure that assets are in good order.

Strategic Plan

BUILD - A Safe, Connected, Caring and Active Community

Theme

**Scenario Details** 

**Budget Year** 

2025

**CAO** Review

Name

1088 - Miscellaneous Fire Equipment: Main

**Lock Status** 

Unlocked

**Project Status** 

Description

Comments

Justification

Active

Yes

,										
Object	2025	2026	2027	2028	2029	2030	2031	2032	2033	2034
Funding Source										
460111 - TSFR FROM FIRE	10,000	10,000	10,000	10,000	10,000	10,000	10,000	10,000	10,000	10,000
Total Funding Source	10,000	10,000	10,000	10,000	10,000	10,000	10,000	10,000	10,000	10,000
Percent Increase		0.00%	0.00%	0.00%	0.00%	0.00%	0.00%	0.00%	0.00%	0.00%
Expenditure										
620103 - SMALL EQUIP POOL	10,000	10,000	10,000	10,000	10,000	10,000	10,000	10,000	10,000	10,000
Total Expenditure	10,000	10,000	10,000	10,000	10,000	10,000	10,000	10,000	10,000	10,000
Percent Increase		0.00%	0.00%	0.00%	0.00%	0.00%	0.00%	0.00%	0.00%	0.00%
Net Total		_	_	_	_	_		_	_	

1120 - Station 2 SBCA Cylinder Compressor and Filling Station

Title Station 2 SBCA Cylinder Compressor and Filling **Lock Status** Unlocked **Project Number** 1120

Station

**Asset Type** Fire Equipment Department Fire

**Start Date** 2025-01-01 Completion Date 2025-12-31 **Year Identified** 2022

Manager **Partner** 

Regions

Station 2 SCBA cylinder compressor/fill station. Self-Contained Breathing Apparatus (SCBA) Cylinder filling station is used to refill breathing air cylinders used by firefighters in Description

environments in which the air is not safe to breathe. These cylinders are filled with filtered air at very high pressure (4500psi), requiring specialized equipment.

Justification An SCBA filling station is required to ensure that a sufficient supply of full SCBA cylinders are available at all times for a variety of emergency responses. Firefighters working at scenes

> in which the breathing air is contaminated by hazardous compounds require a breathing apparatus and cylinder to provide clean breathing air. These cylinders hold as much as 45 minutes of breathing air, and many cylinders are drained and refilled over the course of a large event. It is important to have sufficient filling capacity at each station to ensure that the

firefighters are able to keep up with the demand for full cylinders in large-scale events.

Strategic Plan Theme

BUILD - A Safe, Connected, Caring and Active Community

**Scenario Details** 

1120 - Station 2 SBCA Cylinder Compressor and 2025 **Lock Status** Unlocked **Budget Year** Name

Filling Station: Main

**Project Status CAO** Review Active Yes

Description Comments **Justification** 

**Project Forecast** 

Object	2025	2026	2027	2028	2029	2030	2031	2032	2033	2034
Funding Source										
410403 - DC - PROTECTION	90,000	-	-	-	-	-	-	-	-	-
Total Funding Source	90,000	-	_	-	-	-	-	_	-	-
Percent Increase	·	(100.00%)	0.00%	0.00%	0.00%	0.00%	0.00%	0.00%	0.00%	0.00%
Expenditure										
699990 - CAPITAL OBJECT TO BE ASSIGNED BY FINANCE DEPT	90,000	-	-	-	-	-	-	-	-	-
Total Expenditure	90,000	-	_	-	-	-	-	_	-	-
Percent Increase		(100.00%)	0.00%	0.00%	0.00%	0.00%	0.00%	0.00%	0.00%	0.00%
Net Total =	-	-	-	Page 72	of 186 -	-	-	_	-	

#### 1214 - Tablets for Fire Vehicles

**Project Number** 1214 Title

**Tablets for Fire Vehicles** 

**Lock Status** 

Unlocked

**Asset Type Start Date** 

Pooled IT Hardware 2025-01-01

Fire

2032-12-31

Year Identified

2023

Manager Regions

Description Justification The purchase of four tablets is included in the 2024 budget, and the purchase of an additional four tablets is included in 2025.

**Completion Date** 

Department

**Partner** 

Tablets connected to mobile data will provide valuable navigation information to responding fire crews. Due to the multi-functional nature of the devices, they will also be used to

perform provincially required truck checks following calls, as well as allow access to pre-fire plans which can be developed and used to ensure crews are properly informed of specific occupancy hazards. The tablets are expected to be used in conjunction with the newly acquired records management software to integrate both administrative and operational aspects

of the fire service. Tablets are expected to last approximately five years due to the ongoing upgrade nature of operating software and hardware obsolescence realities.

The program is expected to provide sufficient tablets in the first year to outfit the most frequently run apparatus, with the less frequently operated apparatus equipped in the following

year.

Strategic Plan

BUILD - A Safe, Connected, Caring and Active Community

**Theme** 

**Scenario Details** 

**Budget Year** 2025 **Project Status** 

**CAO** Review

Name

1214 - Tablets for Fire Vehicles: Main

**Lock Status** 

Unlocked

Active

Yes

Description Comments Justification

Object	2025	2026	2027	2028	2029	2030	2031	2032	2033	2034
Funding Source										
460111 - TSFR FROM FIRE	5,200	-	_	-	_	-	6,000	6,000	-	-
Total Funding Source	5,200	-	_	-	-	-	6,000	6,000	-	-
Percent Increase		(100.00%)	0.00%	0.00%	0.00%	0.00%	100.00%	0.00%	(100.00%)	0.00%
Expenditure										
620106 - IT HARDWARE POOL	5,200	-	-	-	-	-	6,000	6,000	-	-
Total Expenditure	5,200	-	-	_	-	-	6,000	6,000	-	_
Percent Increase		(100.00%)	0.00%	0.00%	0.00%	0.00%	100.00%	0.00%	(100.00%)	0.00%
Net Total	-	- -	-	Page-73	of 186 -	-	-		-	

Unlocked

Yes

Active

## **Project Summary**

#### 56 - Fire Bunker Gear

Project Number 56 Title Fire Bunker Gear Lock Status

Asset Type Fire Gear Department Fire

 Start Date
 2025-01-01
 Completion Date
 2034-12-31
 Year Identified
 2020

Manager Partner

Regions

**Description** Replace 10 sets a year - bunker gear reaching end of life.

Justification Bunker gear wears out in approximately 5 years. The protection of the firefighter is reduced as the equipment ages to the point that at 5 years it is generally recognized that it needs to

be replaced. We have 57 bunker suits. At 10 suits per year at a cost of \$2,500 per suit, this will allow 10 sets to be replaced annually.

Strategic Plan

Theme

BUILD - A Safe, Connected, Caring and Active Community

**Scenario Details** 

Budget Year2025Name56 - Fire Bunker Gear: MainLock StatusUnlocked

**Project Status** CAO Review

Description Comments

Justification

Object	2025	2026	2027	2028	2029	2030	2031	2032	2033	2034
Funding Source										
460111 - TSFR FROM FIRE	35,000	35,000	35,000	35,000	35,000	36,000	36,000	36,000	40,000	40,000
Total Funding Source	35,000	35,000	35,000	35,000	35,000	36,000	36,000	36,000	40,000	40,000
Percent Increase		0.00%	0.00%	0.00%	0.00%	2.86%	0.00%	0.00%	11.11%	0.00%
Expenditure										
620105 - BUNKER GEAR	35,000	35,000	35,000	35,000	35,000	36,000	36,000	36,000	40,000	40,000
Total Expenditure	35,000	35,000	35,000	35,000	35,000	36,000	36,000	36,000	40,000	40,000
Percent Increase		0.00%	0.00%	0.00%	0.00%	2.86%	0.00%	0.00%	11.11%	0.00%
Net Total		-	-	-	-	-	-	-	-	_

689 - Replacement of Pumper Station # 1

Fire Pumper Rescue Truck

Project Number

689

Title

**Partner** 

Replacement of Pumper Station # 1

**Lock Status** 

Unlocked

Asset Type Start Date

2025-01-01

Department
Completion Date

Fire 2025-12-31

Year Identified

2020

Manager Regions

Description

Replacement of Pump # 1 - which is 20 years old and reached the end of its useful life span

Justification

Fire apparatus is replaced on a 20 year span. In addition to this fire apparatus after 20 years it will no longer be recognized by the Ontario Fire Marshal's Office or Fire Underwriters.

Strategic Plan

Build a safe, connected, caring and active community

Theme

**Scenario Details** 

Budget Year Project Status 2025

**CAO** Review

Name

689 - Replacement of Pumper Station # 1: Main

**Lock Status** 

Active

Unlocked

Yes

Description Comments

Justification

Object _	2025	2026	2027	2028	2029	2030	2031	2032	2033	2034
Funding Source										
460111 - TSFR FROM FIRE	1,000,000	-	-	_	_	_	-	-	_	_
Total Funding Source	1,000,000	_	-	-	-	-	-	-	_	_
Percent Increase		(100.00%)	0.00%	0.00%	0.00%	0.00%	0.00%	0.00%	0.00%	0.00%
Expenditure										
625015 - FIRE PUMPER RESCUE TRUCK	1,000,000	-	-	-	-	-	-	-	-	_
Total Expenditure	1,000,000	_	-	-	-	_	-	-	_	_
Percent Increase		(100.00%)	0.00%	0.00%	0.00%	0.00%	0.00%	0.00%	0.00%	0.00%
Net Total	-	-	-	-	-	-	-	-	-	_

169 - Pickup - To replace 2015 GMC Pickup Truck TR# 10018

Project Number 169 Title Pickup - To replace 2015 GMC Pickup Truck TR# Lock Status Unlocked

10018

Asset Type Pickup Truck Department Transportation Services-General

**Start Date** 2025-01-01 **Completion Date** 2025-12-31 **Year Identified** 2020

Manager Partner

Regions

**Description** The purchase of a new 1/2 tonne pickup truck to replace truck #10018.

Justification Pickup truck TR# 10018 is reaching the end of it's useful life cycle and needs to be replaced. This is a purchase of a new 1/2 tonne pickup truck to replace the existing truck within the

Township's fleet.

**CAO Review** 

**Strategic Plan** Build a safe, connected, caring and active community

**Theme** Champion strategic and responsible growth

**Scenario Details** 

Budget Year 2025 Name 169 - Pickup - To replace 2015 GMC Pickup Truck Lock Status Unlocked

TR# 10018: Main

**Active** Yes

Description Comments

**Project Status** 

Justification

- <b>y</b>										
Object	2025	2026	2027	2028	2029	2030	2031	2032	2033	2034
Funding Source										
460109 - TSFR FROM EQUIPMENT	70,000	-	_	_	_	-	_	-	-	-
Total Funding Source	70,000	-	_	_	-	-	-	-	_	_
Percent Increase		(100.00%)	0.00%	0.00%	0.00%	0.00%	0.00%	0.00%	0.00%	0.00%
Expenditure										
625003 - PICKUP TRUCK	70,000	_	_	-	_	_	-	_	-	-
Total Expenditure	70,000	_	-	-	_	-	_	-	_	_
Percent Increase		(100.00%)	0.00%	0.00%	0.00%	0.00%	0.00%	0.00%	0.00%	0.00%
Net Total	-	_	-	-	-	-	-	-	-	_

#### 237 - Miscellaneous Road Equipment

**Project Number** 237

Title

Miscellaneous Road Equipment

**Lock Status** 

Unlocked

Asset Type **Start Date** 

Pooled Equipment 2025-01-01

Department

**Partner** 

**Completion Date** 

Transportation Services-General

2034-12-31

Year Identified

2020

Manager Regions

Description

Various equipment purchased for use in Roads Operations.

Justification

This budget is used to purchase small equipment required throughout the year. Items such as chainsaws, weed eaters, trimmers, power brushes and other miscellaneous equipment.

Strategic Plan

Build a safe, connected, caring and active community

Theme

Foundational: Advance organizational capacity and effectiveness

**Scenario Details** 

**Budget Year** 

2025

Name

237 - Miscellaneous Road Equipment: Main

**Lock Status** 

Active

Unlocked

Yes

**Project Status** 

**CAO** Review

Account for buying necessary small equipment.

Description Comments

Justification

•										
Object	2025	2026	2027	2028	2029	2030	2031	2032	2033	2034
Funding Source										
460109 - TSFR FROM EQUIPMENT	7,000	7,000	8,000	8,000	10,000	10,000	10,000	10,000	10,000	10,000
Total Funding Source	7,000	7,000	8,000	8,000	10,000	10,000	10,000	10,000	10,000	10,000
Percent Increase		0.00%	14.29%	0.00%	25.00%	0.00%	0.00%	0.00%	0.00%	0.00%
Expenditure										
620103 - SMALL EQUIP POOL	7,000	7,000	8,000	8,000	10,000	10,000	10,000	10,000	10,000	10,000
Total Expenditure	7,000	7,000	8,000	8,000	10,000	10,000	10,000	10,000	10,000	10,000
Percent Increase		0.00%	14.29%	0.00%	25.00%	0.00%	0.00%	0.00%	0.00%	0.00%
Net Total	-	-	-	_	-	-	-	-	-	

484 - Tandem Axle Dump Truck and Plow Unit - To replace 2015 International TR# 20036

Title Tandem Axle Dump Truck and Plow Unit - To replace Lock Status Unlocked **Project Number** 484

2015 International TR# 20036

**Asset Type** Tandem Department Transportation Services-General

**Start Date** 2025-01-01 Completion Date 2025-12-31 **Year Identified** 2020

**Partner** Manager

Regions

Description This is for the purchase of a new tandem dump truck along with plowing equipment to replace the 2015 International Truck TR# 20036.

**Justification** Economic Life Cycle curve analysis shows that trucks are most efficiently replaced at the 10 year mark, even earlier if there are other factors like using a truck for salt applications.

Administration have determined that for the Township, 10 years is the optimal time for fleet to be replaced. The current timeframe of having a dump truck ordered, built and delivered

is 24 months. Payment does not happen until delivery which is expected to be approximately late 2026.

Strategic Plan

Build a safe, connected, caring and active community

Theme Champion strategic and responsible growth

**CAO** Review

Scenario Details

**Budget Year** 2025 Name 484 - Tandem Axle Dump Truck and Plow Unit - To **Lock Status** Unlocked

replace 2015 International TR# 20036: Main

Active

Yes

**Project Status** 

Description Comments

Justification

Object	2025	2026	2027	2028	2029	2030	2031	2032	2033	2034
Funding Source										
460109 - TSFR FROM EQUIPMENT	400,000	-	-	-	-	-	-	-	-	-
Total Funding Source	400,000	-	-	-	-	-	-	-	-	-
Percent Increase		(100.00%)	0.00%	0.00%	0.00%	0.00%	0.00%	0.00%	0.00%	0.00%
Expenditure										
625005 - TANDEM	400,000	-	-	-	-	-	-	-	-	_
Total Expenditure	400,000	-	-	_	-	-	-	_	-	_
Percent Increase		(100.00%)	0.00%	0.00%	0.00%	0.00%	0.00%	0.00%	0.00%	0.00%
Net Total	-	-	-	-	-	-	-	-	-	_

485 - Replace 1 Tonne Dump Truck - To replace 2015 GMC TR# 25017

**Project Number** Title Replace 1 Tonne Dump Truck - To replace 2015 GMC Lock Status Unlocked 485

TR# 25017

**Asset Type** One-Ton Truck Department Transportation Services-General

**Start Date** 2025-01-01 Completion Date 2025-12-31 **Year Identified** 2020

Manager **Partner** 

Regions

Description This is for the purchase of a 1 tonne truck with aluminum dump box to replace the existing 2015 GMC TR# 25017.

The Township's 1 tonne dump truck TR# 25017 is reaching the end of it's useful life cycle and needs to be replaced. This is for the purchase of a new 1 tonne dump truck with Justification

aluminum dump box to replace the current truck within the Township's fleet.

Strategic Plan Build a safe, connected, caring and active community

Theme Champion strategic and responsible growth

**Scenario Details** 

2025 485 - Replace 1 Tonne Dump Truck - To replace 2015 Lock Status **Budget Year** Name Unlocked

GMC TR# 25017: Main

**Project Status CAO Review** 

Description Comments Justification

Active Yes

i roject i orecust										
Object	2025	2026	2027	2028	2029	2030	2031	2032	2033	2034
Funding Source										
460109 - TSFR FROM EQUIPMENT	110,000	-	-	-	_	_	_	-	-	-
Total Funding Source	110,000	-	-	-	-	-	-	-	-	-
Percent Increase		(100.00%)	0.00%	0.00%	0.00%	0.00%	0.00%	0.00%	0.00%	0.00%
Expenditure										
625006 - ONE-TON TRUCK	110,000	-	-	-	-	-	-	-	-	-
Total Expenditure	110,000	-	-	_	-	_	-	-	_	
Percent Increase		(100.00%)	0.00%	0.00%	0.00%	0.00%	0.00%	0.00%	0.00%	0.00%
Net Total	-	-	-	-	-	-	-	-	-	

642 - Tandem Dump Truck and Plow Unit - To replace 2016 International TR# 20037

Project Number 642 Title Tandem Dump Truck and Plow Unit - To replace 2016 Lock Status Unlocked

International TR# 20037

Asset Type Tandem Department Transportation Services-General

 Start Date
 2025-01-01
 Completion Date
 2025-12-31
 Year Identified
 2020

Manager Partner

Regions

**Description** This is for the purchase of a new tandem dump truck along with plowing equipment to replace the 2016 International TR# 20037.

**Justification** Economic Life Cycle curve analysis shows that trucks are most efficiently replaced at the 10 year mark, even earlier if there are other factors like using a truck for salt applications.

Administration have determined that for the Township, 10 years is the optimal time for vehicles to be replaced in the fleet. The current timeframe of having a dump truck ordered, built and delivered is 24 months. Administration will also collaborate with other local area municipalities to seek joint procurement opportunities in order to take advantage of economy to

scale. Payment is made upon delivery, which is expected to occur approximately late 2026.

Strategic Plan Theme

Build a safe, connected, caring and active community

**Scenario Details** 

**Budget Year** 2025 **Name** 642 - Tandem Dump Truck and Plow Unit - To replace **Lock Status** Unlocked

2016 International TR# 20037: Main

Project Status CAO Review Yes

Description Comments

Justification

Object	2025	2026	2027	2028	2029	2030	2031	2032	2033	2034
Funding Source										
460109 - TSFR FROM EQUIPMENT	400,000	_	-	-	-	-	-	-	-	-
Total Funding Source	400,000	-	_	_	-	_	-	-	-	-
Percent Increase		(100.00%)	0.00%	0.00%	0.00%	0.00%	0.00%	0.00%	0.00%	0.00%
Expenditure										
625005 - TANDEM	400,000	_	-	_	-	-	_	-	_	-
Total Expenditure	400,000	-	_	_	-	_	-	_	-	-
Percent Increase		(100.00%)	0.00%	0.00%	0.00%	0.00%	0.00%	0.00%	0.00%	0.00%
Net Total	_	-	-			-	-	-	_	_
<del>-</del>				Page 80	01 186					

1185 - Silverdale Road Resurfacing; from Twenty Mile Rd to Regional Road 20

Project Number 1185 Title Silverdale Road Resurfacing; from Twenty Mile Rd to Lock Status Unlocked

Regional Road 20

Asset Type Surface Treatment Department Roads Paved and Unpaved

 Start Date
 2025-01-01
 Completion Date
 2025-12-31
 Year Identified
 2023

Manager Partner

Regions

**Description** Resurfacing Silverdale Road from Twenty Mile Road to Regional Road 20

Justification The existing pavement condition index (PCI) for this section of road is in the range of 37 to 50. This section of Silverdale Road is in poor condition. This project is to resurface the

asphalt pavement to improve its condition and service life.

Strategic Plan Theme BUILD - A Safe, Connected, Caring and Active Community

Scenario Details

**Budget Year** 2025 **Name** 1185 - Silverdale Road Resurfacing; from Twenty Mile **Lock Status** Unlocked

Rd to Regional Road 20: Main

Project StatusFinance ReviewActiveYes

Description Comments

Justification

Object Control of the	2025	2026	2027	2028	2029	2030	2031	2032	2033	2034
Funding Source										
415102 - CCBF	550,000	-	_	-	_	_	_	_	_	-
460105 - TSFR FROM CAPITAL	950,000	-	_	-	-	-	-	_	-	-
Total Funding Source	1,500,000	_	_	_	-	_	-	_	-	_
Percent Increase		(100.00%)	0.00%	0.00%	0.00%	0.00%	0.00%	0.00%	0.00%	0.00%
Expenditure										
699990 - CAPITAL OBJECT TO BE ASSIGNED BY FINANCE DEPT	1,500,000	-	-	-	-	-	-	-	-	-
Total Expenditure	1,500,000	-	-	-	_	-	-	-	-	_
Percent Increase		(100.00%)	0.00%	0.00%	0.00%	0.00%	0.00%	0.00%	0.00%	0.00%
Net Total	_	-		-	-	-	-	_	-	

602 - Spring Creek Rd Extension - From Hornak Rd to SG Rd 5

**Project Number** 602 Title

Spring Creek Rd Extension - From Hornak Rd to SG

**Lock Status** 

Unlocked

**Asset Type** Hot Mix Department

Roads Paved and Unpaved

**Completion Date** 2026-12-31

**Year Identified** 

2020

**Start Date** Manager Regions

**Partner** 

Description

The 2025 Budget Allocation is intended to cover the Detailed Design for the Spring Creek Road Extension from Hornak Road to SG Road 5.

Rd 5

Justification

This project is listed as TWL-Road-07 in the Transportation Master Plan that was completed as part of the Master Community Plan and recent Urban Boundary Expansion. The total project cost for TWL-Road-07 (from Hornak Rd to South Grimsby Rd 6) is approximately \$12M. This section from Hornak Rd to South Grimsby Road 5 is approximately 55% of the total project cost. It is anticipated that Budd Development will be constructing this section of Spring Creek Rd to a semi urban cross section (urbanized on the south side). This project

is also listed in the DC Background Study.

Strategic Plan

Build a safe, connected, caring and active community

Theme

**Scenario Details** 

**Budget Year** 2025 Name

602 - Spring Creek Rd Extension - From Hornak Rd to Lock Status

Unlocked

**Project Status** 

**CAO** Review

2025-01-01

SG Rd 5: Main

Active

Yes

Description Comments

Justification

Object	2025	2026	2027	2028	2029	2030	2031	2032	2033	2034
Funding Source										
410404 - DC - ROADS	300,000	-	-	-	-	-	-	-	-	-
440004 - PROCEEEDS DEBENTURE	-	6,300,000	-	-	-	-	-	-	-	_
Total Funding Source	300,000	6,300,000	-	-	-	-	-	-	-	-
Percent Increase		2,000.00%	(100.00%)	0.00%	0.00%	0.00%	0.00%	0.00%	0.00%	0.00%
Expenditure										
699990 - CAPITAL OBJECT TO BE ASSIGNED BY FINANCE DEPT	300,000	6,300,000	-	-	-	-	-	-	-	-
Total Expenditure	300,000	6,300,000	-	-	-	-	-	-	-	-
Percent Increase		2,000.00%	(100.00%)	0.00%	0.00%	0.00%	0.00%	0.00%	0.00%	0.00%
Net Total		-		Page-82	of 186 -	-	-	_	_	_

976 - St. Ann's Road Reconstruction - From: Twenty Mile Rd to RR 20

Project Number 976 St. Ann's Road Reconstruction - From: Twenty Mile Rd Lock Status Unlocked

to RR 20

Asset Type Hot Mix Department Roads Paved and Unpaved

 Start Date
 2025-01-01
 Completion Date
 2025-12-31
 Year Identified
 2020

Manager Partner

Regions

**Description** The project will involve full road reconstruction with new asphalt and granular pavement structure, curb and gutter system with new storm sewers to improve drainage, new concrete

sidewalk, and relocation of utilities to accommodate the road reconstruction work.

**Justification** A section of the St. Ann's Rd between Sixteen and Twenty Mile is substandard in width. Also the current cross section is semi-rural and will be converted to urban cross section. The

south section from Sixteen to RR20 will be resurfaced and remain as a rural cross section. The Township is only responsible for 16.67% the cost of this work of this road reconstruction, with remainder being funded from both Provincial and Federal levels, through the Investing in Canada Infrastructure Program (ICIP) funding program. There is a deadline associated

with this funding program and this project needs to be included in the 2025 Capital Budget.

Strategic Plan Theme Build a safe, connected, caring and active community

i roject i orecust										
Object	2025	2026	2027	2028	2029	2030	2031	2032	2033	2034
Funding Source										
415101 - FEDERAL GRANTS	1,574,375	-	-	_	-	-	-	-	_	-
415201 - PROVINCIAL GRANTS	1,049,478	-	-	_	_	-	_	-	-	-
415205 - OCIF	524,897	-	-	=	-	-	-	-	-	-
Total Funding Source	3,148,750	-	=	=	-	-	-	_	_	_
Percent Increase		(100.00%)	0.00%	0.00%	0.00%	0.00%	0.00%	0.00%	0.00%	0.00%
Expenditure										
630240 - ST.ANNS ROAD - DESIGN & RECONSTRUCTION	3,148,750	-	-	-	-	-	-	-	-	-
Total Expenditure	3,148,750	-	_	_	-	-	-	_	_	_
Percent Increase		(100.00%)	0.00%	0.00%	0.00%	0.00%	0.00%	0.00%	0.00%	0.00%
Net Total	-	_	-	-	-	-	-	-	-	

14 - TWL-ID-B46 St. Ann's Bridge, 0.2 km South of Twenty Mile Rd.

Project Number 14 Title TWL-ID-B46 St. Ann's Bridge, 0.2 km South of Twenty Lock Status Unlocked

Mile Rd.

Asset Type Bridge Department Bridges & Culverts

Start Date 2025-01-01 Completion Date 2025-12-31 Year Identified 2020

Start Date 2023-01-01 Completion Date 2023-12-31 Fear Identified 2020

Manager Partner Regions

**Description**Major rehabilitation of the St. Ann's Rd bridge as part of the road reconstruction project. This funding allocation is to fund the construction work and necessary contract administration

and construction inspection.

Justification The bridge rehab is part of the road reconstruction project. The Township is only responsible for 16.67% the cost of this bridge rehabilitation work, with remainder being funded from

both Provincial and Federal levels, through the Investing in Canada Infrastructure (ICIP) funding program. This work will extend the life on this structure over 25+ years. There is a

deadline as part of the ICIP funding program, so this project must be included in the 2025 Capital Budget.

Strategic Plan Theme Build a safe, connected, caring and active community

**Scenario Details** 

**Budget Year** 2025 **Name** 14 - TWL-ID-B46 St. Ann's Bridge, 0.2 km South of **Lock Status** Unlocked

Twenty Mile Rd.: Main

CAO Review Yes

Description Comments

**Project Status** 

Justification

Object	2025	2026	2027	2028	2029	2030	2031	2032	2033	2034
Funding Source										
415101 - FEDERAL GRANTS	325,000	-	-	-	-	-	-	-	-	-
415201 - PROVINCIAL GRANTS	216,645	-	-	-	-	-	-	-	-	-
460103 - TSFR FROM BRIDGE	108,355	-	-	-	-	-	-	-	-	-
Total Funding Source	650,000	-	_	_	-	-	-	-	-	_
Percent Increase		(100.00%)	0.00%	0.00%	0.00%	0.00%	0.00%	0.00%	0.00%	0.00%
Expenditure 630240 - ST.ANNS ROAD - DESIGN & RECONSTRUCTION	650,000	-	-	-	-	-	-	-	-	-
Total Expenditure	650,000	-	_	-	-	-	-	-	-	_
Percent Increase		(100.00%)	0.00%	0.00%	0.00%	0.00%	0.00%	0.00%	0.00%	0.00%
Net Total	-	-	-	_	_	-	_	_	_	_

1036 - St. Ann's Road Reconstruction - Sidewalk Portion

**Project Number** 

1036

Title

St. Ann's Road Reconstruction - Sidewalk Portion

**Lock Status** 

Unlocked

Sidewalk **Asset Type** 

Department

**Partner** 

Traffic Operations & Roadside Maintenance

**Start Date** 

2025-01-01

**Completion Date** 

2025-12-31

Year Identified

2020

Manager Regions

Description

Sidewalk replacement as part of the St. Ann's Rd Reconstruction project. This funding allocation is for the construction phase of the project.

Justification

The current sidewalk is substandard and some areas do not meet the OADA requirements, and a liability. As part of the road reconstruction project the sidewalk will be replaced and will be located on the west side of the road from Twenty Road to Sixteen Road. Township is only responsible for 16.67% the cost of this work of this rehab work, with remainder being funded from both Provincial and Federal levels, through the Investing In Canada Infrastructure Program (ICIP). There is a deadline associated with this funding program, so this project

needs to be included in the 2025 Capital Budget.

Strategic Plan Theme

Build a safe, connected, caring and active community

**Scenario Details** 

**Budget Year** 2025 Name

1036 - St. Ann's Road Reconstruction - Sidewalk

**Lock Status** 

Unlocked

**Project Status** 

**CAO** Review

Portion: Main

**Active** 

Yes

Description **Comments** 

**Justification** 

Object	2025	2026	2027	2028	2029	2030	2031	2032	2033	2034
Funding Source										_
415101 - FEDERAL GRANTS	100,000	-	-	-	-	-	-	-	-	_
415201 - PROVINCIAL GRANTS	66,660	-	-	_	-	-	_	-	-	-
460105 - TSFR FROM CAPITAL	33,340	-	-	-	-	-	-	-	-	-
<b>Total Funding Source</b>	200,000	-	_	_	-	_	-	_	_	_
Percent Increase		(100.00%)	0.00%	0.00%	0.00%	0.00%	0.00%	0.00%	0.00%	0.00%
Expenditure										
630240 - ST.ANNS ROAD - DESIGN & RECONSTRUCTION	200,000	-	-	-	-	-	-	-	-	_
Total Expenditure	200,000	-	-	-	-	-	-	-	-	-
Percent Increase		(100.00%)	0.00%	0.00%	0.00%	0.00%	0.00%	0.00%	0.00%	0.00%
Net Total	-	<u>-</u>	-	-	_	-	-	_	_	_

713 - Signs - New & Replacement

**Project Number** 

713

2025-01-01

Title

Signs - New & Replacement

**Lock Status** 

Unlocked

Unlocked

Yes

Asset Type Signs Department

**Partner** 

Name

**Completion Date** 

Traffic Operations & Roadside Maintenance

2034-12-31

Year Identified

**Lock Status** 

Active

2020

Manager Regions

Description

**Start Date** 

Regulatory road signs throughout the Township

Justification

Street and Traffic Signs are purchased throughout the year as required. Road signs are regulated and need to be changed on a regular basis. The Township is in need of replacing

many signs to be within Provincial standards. Therefore this budget is needed to rectify damaged and old signs that are a liability to the Township. As per the Township's Tangible

713 - Signs - New & Replacement: Main

Capital Asset Policy, this expenditure is to be capitalized.

Strategic Plan

Build a safe, connected, caring and active community

**Theme** 

**Scenario Details** 

**Budget Year** 

2025 **Project Status** Council Review

Description

Account for the purchase of new Signs

Comments

Justification

-,										
Object	2025	2026	2027	2028	2029	2030	2031	2032	2033	2034
Funding Source										
460105 - TSFR FROM CAPITAL	18,000	18,500	19,000	20,000	20,500	21,000	21,000	21,000	21,000	21,000
Total Funding Source	18,000	18,500	19,000	20,000	20,500	21,000	21,000	21,000	21,000	21,000
Percent Increase		2.78%	2.70%	5.26%	2.50%	2.44%	0.00%	0.00%	0.00%	0.00%
Expenditure										
630001 - ROAD SIGNS	18,000	18,500	19,000	20,000	20,500	21,000	21,000	21,000	21,000	21,000
Total Expenditure	18,000	18,500	19,000	20,000	20,500	21,000	21,000	21,000	21,000	21,000
Percent Increase		2.78%	2.70%	5.26%	2.50%	2.44%	0.00%	0.00%	0.00%	0.00%
Net Total	_	-	-	-	-	-	-	-	-	

1250 - Dufferin Street Sanitary Sewer Replacement

**Project Number** 

1250

Title

**Partner** 

**Dufferin Street Sanitary Sewer Replacement** 

**Lock Status** 

Unlocked

Asset Type Start Date Sanitary Sewer 2025-01-01

Department Completion Date

Wastewater 2026-12-31

Main

**Year Identified** 

2025

Manager Regions

Description

Replacement of the existing Sanitary Sewer

Justification

The existing sanitary sewer on Dufferin Street is in very poor condition and requires replacement. Based on CCTV inspections and flow monitoring completed in the area, replacing this sanitary sewer will address the existing condition and will also reduce the extraneous flows, and inflow and infatuation (I&I) during wet weather conditions. Reducing extraneous flows

and I&I will assist with creating more capacity in the sanitary system to allow for infill and intensification development.

Strategic Plan

Champion strategic and responsible growth

Theme

**Scenario Details** 

Budget Year

Name

1250 - Dufferin Street Sanitary Sewer Replacement:

Lock Status

Unlocked

**Project Status** 

Description

Comments

Justification

**CAO** Review

2025

Active

Yes

Object Control of the	2025	2026	2027	2028	2029	2030	2031	2032	2033	2034
Funding Source										
460119 - TSFR FROM SEWERS	60,000	550,000	-	=	-	-	=	=	-	_
Total Funding Source	60,000	550,000	_	_	-	_	-	=	-	_
Percent Increase		816.67%	(100.00%)	0.00%	0.00%	0.00%	0.00%	0.00%	0.00%	0.00%
Expenditure										
699990 - CAPITAL OBJECT TO BE ASSIGNED BY FINANCE DEPT	60,000	550,000	-	-	-	-	-	-	-	-
Total Expenditure	60,000	550,000	_	=	-	=	-	=	-	_
Percent Increase		816.67%	(100.00%)	0.00%	0.00%	0.00%	0.00%	0.00%	0.00%	0.00%
Net Total	-	_	-	-	-	-	-	-	-	

430 - Urban Boundary Expansion - WW-SL-004B - Wastewater Servicing (Stage 3A)

**Project Number** 

430

2025

**CAO** Review

Title

Urban Boundary Expansion - WW-SL-004B -

**Lock Status** 

Unlocked

**Asset Type** 

Sanitary Sewer

Department

Wastewater

2020

**Start Date** Manager

2025-01-01

**Partner** 

Completion Date 2033-12-31

Year Identified

Regions

Description

Upsizing of existing gravity sewer on Townline Road, easterly along Townline Road to Anderson Crescent, then northerly on Anderson Crescent via existing easement to southside of

Wastewater Servicing (Stage 3A)

Twenty Mile Creek. The 2025 funding is to complete the detailed design for this sanitary sewer upsizing.

Name

Justification

The sanitary sewer upgrade was identified in the Master Community Plan and the Water & Wastewater Servicing Master Plan to service the new proposed development on the south

side of Townline Road, west of Shurie Road, known as Stage 3A. This project is also included in the Development Charge Background Study funded through Development Charges for

a portion of the project cost.

Strategic Plan

Champion strategic and responsible growth

**Theme** 

**Scenario Details** 

**Budget Year** 

430 - Urban Boundary Expansion - WW-SL-004B -Wastewater Servicing (Stage 3A): Main

**Lock Status** 

Unlocked

**Project Status** 

Description

Comments

Justification

Active

Yes

Object	2025	2026	2027	2028	2029	2030	2031	2032	2033	2034
Funding Source										
410405 - DC - WW	105,200	-	-	-	-	-	-	-	548,600	-
460119 - TSFR FROM SEWERS	94,800	_	_	-	_	_	-	-	494,400	_
Total Funding Source	200,000	_	_	_	_	_	-	-	1,043,000	_
Percent Increase		(100.00%)	0.00%	0.00%	0.00%	0.00%	0.00%	0.00%	100.00%	(100.00%)
Expenditure										
635317 - ANDERSON COURT - FROM: MH 230 TO: MH 1	200,000	-	-	-	-	-	-	-	1,043,000	-
Total Expenditure	200,000	-	_	-	_	-	_	-	1,043,000	_
Percent Increase		(100.00%)	0.00%	0.00%	0.00%	0.00%	0.00%	0.00%	100.00%	(100.00%)
Net Total	-	-	-	Page 88	of 186	_	-	_	-	

500 - Inflow & Infiltration Reduction Program

**Project Number** 

500

Title

Inflow & Infiltration Reduction Program

**Lock Status** 

Unlocked

**Asset Type Start Date** 

**Operating Program** 2025-01-01

Department **Completion Date** 

Wastewater 2033-12-31

Year Identified

2020

Manager Regions

Description

Remedial work to reduce Inflow and Infiltration within the Sanitary Sewer system. This is a multi-year program.

**Partner** 

The Township is in a multi year program to reduce the Inflow and Infiltration into our sanitary sewer system. The last few years have been spent doing studies and CCTV inspections to Justification

> locate I&I issues with the intent to correct those deficiencies. In 2023 the Township undertook sewer spot repairs and sewer re-lining in priority areas of our sewer network to mitigate inflow and infiltration into the system. The treatment of extraneous flows into the sanitary system is very expensive. The other benefits of I&I removal include creating capacity for future development / growth, and to mitigate overflows into the natural environment. This year's budget will be used to continue with our I&I efforts, which may include further

studies/flow monitoring, risk assessments, continuing with our inspection and any remedial work, and reviewing other possible I&I mitigation measures.

Strategic Plan

Build a safe, connected, caring and active community

Theme Champion strategic and responsible growth

**Scenario Details** 

2025 **Budget Year** 

Name

500 - Inflow & Infiltration Reduction Program: Main

**Lock Status** 

Unlocked

**Project Status** 

**CAO** Review

Active

Yes

Description

Multi year program designed to eliminate Inflow and Infiltration.

Comments

Justification

i roject i orecust										
Object	2025	2026	2027	2028	2029	2030	2031	2032	2033	2034
Funding Source										_
410405 - DC - WW	62,000	_	62,000	_	62,000	_	62,000	_	62,000	_
415301 - REGIONAL GRANTS	100,000	_	100,000	-	100,000	_	100,000	-	100,000	=
460119 - TSFR FROM SEWERS	38,000	_	38,000	-	38,000	_	38,000	-	38,000	_
Total Funding Source	200,000	-	200,000	-	200,000	-	200,000	_	200,000	_
Percent Increase		(100.00%)	100.00%	(100.00%)	100.00%	(100.00%)	100.00%	(100.00%)	100.00%	(100.00%)
Expenditure 520652 - INFLOW & INFILTRATION REDUCTION PROGRAM	200,000	-	200,000	-	200,000	-	200,000	-	200,000	-
Total Expenditure	200,000	-	200,000	-	200,000	-	200,000	-	200,000	-
Percent Increase		(100.00%)	100.00%	(100.00%)	100.00%	(100.00%)	100.00%	(100.00%)	100.00%	(100.00%)
Net Total	<u>-</u>	_	-	_	-	-	_	-	_	_

#### 733 - Miscellaneous Wastewater Equipment

Project Number733TitleMiscellaneous Wastewater EquipmentLock StatusUnlocked

Asset Type Pooled Equipment Department Wastewater

 Start Date
 2025-01-01
 Completion Date
 2034-12-31
 Year Identified
 2020

Manager Partner

Regions

**Description** Various equipment used for the Wastewater department.

Justification This budget is used to purchase small equipment required throughout the year for the sewer department. Equipment includes pumps, hoses, drain clearing equipment, etc.

Strategic Plan Build a safe, connected, caring and active community

**Theme** Foundational: Advance organizational capacity and effectiveness

**Scenario Details** 

**Budget Year** 2025 **Name** 733 - Miscellaneous Wastewater Equipment: Main **Lock Status** Unlocked

Project Status CAO Review Yes

**Description** Account for purchasing small equipment throughout the year.

Comments

Justification

Object	2025	2026	2027	2028	2029	2030	2031	2032	2033	2034
Funding Source										
460119 - TSFR FROM SEWERS	5,000	5,000	5,000	5,000	5,000	6,000	6,000	7,000	7,000	7,000
Total Funding Source	5,000	5,000	5,000	5,000	5,000	6,000	6,000	7,000	7,000	7,000
Percent Increase		0.00%	0.00%	0.00%	0.00%	20.00%	0.00%	16.67%	0.00%	0.00%
Expenditure										
620103 - SMALL EQUIP POOL	5,000	5,000	5,000	5,000	5,000	6,000	6,000	7,000	7,000	7,000
Total Expenditure	5,000	5,000	5,000	5,000	5,000	6,000	6,000	7,000	7,000	7,000
Percent Increase		0.00%	0.00%	0.00%	0.00%	20.00%	0.00%	16.67%	0.00%	0.00%
— Net Total	_	-	-	-	=	-	=	=	-	

1032 - St. Ann's Road Reconstruction - Storm Sewer Portion

**Project Number** 1032

St. Ann's Road Reconstruction - Storm Sewer Portion Lock Status

Unlocked

Storm Sewer **Asset Type** 2025-01-01

Storm Sewer Department 2025-12-31

Year Identified

2020

**Start Date** Manager

**Completion Date** 

**Partner** 

Title

Regions

Description

Installation of new storm sewer, manholes, and catchbasins to improve drainage as part of the St. Ann's Rd Reconstruction project.

Justification The installation of the storm sewers is part of the St. Ann's Rd reconstruction project. Storm sewers are part of the urbanization and reconstruction of St. Ann's Road. The cost of

Portion: Main

storm sewers is an ineligible cost under the Investing In Canada Infrastructure Program (ICIP). There is a deadline associated with this funding program, so this project needs to be

included in the 2025 Capital Budget.

Strategic Plan

Build a safe, connected, caring and active community

**Theme** 

**Scenario Details** 

**Budget Year** 2025 Name

1032 - St. Ann's Road Reconstruction - Storm Sewer

**Lock Status** 

Unlocked

**Project Status** 

Description

Comments

Justification

**CAO Review** 

Active

Yes

<b>,</b>										
Object	2025	2026	2027	2028	2029	2030	2031	2032	2033	2034
Funding Source										
415205 - OCIF	366,000	_	_	_	_	_	_	_	_	-
460105 - TSFR FROM CAPITAL	334,000	-	-	=	-	-	-	-	-	-
Total Funding Source	700,000	-	-	=	-	_	-	-	_	-
Percent Increase		(100.00%)	0.00%	0.00%	0.00%	0.00%	0.00%	0.00%	0.00%	0.00%
Expenditure										
630240 - ST.ANNS ROAD - DESIGN & RECONSTRUCTION	700,000	-	-	-	-	-	-	-	-	-
Total Expenditure	700,000	-	_	-	-	-	-	-	-	-
Percent Increase		(100.00%)	0.00%	0.00%	0.00%	0.00%	0.00%	0.00%	0.00%	0.00%
Net Total	-	_		-	_	_	_		-	

#### 1182 - Townline Storm Water Management Pond

**Project Number** 

1182

Title

Townline Storm Water Management Pond

**Lock Status** 

Unlocked

**Asset Type Start Date** 

Storm Sewer 2025-01-01

Department

**Partner** 

**Completion Date** 

Storm Sewer 2025-12-31

Main

Year Identified

2023

Manager Regions

Description

Storm Water Management Pond sediment clean-out

Justification

In 2023, the Township completed an assessment of all the Storm Water Management Pond facilities. Report PW 20-2024, presented to Council (all committee meetings) on August 12, 2024, identified this pond as a top priority to be cleaned out. In order to function properly and to be in compliance with the Township's Consolidated Infrastructure - Environmental Compliance Approval (CLI-ECA), these storm water management ponds require regular maintenance, which involves removal and disposal of the sediment build up, vegetation

management, erosion repairs, and other asset renewal work as required.

Strategic Plan

Build a safe, connected, caring and active community

Theme

**Scenario Details** 

**Budget Year** 

2025

Name

1182 - Townline Storm Water Management Pond:

**Lock Status** 

Unlocked

**Project Status** 

**CAO** Review

**Active** 

Yes

Description Comments **Justification** 

Object	2025	2026	2027	2028	2029	2030	2031	2032	2033	2034
Funding Source										
460105 - TSFR FROM CAPITAL	265,000	-	_	-	_	-	-	-	-	-
Total Funding Source	265,000	-	-	-	-	-	-	-	-	-
Percent Increase		(100.00%)	0.00%	0.00%	0.00%	0.00%	0.00%	0.00%	0.00%	0.00%
Expenditure										
699990 - CAPITAL OBJECT TO BE ASSIGNED BY FINANCE DEPT	265,000	-	-	-	-	-	-	-	-	_
Total Expenditure	265,000	-	-	-	-	-	-	-	-	_
Percent Increase		(100.00%)	0.00%	0.00%	0.00%	0.00%	0.00%	0.00%	0.00%	0.00%
Net Total	-	-	-	-	-	-	-	-	-	

#### 1252 - Dufferin Street Watermain Replacement

Project Number

1252

Title

**Partner** 

**Dufferin Street Watermain Replacement** 

**Lock Status** 

Unlocked

Asset Type Start Date Water Main 2025-01-01

**Department** Water **Completion Date** 2026-12-31

Vear Ident

Year Identified

2025

Manager Regions

Description

Replacement of existing Asbestos Cement watermain.

**Justification** The watermain needs to be replaced based on the

The watermain needs to be replaced based on the age, condition, and existing material type of the existing asset. The sanitary sewer on Dufferin Street and the road are also in poor condition. The replacement of the sanitary sewer and road reconstruction will all take place as part of one construction project to take advantage of economy of scale and to mitigate

disruption to the local residents. The funding allocation in 2025 is to complete the detailed design and contract documents. Construction funding is allocated is subsequent years.

**Strategic Plan** 

Theme

Build a safe, connected, caring and active community

**Scenario Details** 

Budget Year Project Status 2025

**CAO** Review

Name

1252 - Dufferin Street Watermain Replacement: Main

Lock Status

Unlocked

Active

Yes

Description Comments

Justification

,										
Object	2025	2026	2027	2028	2029	2030	2031	2032	2033	2034
Funding Source										
460124 - TSFR FROM WATER	60,000	500,000	-	_	_	-	_	-	-	-
Total Funding Source	60,000	500,000	_	_	-	_	_	_	-	_
Percent Increase		733.33%	(100.00%)	0.00%	0.00%	0.00%	0.00%	0.00%	0.00%	0.00%
Expenditure										
699990 - CAPITAL OBJECT TO BE ASSIGNED BY FINANCE DEPT	60,000	500,000	-	-	-	-	-	-	-	-
Total Expenditure	60,000	500,000	_	_	-	_	_	-	-	-
Percent Increase		733.33%	(100.00%)	0.00%	0.00%	0.00%	0.00%	0.00%	0.00%	0.00%
Net Total	-	-	-	_	-	-	-	-	-	<u>-</u>

#### 324 - Water Rate Study and Financial Plan

**Project Number** 

324

Title

Water Rate Study and Financial Plan

**Lock Status** 

Unlocked

Asset Type **Start Date** 

Operating Study 2025-01-01

Department **Completion Date** 

2025-12-31

Water

Year Identified

2020

Manager Regions

Description

Water Rate Study and Financial Plan as required to renew the Townships Drinking Water License.

Justification

This study is necessary as a requirement of the Township Drinking Water License. In order to get the Townships license renewed, a 10 year financial plan for the drinking water system

must be completed. Also this study allows administration to ensure the water rates are set at appropriate levels.

**Partner** 

Strategic Plan

Champion strategic and responsible growth

Theme

Foundational: Advance organizational capacity and effectiveness

**Scenario Details** 

**Budget Year Project Status**  2025

**CAO Review** 

Name

324 - Water Rate Study and Financial Plan: Main

**Lock Status** 

Active

Unlocked

Yes

Description

Comments

**Justification** 

Object	2025	2026	2027	2028	2029	2030	2031	2032	2033	2034
Funding Source										
460124 - TSFR FROM WATER	60,000	-	-	_	_	-	_	_	-	-
Total Funding Source	60,000	-	-	-	-	-	-	_	-	-
Percent Increase		(100.00%)	0.00%	0.00%	0.00%	0.00%	0.00%	0.00%	0.00%	0.00%
Expenditure										
520611 - WATER RATE STUDY & FIN PLAN	60,000	-	-	-	-	-	-	-	-	-
Total Expenditure	60,000	-	-	-	-	_	-	-	-	_
Percent Increase		(100.00%)	0.00%	0.00%	0.00%	0.00%	0.00%	0.00%	0.00%	0.00%
Net Total	-	_	-	-	-	-	-	-	-	_

325 - Cube Van - To replace 2007 Chevrolet Van TR# 12004

**Project Number** 325 Title Unlocked Cube Van - To replace 2007 Chevrolet Van TR# 12004 Lock Status

Asset Type Van Department Water

2025-01-01 2025-12-31 2020 **Start Date Completion Date** Year Identified

Manager **Partner** 

Regions

Description The purchase of a cube van to replace the water department van TR# 12004.

Justification Water van TR# 12004 is reaching the end of it's useful life cycle and needs to be replaced. This is a purchase of a cube van to replace the existing water van as part of the Township's

fleet. This vehicle will be better suited for operators in the field to complete maintenance and repairs on Township underground infrastructure.

Strategic Plan Build a safe, connected, caring and active community

Theme Champion strategic and responsible growth

**Scenario Details** 

325 - Cube Van - To replace 2007 Chevrolet Van TR# **Budget Year** 2025 Unlocked Name **Lock Status** 

12004: Main

**Project Status CAO** Review Active Yes

Description Comments

Justification

Object	2025	2026	2027	2028	2029	2030	2031	2032	2033	2034
Funding Source										
460124 - TSFR FROM WATER	80,000	-	-	-	-	-	-	-	-	-
Total Funding Source	80,000	-	-	_	-	_	_	-	-	-
Percent Increase		(100.00%)	0.00%	0.00%	0.00%	0.00%	0.00%	0.00%	0.00%	0.00%
Expenditure										
625012 - VAN	80,000	-	-	_	_	-	_	-	-	_
Total Expenditure	80,000	-	-	_	_	-	_	-	-	-
Percent Increase		(100.00%)	0.00%	0.00%	0.00%	0.00%	0.00%	0.00%	0.00%	0.00%
Net Total	-	_	-	-	-	-	-	-	-	<u> </u>

#### 420 - Water Meter Replacement Program

**Project Number** 420

Title Water Meter Replacement Program **Lock Status** 

Unlocked

Water Meters **Asset Type** 2025-01-01 **Start Date** 

Department Water **Completion Date** 

2034-12-31

Year Identified

2020

Manager Regions

Description

Replacement of old water meters

Justification

As water meters get older, they experience operational issues. Newer meters have radio technology, which allows them to be read remotely. Older meters do not have radio

technology and must be read manually. As part of the ongoing effort to reduce revenue water loss, the Township replaces old meters to ensure that we are keeping up with

technological advances in relation to metering and also to replace old, damaged, leaking or broken meters.

**Partner** 

Strategic Plan

**Theme** 

Build a safe, connected, caring and active community

**Scenario Details** 

**Budget Year** 2025

Name

420 - Water Meter Replacement Program: Main

**Lock Status** 

Active

Unlocked

Yes

**Project Status** 

**CAO** Review

Account for purchasing new water meters to replace old meters.

Description Comments

Justification

35,000	50,000 42.86%	50,000	50,000	50,000	60,000	60,000	60,000	60,000	60,000
35,000	50,000	50,000	50,000	50,000	60,000	60,000	60,000	60,000	60,000
35,000	50,000	50,000	50,000	50,000	60,000	60,000	60,000	60,000	60,000
	42.86%	0.00%	0.00%	0.00%	20.00%	0.00%	0.00%	0.00%	0.00%
35,000	50,000	50,000	50,000	50,000	60,000	60,000	60,000	60,000	60,000
35,000	50,000	50,000	50,000	50,000	60,000	60,000	60,000	60,000	60,000
2025	2026	2027	2028	2029	2030	2031	2032	2033	2034
	35,000 <b>35,000</b>	35,000 50,000 35,000 50,000 42.86%	35,000 50,000 50,000 35,000 50,000 50,000 42.86% 0.00%	35,000 50,000 50,000 50,000 35,000 50,000 50,000 50,000 42.86% 0.00% 0.00%	35,000 50,000 50,000 50,000 50,000 35,000 50,000 50,000 50,000 50,000 42.86% 0.00% 0.00% 0.00%	35,000 50,000 50,000 50,000 50,000 60,000 35,000 50,000 50,000 50,000 50,000 60,000 42.86% 0.00% 0.00% 0.00% 20.00%	35,000 50,000 50,000 50,000 50,000 60,000 60,000 35,000 50,000 50,000 50,000 60,000 60,000 42.86% 0.00% 0.00% 0.00% 20.00% 0.00%	35,000 50,000 50,000 50,000 50,000 60,000 60,000 60,000 60,000 35,000 50,000 50,000 50,000 60,000 60,000 60,000 42.86% 0.00% 0.00% 0.00% 20.00% 0.00% 0.00%	35,000 50,000 50,000 50,000 50,000 60,000 60,000 60,000 60,000 60,000 35,000 50,000 50,000 50,000 60,000 60,000 60,000 60,000 42.86% 0.00% 0.00% 0.00% 20.00% 0.00% 0.00% 0.00%

2020

Year Identified

# **Project Summary**

#### 723 - Miscellaneous Water Equipment

Project Number723TitleMiscellaneous Water EquipmentLock StatusUnlocked

 Asset Type
 Pooled Equipment
 Department
 Water

 Start Date
 2025-01-01
 Completion Date
 2034-12-31

Manager Partner

Regions

**Description** Various equipment used for the Water department.

Justification This budget is used to purchase small equipment required throughout the year for the water department. Equipment includes pumps, hoses, main repair tools, etc.

Strategic Plan Build a safe, connected, caring and active community

**Theme** Foundational: Advance organizational capacity and effectiveness

**Scenario Details** 

**Budget Year** 2025 **Name** 723 - Miscellaneous Water Equipment: Main **Lock Status** Unlocked

Project Status CAO Review Yes

**Description** Account for purchasing small equipment used in the water distribution system.

Comments

Justification

Object	2025	2026	2027	2028	2029	2030	2031	2032	2033	2034
Funding Source										
460124 - TSFR FROM WATER	5,000	5,000	5,000	5,000	5,000	6,000	6,000	6,000	6,000	6,000
Total Funding Source	5,000	5,000	5,000	5,000	5,000	6,000	6,000	6,000	6,000	6,000
Percent Increase		0.00%	0.00%	0.00%	0.00%	20.00%	0.00%	0.00%	0.00%	0.00%
Expenditure										
620103 - SMALL EQUIP POOL	5,000	5,000	5,000	5,000	5,000	6,000	6,000	6,000	6,000	6,000
Total Expenditure	5,000	5,000	5,000	5,000	5,000	6,000	6,000	6,000	6,000	6,000
Percent Increase		0.00%	0.00%	0.00%	0.00%	20.00%	0.00%	0.00%	0.00%	0.00%
Net Total	_	-	-	-	-	-	-	-	-	

#### 743 - Water Meters - New Installation

**Project Number** 

743

Title

**Partner** 

Water Meters - New Installation

**Lock Status** 

Unlocked

Asset Type

Water Meters 2025-01-01

Department Water

Completion Date 2034-12-31

**Year Identified** 

2020

Manager Regions

**Start Date** 

Description

Water meters for new properties.

Justification

As development proceeds and new properties are built, they require a water meter. This budget is used to purchase the required meters to service these new residential, commercial

and industrial sites.

**Strategic Plan** 

Build a safe, connected, caring and active community

Theme

**Scenario Details** 

**Budget Year** 

2025

Name

743 - Water Meters - New Installation: Main

**Lock Status** 

Active

Unlocked

Yes

**Project Status** 

**CAO** Review

Account for purchasing water meters for new development.

Description Comments

Justification

Object	2025	2026	2027	2028	2029	2030	2031	2032	2033	2034
Funding Source										
460124 - TSFR FROM WATER	25,000	38,000	39,100	40,200	41,000	42,000	43,000	43,000	43,500	44,000
Total Funding Source	25,000	38,000	39,100	40,200	41,000	42,000	43,000	43,000	43,500	44,000
Percent Increase		52.00%	2.89%	2.81%	1.99%	2.44%	2.38%	0.00%	1.16%	1.15%
Expenditure										
635201 - WATER METERS-NEW	25,000	38,000	39,100	40,200	41,000	42,000	43,000	43,000	43,500	44,000
Total Expenditure	25,000	38,000	39,100	40,200	41,000	42,000	43,000	43,000	43,500	44,000
Percent Increase		52.00%	2.89%	2.81%	1.99%	2.44%	2.38%	0.00%	1.16%	1.15%
Net Total	-	-	-	-	-	-	-	-	-	

#### 1181 - New Wellandport Park & Shoreline Enhancements

Project Number 1181 Title New Wellandport Park & Shoreline Enhancements Lock Status Unlocked

**Asset Type** Land Improvement **Department** Parks

 Start Date
 2025-01-01
 Completion Date
 2030-12-31
 Year Identified
 2023

Manager Partner

Regions

**Description** New Wellandport Park, with a recreational focus "play in nature" theme.

**Justification** The 2025 funding is to complete the detailed design for the open space parkland between the existing Wellandport Community Centre/Library facility and the Welland River. The

redevelopment of this riverfront open space includes the following components: 1) Disc Golf; 2) Children's Play Area and Shade Structure; 3) Pickleball Courts; 4) Boat Launch with additional parking to accommodate vehicles with trailers; 5) Concrete Pad and Structure for canoe/kayak rentals and storage; 6) Fishing Platforms; 7) Habitat Creation to provide more recreational and community benefits; 8) Riparian and Shoreline Restoration; 9) Picnic Area; 10) Dock for canoe/kayak access; 11) Improved parking lot design for Community Centre; and 12) Driveway/Laneway improvements and access control features. Changing the setting of this wide open space will be a great way for children and adults alike to enjoy unstructured play, with the ultimate goal of empowering people of all ages to "Play in Nature". Construction funding is allocated in 2030; However, administration is currently seeking

funding opportunities to move the timing of construction forward for this project.

Strategic Plan Theme

BUILD - a safe, connected, caring, and active community

Object	2025	2026	2027	2028	2029	2030	2031	2032	2033	2034
Funding Source										
410410 - DC - 5% IN LIEU OF PARKLND	97,500	-	-	-	-	191,000	-	-	-	-
410414 - DC - PARKS AND RECREATION SERVICES	52,500	-	-	-	-	642,250	-	-	-	-
460105 - TSFR FROM CAPITAL	-	-	-	=	-	1,001,750	-	-	-	-
Total Funding Source	150,000	_	-	_	-	1,835,000	-	-	-	
Percent Increase		(100.00%)	0.00%	0.00%	0.00%	100.00%	(100.00%)	0.00%	0.00%	0.00%
Expenditure										
699990 - CAPITAL OBJECT TO BE ASSIGNED BY FINANCE DEPT	150,000	-	-	-	-	1,835,000	-	-	-	-
Total Expenditure	150,000	-	-	_	-	1,835,000	-	-	-	_
Percent Increase		(100.00%)	0.00%	0.00%	0.00%	100.00%	(100.00%)	0.00%	0.00%	0.00%
Net Total	_		-	_	_	_	-		-	

#### 138 - Miscellaneous Parks Equipment

**Project Number** 138

Title

**Partner** 

Miscellaneous Parks Equipment

**Lock Status** 

Unlocked

**Asset Type Start Date** 

2025-01-01

**Pooled Equipment** 

Department Parks **Completion Date** 

2034-12-31

Year Identified

2020

Manager Regions

Description

Miscellaneous parks equipment to be purchased for the Parks and Recreation department

Justification

The Recreation department has an annual capital allocation to purchase small equipment needed for the department. String trimmers, push mowers, chainsaws and other small

equipment is purchased through this budget on an as needed basis.

Strategic Plan

Theme

BUILD - A Safe, Connected, Caring and Active Community

**Scenario Details** 

**Budget Year Project Status**  2025

**CAO Review** 

Name

138 - Miscellaneous Parks Equipment: Main

**Lock Status** 

Active

Unlocked

Yes

Description

Miscellaneous recreation equipment to be purchased for the Parks & Recreation department.

Comments

Justification

	2025	2026	2027	2020	2020	2020	2024	2022	2022	2024
Object	2025	2026	2027	2028	2029	2030	2031	2032	2033	2034
Funding Source										
460109 - TSFR FROM EQUIPMENT	8,500	9,000	8,000	9,000	9,000	9,500	9,500	9,500	9,500	9,500
Total Funding Source	8,500	9,000	8,000	9,000	9,000	9,500	9,500	9,500	9,500	9,500
Percent Increase		5.88%	(11.11%)	12.50%	0.00%	5.56%	0.00%	0.00%	0.00%	0.00%
Expenditure										
620103 - SMALL EQUIP POOL	8,500	9,000	8,000	9,000	9,000	9,500	9,500	9,500	9,500	9,500
Total Expenditure	8,500	9,000	8,000	9,000	9,000	9,500	9,500	9,500	9,500	9,500
Percent Increase		5.88%	(11.11%)	12.50%	0.00%	5.56%	0.00%	0.00%	0.00%	0.00%
Net Total	-	-	-	_	-	_	-	-	-	

#### 1159 - Miscellaneous Recreation Program Equipment

**Project Number** 

1159

Title

**Partner** 

Miscellaneous Recreation Program Equipment

**Lock Status** 

Unlocked

**Asset Type** Pooled Equipment

2025-01-01

Department

**Completion Date** 

**Recreation Programs** 

2034-12-31

Main

Year Identified

2023

Manager

**Start Date** 

Regions

Description

Gymnasium and program equipment

Justification

Replacement of gymnasium and program equipment. Examples could be, but not limited to, things like volleyball nets and poles, basketball replacements, and pickleball equipment.

Strategic Plan

BUILD - A Safe, Connected, Caring and Active Community

Theme

**Scenario Details** 

2025 **Budget Year** 

Name

1159 - Miscellaneous Recreation Program Equipment: Lock Status

Unlocked

**Project Status** 

Description

Comments

**Justification** 

**CAO Review** 

Active

Yes

Object	2025	2026	2027	2028	2029	2030	2031	2032	2033	2034
Funding Source										
460105 - TSFR FROM CAPITAL	5,000	5,000	5,000	5,000	10,000	5,000	5,000	5,000	5,000	5,000
Total Funding Source	5,000	5,000	5,000	5,000	10,000	5,000	5,000	5,000	5,000	5,000
Percent Increase		0.00%	0.00%	0.00%	100.00%	(50.00%)	0.00%	0.00%	0.00%	0.00%
Expenditure										
620103 - SMALL EQUIP POOL	5,000	5,000	5,000	5,000	10,000	5,000	5,000	5,000	5,000	5,000
Total Expenditure	5,000	5,000	5,000	5,000	10,000	5,000	5,000	5,000	5,000	5,000
Percent Increase		0.00%	0.00%	0.00%	100.00%	(50.00%)	0.00%	0.00%	0.00%	0.00%
Net Total		-	-	-	-	-	-	-	_	

Active

Unlocked

Yes

# **Project Summary**

1004 - Non Network Replacement Computers - Library Branches

Project Number1004TitleNon Network Replacement Computers - LibraryLock Status

Branches

Asset Type Pooled IT Hardware Department Libraries

Start Date 2025-01-01 Completion Date 2034-12-31 Year Identified 2021

Manager Partner

Regions

**Description** Regular computer/hardware replacement of non-networked resources.

**Justification** Replace IT resources utilized by the public on a regular basis for efficiency and effective operation.

**Strategic Plan** CHAMPION - Strategic and Responsible Growth

Theme

**Scenario Details** 

**Budget Year** 2025 **Name** 1004 - Non Network Replacement Computers - **Lock Status** Unlocked

Library Branches: Main

**Project Status** CAO Review

Description Comments

Justification

Object	2025	2026	2027	2028	2029	2030	2031	2032	2033	2034
Funding Source										
460115 - TSFR FROM LIBRARY	3,000	6,000	6,300	8,400	9,000	7,100	10,200	10,700	7,600	12,000
Total Funding Source	3,000	6,000	6,300	8,400	9,000	7,100	10,200	10,700	7,600	12,000
Percent Increase		100.00%	5.00%	33.33%	7.14%	(21.11%)	43.66%	4.90%	(28.97%)	57.89%
Expenditure										
620106 - IT HARDWARE POOL	3,000	6,000	6,300	8,400	9,000	7,100	10,200	10,700	7,600	12,000
Total Expenditure	3,000	6,000	6,300	8,400	9,000	7,100	10,200	10,700	7,600	12,000
Percent Increase		100.00%	5.00%	33.33%	7.14%	(21.11%)	43.66%	4.90%	(28.97%)	57.89%
Net Total	-	-	_	-	-	-	-		_	

1077 - Revitalization of Caistorville Branch

**Project Number** 1077

Title

Partner

Revitalization of Caistorville Branch

**Lock Status** 

Unlocked

Asset Type **Start Date** 

**R&M** Interior 2025-01-01

Department **Completion Date** 

Libraries 2025-12-31

**Year Identified** 

2022

Manager Regions

Replace flooring, paint walls, update washroom and kitchen facilities, staff workspaces and circulation desk. Upgrade shelving so it is movable for more functionality. Repair sidewalk Description

and outside of facility.

Justification

This project is slated for 2025. By this time an entire generation will have used this library. While some of the furnishings have been replaced it will be time to renew its interior.

Strategic Plan

ADVANCE - Organizational Capacity and Effectiveness

Theme

**Scenario Details** 

**Budget Year Project Status**  2025

**CAO Review** 

Name

1077 - Revitalization of Caistorville Branch: Main

**Lock Status** 

Unlocked

Active

Yes

Description

Comments

**Justification** 

Object	2025	2026	2027	2028	2029	2030	2031	2032	2033	2034
Funding Source										
460115 - TSFR FROM LIBRARY	100,000	-	-	-	-	-	-	-	-	_
Total Funding Source	100,000	-	-	-	-	-	-	-	-	-
Percent Increase		(100.00%)	0.00%	0.00%	0.00%	0.00%	0.00%	0.00%	0.00%	0.00%
Expenditure										
699990 - CAPITAL OBJECT TO BE ASSIGNED BY FINANCE DEPT	100,000	-	-	-	-	-	-	-	-	-
Total Expenditure	100,000	-	_	_	-	_	-	-	-	-
Percent Increase		(100.00%)	0.00%	0.00%	0.00%	0.00%	0.00%	0.00%	0.00%	0.00%
Net Total	-	-	-	-	-	-	-	-	-	

#### 1171 - Library Furniture Replacement

**Project Number** 1171

Title

**Partner** 

Library Furniture Replacement

**Lock Status** 

Unlocked

Asset Type **Start Date** 

Library Equipment 2025-01-01

Department **Completion Date** 

Libraries 2034-12-31

Year Identified

2023

Manager Regions

Description

Replace Library furniture that has become damaged from increased public use; purchase new furniture that better suits the needs of Library users and staff.

Justification

With an increase in Library use, public furniture becomes worn out and damaged. Over time, some furniture becomes outdated and does not suit the needs of the Library. This

furniture needs to be replaced in order to maintain our spaces.

Strategic Plan

Theme

ADVANCE - Organizational Capacity and Effectiveness

**Scenario Details** 

**Budget Year Project Status**  2025

**CAO Review** 

Name

1171 - Library Furniture Replacement: Main

**Lock Status** 

Unlocked

Active

Yes

Description

Comments

Justification

Object	2025	2026	2027	2028	2029	2030	2031	2032	2033	2034
Funding Source										
460115 - TSFR FROM LIBRARY	6,100	6,200	6,350	6,500	6,600	6,750	6,900	7,000	7,100	7,200
Total Funding Source	6,100	6,200	6,350	6,500	6,600	6,750	6,900	7,000	7,100	7,200
Percent Increase		1.64%	2.42%	2.36%	1.54%	2.27%	2.22%	1.45%	1.43%	1.41%
Expenditure										
620209 - OFFICE FURNITURE	6,100	6,200	6,350	6,500	6,600	6,750	6,900	7,000	7,100	7,200
Total Expenditure	6,100	6,200	6,350	6,500	6,600	6,750	6,900	7,000	7,100	7,200
Percent Increase		1.64%	2.42%	2.36%	1.54%	2.27%	2.22%	1.45%	1.43%	1.41%
Net Total	_	-	-	-	-	-	-	-	-	

#### 1173 - Addition to Makerspace

**Project Number** 1173

Library Equipment

Title

**Partner** 

Addition to Makerspace

**Lock Status** 

Unlocked

**Asset Type Start Date** 

2025-01-01

Department **Completion Date** 

Libraries

2027-12-31

Year Identified

2023

Manager Regions

Description

Additions to the MakerSpace, including 3D scanners, go pros, engraver and digital art tablets.

Justification

Maker equipment gives library users the chance to use equipment such as 3D printers, vinyl cutters, building kits, robotics, sewing machines, tools and computers to help develop

STEAM (science, technology, engineering, art, math) skills, this equipment can be supplemented with equipment such as 3D scanners, go pros, engraver and digital art tablets.

Strategic Plan

Theme

Champion strategic and responsible growth

**Scenario Details** 

**Budget Year Project Status**  2025 **CAO Review**  Name

1173 - Addition to Makerspace: Main

**Lock Status** 

Unlocked

Active

Yes

Description Comments

Justification

Object	2025	2026	2027	2028	2029	2030	2031	2032	2033	2034
Funding Source										
410409 - DC - LIBRARY	10,000	_	10,000	_	_	-	-	_	-	-
Total Funding Source	10,000	_	10,000	_	-	-	-	_	-	_
Percent Increase		(100.00%)	100.00%	(100.00%)	0.00%	0.00%	0.00%	0.00%	0.00%	0.00%
Expenditure										
699990 - CAPITAL OBJECT TO BE ASSIGNED BY FINANCE DEPT	10,000	-	10,000	-	-	-	-	-	-	-
Total Expenditure	10,000	-	10,000	_	-	_	-	-	-	_
Percent Increase		(100.00%)	100.00%	(100.00%)	0.00%	0.00%	0.00%	0.00%	0.00%	0.00%
Net Total	-	-	-	-	-	-	-	-	-	

775 - Addition to Audio Visual Collection - All Library Branches

Project Number 775 Title Addition to Audio Visual Collection - All Library Lock Status Unlocked

Branches

Asset Type Audio Books and DVDs Department Libraries

Start Date 2025-01-01 Completion Date 2034-12-31 Year Identified 2020

Manager Partner

Regions

DescriptionElectronic materials for library circulating collectionJustificationNeeded to maintain our current AV collection.

**Strategic Plan** Champion Strategic and Responsible Growth **Theme** 

**Scenario Details** 

**Budget Year** 2025 **Name** 775 - Addition to Audio Visual Collection - All Library **Lock Status** Unlocked

Branches: Main

Project Status CAO Review Active Yes

Description
Comments
Justification

Object	2025	2026	2027	2028	2029	2030	2031	2032	2033	2034
Funding Source										
410409 - DC - LIBRARY	15,600	15,900	16,250	16,600	16,700	16,700	16,700	16,700	16,700	-
460115 - TSFR FROM LIBRARY	_	-	-	_	200	500	900	1,200	1,600	18,700
Total Funding Source	15,600	15,900	16,250	16,600	16,900	17,200	17,600	17,900	18,300	18,700
Percent Increase		1.92%	2.20%	2.15%	1.81%	1.78%	2.33%	1.70%	2.23%	2.19%
Expenditure										
620101 - AUDIO BOOKS AND DVDS	15,600	15,900	16,250	16,600	16,900	17,200	17,600	17,900	18,300	18,700
Total Expenditure	15,600	15,900	16,250	16,600	16,900	17,200	17,600	17,900	18,300	18,700
Percent Increase		1.92%	2.20%	2.15%	1.81%	1.78%	2.33%	1.70%	2.23%	2.19%
Net Total	-	_	-	_	-	_	-	-	_	_

776 - Addition to Printed Collection - Smithville Library Branch

Project Number 776 Title Addition to Printed Collection - Smithville Library Lock Status Unlocked

Books Printed **Department** Libraries

Start Date 2025-01-01 Completion Date 2034-12-31 Year Identified 2020

Manager Partner

Regions

**Description**Printed materials for the library's circulating collection**Justification**Needed to maintain our current print collection

**Strategic Plan** Champion Strategic and Responsible Growth

Theme

**Asset Type** 

Scenario Details

Budget Year2025Name776 - Addition to Printed Collection - SmithvilleLock StatusUnlocked

Library Branch: Main

Project Status CAO Review Yes

Description
Comments
Justification

Object	2025	2026	2027	2028	2029	2030	2031	2032	2033	2034
Funding Source										
410409 - DC - LIBRARY	17,600	18,500	19,500	20,500	21,200	21,850	21,850	21,850	21,850	-
460115 - TSFR FROM LIBRARY	600	600	600	600	1,000	1,450	2,650	3,850	5,150	28,400
Total Funding Source	18,200	19,100	20,100	21,100	22,200	23,300	24,500	25,700	27,000	28,400
Percent Increase		4.95%	5.24%	4.98%	5.21%	4.95%	5.15%	4.90%	5.06%	5.19%
Expenditure										
620102 - BOOKS PRINTED	18,200	19,100	20,100	21,100	22,200	23,300	24,500	25,700	27,000	28,400
Total Expenditure	18,200	19,100	20,100	21,100	22,200	23,300	24,500	25,700	27,000	28,400
Percent Increase		4.95%	5.24%	4.98%	5.21%	4.95%	5.15%	4.90%	5.06%	5.19%
- Net Total	_	_		_	_	_	_		_	_

#### 777 - Replacement Computers - Library Branches

**Project Number** 777

Title

**Partner** 

Replacement Computers - Library Branches

**Lock Status** 

Unlocked

Asset Type Start Date Pooled IT Hardware 2025-01-01

Department
Completion Date

Libraries 2034-12-31

Year Identified

2025

Manager Regions

Regions Description

System hardware upgrades to Windows 11. Windows 10 is EOS (End of Support) in October 2025, and upgrades to Windows 11 are imperative

Justification

Budget for IT replacement of network computers throughout Township IT department. New circulation computers will allow our staff to work more efficiently with our library members and our staff with their day to day work loads. The upgraded operating system will allow for better security. All staff will then be working with the same operating systems regardless of

location or computer used which in itself will be a benefit.

Strategic Plan Theme ADVANCE - Organizational Capacity and Effectiveness

**Scenario Details** 

**Budget Year** 

2025

**CAO Review** 

Name

777 - Replacement Computers - Library Branches:

Lock Status

Unlocked

**Project Status** 

Description

Comments

Justification

Main

Active

Yes

1 Tojece i orecuse										
Object	2025	2026	2027	2028	2029	2030	2031	2032	2033	2034
Funding Source										
460115 - TSFR FROM LIBRARY	12,000	4,500	5,800	5,800	5,800	5,800	5,800	5,800	5,800	5,800
Total Funding Source	12,000	4,500	5,800	5,800	5,800	5,800	5,800	5,800	5,800	5,800
Percent Increase		(62.50%)	28.89%	0.00%	0.00%	0.00%	0.00%	0.00%	0.00%	0.00%
Expenditure										
620106 - IT HARDWARE POOL	12,000	4,500	5,800	5,800	5,800	5,800	5,800	5,800	5,800	5,800
Total Expenditure	12,000	4,500	5,800	5,800	5,800	5,800	5,800	5,800	5,800	5,800
Percent Increase		(62.50%)	28.89%	0.00%	0.00%	0.00%	0.00%	0.00%	0.00%	0.00%
Net Total	_			_	-	_	-	_	_	

779 - Addition to Printed Collection - Caistorville Library Branch

Project Number 779 Title Addition to Printed Collection - Caistorville Library Lock Status Unlocked

Branch

Asset Type Books Printed Department Libraries

Start Date 2025-01-01 Completion Date 2034-12-31 Year Identified 2020

Manager Partner

Regions

**Description** Printed materials for the library's circulating collection

Justification Needed to maintain our current print collection

**Strategic Plan** Champion Strategic and Responsible Growth **Theme** 

**Scenario Details** 

**Budget Year** 2025 **Name** 779 - Addition to Printed Collection - Caistorville **Lock Status** Unlocked

Library Branch: Main

Project StatusCAO ReviewActiveYes

Description
Comments
Justification

Object	2025	2026	2027	2028	2029	2030	2031	2032	2033	2034
Funding Source										
410409 - DC - LIBRARY	9,400	9,900	10,190	10,190	10,190	10,190	10,190	10,190	10,190	-
420401 - DONATIONS	_	_	510	1,010	1,000	_	_	_	-	-
460115 - TSFR FROM LIBRARY	300	300	-	_	610	2,210	2,810	3,510	4,210	15,100
Total Funding Source	9,700	10,200	10,700	11,200	11,800	12,400	13,000	13,700	14,400	15,100
Percent Increase		5.15%	4.90%	4.67%	5.36%	5.08%	4.84%	5.38%	5.11%	4.86%
Expenditure										
620102 - BOOKS PRINTED	9,700	10,200	10,700	11,200	11,800	12,400	13,000	13,700	14,400	15,100
Total Expenditure	9,700	10,200	10,700	11,200	11,800	12,400	13,000	13,700	14,400	15,100
Percent Increase		5.15%	4.90%	4.67%	5.36%	5.08%	4.84%	5.38%	5.11%	4.86%
Net Total	-	-	-	-	-	-	-	-	_	

780 - Addition to Printed Collection - Wellandport Library Branch

Project Number 780 Title Addition to Printed Collection - Wellandport Library Lock Status Unlocked

Branch

Asset Type Books Printed Department Libraries

Start Date 2025-01-01 Completion Date 2034-12-31 Year Identified 2020

Manager Partner

Regions

DescriptionPrinted materials for the library's circulating collectionJustificationNeeded to maintain our current print collection

**Strategic Plan** Champion Strategic and Responsible Growth

Theme

**Scenario Details** 

**Budget Year** 2025 **Name** 780 - Addition to Printed Collection - Wellandport **Lock Status** Unlocked

Library Branch: Main

Project StatusCAO ReviewActiveYes

Description
Comments
Justification

Object	2025	2026	2027	2028	2029	2030	2031	2032	2033	2034
Funding Source										
410409 - DC - LIBRARY	11,700	12,300	12,300	12,270	12,200	12,300	12,200	12,690	12,690	_
460115 - TSFR FROM LIBRARY	400	400	1,000	1,730	2,500	3,100	4,000	4,310	5,110	18,700
Total Funding Source	12,100	12,700	13,300	14,000	14,700	15,400	16,200	17,000	17,800	18,700
Percent Increase		4.96%	4.72%	5.26%	5.00%	4.76%	5.19%	4.94%	4.71%	5.06%
Expenditure										
620102 - BOOKS PRINTED	12,100	12,700	13,300	14,000	14,700	15,400	16,200	17,000	17,800	18,700
Total Expenditure	12,100	12,700	13,300	14,000	14,700	15,400	16,200	17,000	17,800	18,700
Percent Increase		4.96%	4.72%	5.26%	5.00%	4.76%	5.19%	4.94%	4.71%	5.06%
Net Total	_	=	_	=	=	_	-	_	=	

#### 1213 - Affordable Housing Community Improvement Plan

**Project Number** 1213

Title

Affordable Housing Community Improvement Plan

**Lock Status** 

Unlocked

**Asset Type** Operating Study Department

Planning & Heritage

2023

**Start Date** Manager

2025-01-01

Completion Date **Partner** 

2025-12-31

Year Identified

Regions

Description

This budget item will cover the cost of hiring a consultant to assist the Township to create a CIP to stimulate and promote the creation and longevity of affordable housing in the

Township of West Lincoln.

**Justification** 

An Affordable Housing Community Improvement Plan is an appropriate tool to assist the development community create affordable housing. The Province has now defined what is considered to be affordable. However the cost of environmental clean up, permit fees, planning application fees and other costs can only be waived by virtue of a CIP. In order to

achieve affordable housing, incentives of this nature are still being requested by some members of the development community.

The Affordable Housing Community Improvement Plan will aim to establish a new housing partnership with multiple providers to address the Township's needs for affordable housing.

Once established, the Affordable Housing CIP will offer financial incentives to private property owners and non-profit housing providers who wish to build affordable housing in West

Lincoln. This will also benefit the Township in helping to get closer to meeting its housing growth target.

Strategic Plan

BUILD - A Safe, Connected, Caring and Active Community

Theme

**Scenario Details** 

**Budget Year** 2025 Name

1213 - Affordable Housing Community Improvement

**Lock Status** 

Active

Unlocked

**Project Status CAO** Review

Yes

Description Comments

**Project Forecast** 

2025	2026	2027	2028	2029	2030	2031	2032	2033	2034
15,000	_	-	_	-	_	_	_	-	-
15,000	_	_	-	_	_	_	-	-	-
	(100.00%)	0.00%	0.00%	0.00%	0.00%	0.00%	0.00%	0.00%	0.00%
15,000	-	-	-	-	-	-	-	-	-
15,000	-	-	-	-	-	-	-	-	-
	(100.00%)	0.00%	0.00%	0.00%	0.00%	0.00%	0.00%	0.00%	0.00%
_	-	-	Page <sup>-</sup> 111	of 186	-	-	-	-	_
	15,000 15,000	15,000 - 15,000 - (100.00%)  15,000 - 15,000 -	15,000 15,000 (100.00%) 0.00%  15,000 15,000	15,000	15,000	15,000 15,000	15,000 15,000	15,000 15,000	15,000 15,000

Plan: Main

1221 - Trees for All

**Project Number** 

1221

Title

Trees for All

2027-12-31

**Lock Status** 

Unlocked

**Asset Type Start Date** 

**Operating Program** 2025-01-01

Department

**Partner** 

**Completion Date** 

Planning & Heritage

Year Identified

2025

Manager Regions

Description

Funding for public and private planting through the NPCA led initiative "Trees for All".

Justification

In 2023, the Niagara Peninsula Conservation Authority (NPCA) undertook a survey which identified 98 private land sites in West Lincoln representing about 320 acres of plantable area

and with a total capacity of over 148,000 trees in the Township over the next five years.

The total capacity is an expression of interest which even the Conservation Authority is not able to achieve. Initially this project seemed to be too costly for the Township to actively support. However, recent funding sources available to the NPCA (Trees Canada and Forests Ontario) have reduced prices. Depending on tree type (bareroot stock or potted stock) a first allocation of \$10,000 could see between 1000 and 1500 trees planted in West Lincoln in 2025. This will be a multi year project and Administration recommends \$10,000 for 2025,

2026 & 2027. NPCA Staff administer the program with assistance from Township staff in locating the trees.

Strategic Plan **Theme** 

Champion Strategic & Responsible Growth

**Scenario Details** 

**Budget Year Project Status**  2025 **CAO** Review Name

1221 - Trees for All: Main

**Lock Status** 

Unlocked

Active

Yes

Description Comments

Object	2025	2026	2027	2028	2029	2030	2031	2032	2033	2034
Funding Source										
460105 - TSFR FROM CAPITAL	10,000	10,000	10,000	-	-	-	-	-	-	_
Total Funding Source	10,000	10,000	10,000	-	-	-	-	-	-	-
Percent Increase		0.00%	0.00%	(100.00%)	0.00%	0.00%	0.00%	0.00%	0.00%	0.00%
Expenditure  520699 - SPECIAL PROJECT  OBJECT TO BE ASSIGNED BY	10,000	10,000	10,000	_	_	_	_	_	_	_
FINANCE DEPT	10,000	10,000	10,000							
Total Expenditure	10,000	10,000	10,000	-	-	_	-	_	-	_
Percent Increase		0.00%	0.00%	(100.00%)	0.00%	0.00%	0.00%	0.00%	0.00%	0.00%
Net Total	-	-	-	-	-	-	-	-	-	_

188 - Official Plan Update

**Project Number** 

188

Title

Official Plan Update

**Lock Status** 

Unlocked

**Asset Type** Official Plan 2025-01-01 **Start Date** 

Department **Completion Date** 

**Partner** 

Planning & Heritage

2031-12-31

Year Identified

2020

Manager

Regions

Update of Township of West Lincoln Official Plan to align with the new Regional Official Plan and Provincial Planning Statement

Description Justification

The Region of Niagara Official Plan was recently completed in 2022 and as a result the Township of West Lincoln is required to update our official Plan to align with Regional policy. The Official Plan update will also align the Township's Official Plan with the new Provincial Planning Statement, 2024 and a significant number of other changes in Planning legislation that have occurred over the past 10 years since the Official Plan was last updated. This project will focus on updates to the Township's Agricultural Policies and Urban Development

Policies recently added through Official Plan Amendment 63.

Strategic Plan

Strategic, Responsible Growth

Theme

**Scenario Details** 

**Budget Year Project Status**  2025 **CAO** Review Name

188 - Official Plan Update: Main

**Lock Status** 

Unlocked

Active

Yes

Comments Justification

Description

Object	2025	2026	2027	2028	2029	2030	2031	2032	2033	2034
Funding Source										
410402 - DC - GROWTH STUDIES	57,370	-	-	-	-	-	50,625	-	-	-
460116 - TSFR FROM PLANNING	27,630	-	-	-	-	-	24,375	-	-	_
Total Funding Source	85,000	-	-	-	-	_	75,000	-	-	-
Percent Increase		(100.00%)	0.00%	0.00%	0.00%	0.00%	100.00%	(100.00%)	0.00%	0.00%
Expenditure										
520623 - OFFICIAL PLAN UPDATE	85,000	-	-	-	-	-	75,000	-	-	-
Total Expenditure	85,000	_	-	-	-	-	75,000	-	-	_
Percent Increase		(100.00%)	0.00%	0.00%	0.00%	0.00%	100.00%	(100.00%)	0.00%	0.00%
Net Total	_		_		_		_	_	_	_

	2025	2026	2027	2028	2029	2030	2031	2032	2033	2034	Total
410402 - DC - GROWTH STUDIES	88,870	92,000	101,500	175,000	266,200	27,900	73,125	-		-	824,595
938 - Corporate Strategic Plan	- 1	-	22,500		-	-	22,500	-	-	-	45,000
1124 - Organizational Staffing Review	-	22,500	-	-	-	-	-	-	-	-	22,500
1267 - Growth Fiscal Impact Study	31,500	-	-	-	-	-	-	-	-	-	31,500
177 - Development Charge Study	-	-	-	85,000	-	-	-	-	-	-	85,000
666 - Transportation Master Plan	-	-	-	-	60,000	-	-	-	-	-	60,000
1264 - Sanitary Sewer Masterplan update	-	-	-	-	56,200	-	-	-	-	-	56,200
1265 - Water Master Plan Update	-	-	-	-	75,000	-	-	-	-	-	75,000
1266 - West Lincoln Parks, Recreation, Library Master Plan	-	-		-	75,000	-	-	-	-	-	75,000
175 - Economic Development Master Plan - Industrial Park		-	54,000	-	-	-		-	-	-	54,000
188 - Official Plan Update	57,370	-	-	- 00.000	-	-	50,625	-	-	-	107,995
453 - Municipal Comprehensive Review	-	15,500	-	90,000	-	-	-	-	-	-	90,000 15,500
455 - Smithville and Township Trails and Corridors Master Plan  1057 - Agriculture/Agri-Tourism Opportunities/Climate Impact Assessment/Agricultural CIP	-	15,500	-	-	-	27,900	-	-	-	-	27,900
1242 - Urban Forestry Strategy			25.000		-	27,900	-	-		-	25,000
1263 - Infill and Intensification Strategy	-	54.000	25,000			-					54,000
410403 - DC - PROTECTION	90,000	75,000	100,000	-	-	-	_	_	-	-	265,000
403 - New Aerial Truck	-		50,000	-	-	-	-	-		-	50,000
919 - Fire Protection Master Plan	-	75,000	- 30,000			-				-	75,000
1120 - Station 2 SBCA Cylinder Compressor and Filling Station	90.000	75,000				_	-	-		-	90.000
1219 - SCBA Washer	-		50.000	-	_	_	_	_	_	-	50,000
410404 - DC - ROADS	300,000	653,400	17,148,500		5,500,000	1,072,000	3,607,800	-	10,363,900	13,650,000	52,295,600
609 - Sidewalk Tractor and Attachment - Addition to Fleet	-	-	170,000	-	-	-	-	-	-	- 1	170,000
610 - Grade All 4x4- Excavator for ditches and tree trimming - Addition to Fleet	-	-	-	-	-	60,000	-	-	-	-	60,000
655 - PW Ops Centre - New PWs Yard	-	150,000	-	-	5,500,000	-	-	-	-	-	5,650,000
602 - Spring Creek Rd Extension - From Hornak Rd to SG Rd 5	300,000	-	-	-	-	-	-	-	-	-	300,000
1166 - South Grimsby Rd 5 - Reconstruction/Urbanization From: RR20 To: Spring Creek Rd.		-	4,900,000	-	-	-	-	-	-	-	4,900,000
1215 - Spring Creek Rd Extension-From SG Rd 5 to SG Rd 6	-	500,000	5,000,000	-	-	-	-	-	-	-	5,500,000
1253 - Spring Creek Rd Extension (TWL-Road-01) South Grimsby Road 6 ROW to New Western Link	-	-	7,000,000	-	-	-	-	-	-	-	7,000,000
1254 - South Grimsby Rd 5 (TWL-Road-08), Young St to New Northerly Collector	-	-	-	-	-	-	-	-	3,150,000	-	3,150,000
1255 - South Grimsby Rd 5 (TWL-Road-09), New Northerly Collector to Spring Creek Road	-	-	-	-	-	-	3,150,000	-	-	-	3,150,000
1256 - Industrial Park Road (TWL-Road-14), Young Street to New Northerly Collector	-	-	-	-	-	-	-	-	-	3,150,000	3,150,000
1257 - Industrial Park Road (TWL-Road-16), New Easterly Link to RR20	-	-	-	-	-	-	-	-	7,000,000	-	7,000,000
1258 - Young Street (TWL-Road-23), RR14 to South Grimsby Rd 2	-	-	- 70.500	-	-	-	-	-	-	10,500,000	10,500,000
281 - RR 63 Canborough Rd Sidewalk - From: House # 5103 To: House # 5065 - 250m	-	-	78,500	-	-	-	7 000	-		-	78,500
284 - McMurchie Ln Sidewalk - From: Griffin St. To: End - 60m	-	3,400	-	-	-	-	7,800			-	7,800 3,400
601 - Spring Creek Rd Sidewalk - From: Regional Rd 14 To: Hornak Rd 1259 - Intersection Improvement South Grimsby Rd 5 & Spring Creek Rd (TWL-Junction 02)	-	3,400			-	-	450.000				450.000
1260 - RR14 Townline Rd Sidewalk; Canbourough Street to South Grimsby Rd 6	-				-	-	450,000	-	213,900	-	213,900
1261 - RR14 Thirty Road Sidewalks; Young Street to RR20						920.000	-	-	213,900	-	920,000
1262 - RR20 West Street Sidewalks; South Grimsby Rd 5 to S Grimsby Rd 6 Roundabout	-					92,000			-	-	92,000
410405 - DC - WW	167,200	-	62,000	50,000	62,000	32,000	62,000	3,500,000	660,600	-	4,563,800
374 - Pollution Control Plan - CSO Study - Extraneous Flow Reduction Program	,200	_	-	50,000		-	-	-	50,000	_	100,000
430 - Urban Boundary Expansion - WW-SL-004B - Wastewater Servicing (Stage 3A)	105,200		-	-	_	_	_	_	548,600	_	653,800
500 - Inflow & Infiltration Reduction Program	62,000	_	62,000	_	62,000	_	62,000	_	62,000	_	310,000
1161 - Urban Boundary Expansion - WW-SL-002 Wastewater Servicing (Stage 1)	-	_	-	-	-	_	-	1,600,000	-	_	1,600,000
1162 - Urban Boundary Expansion - WW-SL-003 Wastewater Servicing (Stage 2)	-	-	-	-	-	-	-	1,900,000	-	-	1,900,000
410407 - DC - WATER	-	-	1,550,800	-	-	-	-	-	-	-	1,550,800
679 - South Grimsby Rd 5 Water Main - From: Northridge Dr To: HWY 20	-	-	171,000	-	-	-	-	-	-	-	171,000
682 - St, Catherines St, Water Main - From: Industrial Park Rd To: Frank St		-	400,000	-	-	-	-	-	-	-	400,000
683 - Frank Street Water Main - From: RR20 To: RR14	-	-	60,000	-	-	-	-	-	-	-	60,000
684 - Griffin St. N Water Main - From: Griffin Street to McMurchie Lane	-	-	50,000	-	-	-	-	-	-	-	50,000
927 - Industrial Park Rd Water Main - From: Pearson Rd to New Urban Boundary	-	-	800,000	-	-	-	-	-	-	-	800,000
1275 - AMI Gateway Antennas	-	-	69,800	-	-	-	-	-	-	-	69,800
410409 - DC - LIBRARY	64,300	56,600	78,240	79,700	73,730	96,380	70,440	61,430	61,430	7,600	649,850
588 - Radio Frequency Identification	-	-	-	11,400	7,600	-	-	-	-	-	19,000
590 - Automated Sorter	-		-	-	4,700	-	-			-	4,700
775 - Addition to Audio Visual Collection - All Library Branches	15,600	15,900	16,250	16,600	16,700	16,700	16,700	16,700	16,700	-	147,850
776 - Addition to Printed Collection - Smithville Library Branch	17,600	18,500	19,500	20,500	21,200	21,850	21,850	21,850	21,850	-	184,700
779 - Addition to Printed Collection - Caistorville Library Branch	9,400	9,900	10,190	10,190	10,190	10,190	10,190	10,190	10,190	-	90,630
780 - Addition to Printed Collection - Wellandport Library Branch	11,700	12,300	12,300	12,270	12,200	12,300	12,200	12,690	12,690	-	110,650
1069 - Library Strategic Planning	-	-	10,000	7.000	-	-	-	-	-	-	10,000
1155 - Caistor Library Outside Improvements	-		-	7,600	-	- 24 200	-	-	-	-	7,600
1168 - Bookmobile	-			1,140	1.140	34,200	-				34,200
1170 - StoryWalks	10,000	-	10,000	1,140	1,140	1,140	-	-	-	-	3,420 20,000
1173 - Addition to Makerspace 1268 - Book Vending Machine	10,000	-	10,000	-	-	-	9,500	-	-	-	9,500
1269 - Smithville Library Outside Improvement - Meeting Places	-	<del>-</del>		-	-	-	9,500	-	<u> </u>	7,600	7,600
410410-5% IN LIEU OF PARKLAND	97,500	-	110,000	-	137,200	191,000	-	-		7,600	535,700
TIOTIO-ON IN EICO OF I MINICAND	31,500		1 10,000	_	137,200	101,000	•	•		•	333,700

	2025	2026	2027	2028	2029	2030	2031	2032	2033	2034	Total
147 - Leisureplex - New soccer field	-	-	-	-	137,200	-	-	-	-	-	137,200
1181 - New Wellandport Park & Shoreline Enhancements	97,500	-	-	-	-	191,000	-	-	-	-	288,500
1156 - Abingdon Ball Diamond Building 410414 - DC - PARKS AND RECREATION SERVICES	52,500	180,000	110,000 <b>180.000</b>	-	62.800	642,250	-	-	-	-	110,000 <b>1,117,550</b>
147 - Leisureplex - New soccer field	32,300	-	100,000	-	62,800	-	-	-	-		62,800
934 - Station Meadows Playground	-	-	180,000	-	-	-	-	-	-	-	180,000
935 - Thrive Development - Playground Equipment	-	180,000	-	-	-	-	-	-	-	-	180,000
1181 - New Wellandport Park & Shoreline Enhancements	52,500	-	-	-	-	642,250	-	-	-	-	694,750
415101 - FEDERAL GRANTS  976 - St. Ann's Road Reconstruction - From: Twenty Mile Rd to RR 20	<b>1,999,375</b> 1,574,375	-	-	-	-	-	-	-	-	-	<b>1,999,375</b> 1,574,375
14 - TWL-ID-B46 St. Ann's Bridge, 0.2 km South of Twenty Mile Rd.	325,000	-	-	-	-	-	-	-	-	-	325,000
1036 - St. Ann's Road Reconstruction - Sidewalk Portion	100,000	-	-	-	-	-	-	-	-	-	100,000
415102 - CCBF	550,000	590,000	350,000	700,000	500,000	400,000	500,000	450,000	550,000	500,000	5,090,000
258 - Edward Ct, Leslie Ct, & Margaret St. Resurfacing	-	-	-	-	500,000	-	-	-	-	-	500,000
261 - Erie Ave, Morgan Ave., College St., & McMurchie Ln Resurfacing	-	-	-	-	-	400,000	125,000	-	-	-	125,000
1016 - 2030 - Various Roads (Surface Treatment) TBD from Latest Pavement Management System 1114 - 2032 - Various Roads (Hot Mix) TBD from Latest Pavement Management System	-	-	-	-	-	400,000	-	450,000	-	-	400,000 450,000
1172 - 2033 - Various Roads (Hot Mix) TBD from Latest Pavement Management System	<u> </u>	-	-	-	-	-	-	-	550,000		550,000
1185 - Silverdale Road Resurfacing; from Twenty Mile Rd to Regional Road 20	550,000	-	-	-	-	-	-	-	-	-	550,000
1237 - 2034 - Various Roads - TBD from Pavement Management System	-	-	-	-	-	-	-	-	-	500,000	500,000
1047 - St. Catharines St Sidewalk Replacement: From Frank St. to Industrial Park Rd.	-	-	110,000	-	-	-	-	-	-	-	110,000
1246 - Oakdale Storm Water Management Pond 1247 - Attema Storm Water Management Pond	-	590,000	240,000	-	-	-	-	-	-	-	590,000 240,000
1248 - Streamside Storm Water Management Pond	-	-	240,000	700.000	-	-					700,000
1249 - Sheridan Storm Water Management Pond	-	-	-	-	-	-	375,000	-	-	-	375,000
415201 - PROVINCIAL GRANTS	1,332,783	-	-	-	-	-	-	-	-	-	1,332,783
976 - St. Ann's Road Reconstruction - From: Twenty Mile Rd to RR 20	1,049,478	-	-	-	-	-	-	-	-	-	1,049,478
14 - TWL-ID-B46 St. Ann's Bridge, 0.2 km South of Twenty Mile Rd.	216,645	-	-	-	-	-	-	-	-	-	216,645
1036 - St. Ann's Road Reconstruction - Sidewalk Portion	66,660										66,660
415205 - OCIF 976 - St, Ann's Road Reconstruction - From: Twenty Mile Rd to RR 20	<b>890,897</b> 524,897	650,000	600,000	600,000	600,000	600,000	600,000	600,000	600,000	660,000	<b>6,400,897</b> 524,897
984 - 2029 - Various Roads (Surface Treatment) - TBD from Latest Pavement Management System	524,697	-	-		600,000			-			600,000
1016 - 2030 - Various Roads (Surface Treatment) TBD from Latest Pavement Management System	_	_	_	-	-	600.000	-	_	_	-	600,000
1075 - 2031 - Various Roads (Surface Treatment) TBD from Latest Pavement Management System	-	-	-	-	-	-	600,000	-	-	-	600,000
1115 - 2032 - Various Roads (Surface Treatment) TBD from Latest Pavement Management System	-	-	-	-	-	-	i	600,000	-	-	600,000
1116 - Mountain Rd. Resurfacing from Twenty Rd (RR69) to Township Boundary	-	250,000	-	-	-	-	-	-	-	-	250,000
1186 - Sixteen Road Resurfacing; from Silverdale to St. Ann's 1187 - Sixteen Road Resurfacing; from Caistor Centre Rd to Abingdon Rd	-	-	500,000	600,000	-	-	-	-	-	-	600,000 500,000
1189 - Penny Lane Resurfacing	<del>                                     </del>	-	100,000		-	-		-			100,000
1199 - Wade Rd, Wallis Ave., & Colver St. Resurfacing	-	-	-	-	-	-	-	-	600,000	-	600,000
1237 - 2034 - Various Roads - TBD from Pavement Management System	-	-	-	-	-	-	-	-	-	660,000	660,000
1251 - Dufferin Street Reconstruction	-	400,000	-	-	-	-	-	-	-	-	400,000
1032 - St. Ann's Road Reconstruction - Storm Sewer Portion	366,000	-	-	-	-	-	-	-	-	-	366,000
415301 - REGIONAL GRANTS 937 - RR 63 Canborough Rd Streetscaping - From: House # 5103 To: House # 5065	100,000	-	<b>200,000</b> 100,000	-	100,000	-	100,000	-	100,000	-	<b>600,000</b> 100,000
500 - Inflow & Infiltration Reduction Program	100,000	-	100,000	-	100,000	-	100,000	-	100,000		500,000
420401 - DONATIONS	-	-	510	1,010	1,000	-	-	-	-	-	2,520
779 - Addition to Printed Collection - Caistorville Library Branch	-	-	510	1,010	1,000	-	-	-	-	-	2,520
440004 - PROCEEEDS DEBENTURE	-	6,300,000	2,600,000	-	7,500,000	-	2,350,000	10,500,000	6,050,000	8,350,000	43,650,000
655 - PW Ops Centre - New PWs Yard	-	-	-	-	5,500,000	-	-	-	-	-	5,500,000
602 - Spring Creek Rd Extension - From Hornak Rd to SG Rd 5	-	6,300,000		-	-	-	-	-	-	-	6,300,000
1166 - South Grimsby Rd 5 - Reconstruction/Urbanization From: RR20 To: Spring Creek Rd.  1254 - South Grimsby Rd 5 (TWL-Road-08), Young St to New Northerly Collector	-	-	2,100,000	-	-	-	-	-	1,350,000		2,100,000 1,350,000
1255 - South Grimsby Rd 5 (TWL-Road-09), New Northerly Collector to Spring Creek Road	<u> </u>	-	-		-	-	1,350,000	-	1,330,000		1,350,000
1256 - Industrial Park Road (TWL-Road-14), Young Street to New Northerly Collector	_	-	-	-	-	-	-	_	-	1.350.000	1,350,000
1257 - Industrial Park Road (TWL-Road-16), New Easterly Link to RR20	-	-	-	-	-	-	ı	-	3,000,000		3,000,000
1258 - Young Street (TWL-Road-23), RR14 to South Grimsby Rd 2	-	-	-	-	-	-	ı	-	-	4,500,000	4,500,000
13 - TWL-ID-B37 Bucknall Bridge, Caistor Centre Rd, 0.2 km North of Twenty Rd. (RR69)	-	-	-	-	600,000	-	-	-	-	-	600,000
28 - TWL-ID-B09 Disher Bridge - South Grimsby Road 6, 0.15 km South of Hwy 20 29 - TWL-ID-B14 Davis Creek Bridge - Shurie Rd, 0.75 km North of Sixteen Rd.	-	-	500,000	-	750,000	-	-	-	-		750,000 500,000
1071 - TWL-ID-B18 Silverdale Rd., 0.3 kms south of Twenty Mile Rd (RR69)	-	-	500,000	-	650,000	-	-	-	-	-	650,000
1160 - Urban Boundary Expansion - WW-SL-001 Wastewater Servicing (Stage 1)	-	-	-	-	- 030,000	-	-	10,500,000	-	-	10,500,000
1192 - Erie Ave, Morgan Ave., College St., & McMurchie Ln Watermain Replacement	-	-	-	-	-	-	1,000,000	-	-	-	1,000,000
1193 - Wade Rd, Wallis Ave., & Colver St. Watermain Replacement	-	-	-	-	-	-	· · ·	-	1,700,000	-	1,700,000
1194 - Thompson Rd., London Rd., & Skyway Rd. Watermain Replacement	-	-	-	-	-	-	-	-	-	1,000,000	1,000,000
1195 - Rock St., Silver St., Tara Pl., Ellis St., Davis St., & Mill St. Watermain Replacement	400.05-	450.000	-	400 000	-	- 000 000	750.000	4 050 000	-	1,500,000	1,500,000
460103 - TSFR FROM BRIDGE  10 - TWL-ID-B17 Snyder Road Bridge - 0.4 km South of Twenty Rd. (RR69)	108,355	<b>450,000</b> 370,000	380,000	400,000	-	800,000	750,000	1,250,000	200,000	600,000	<b>4,938,355</b> 370,000
11 - TWL-ID-B17 Snyder Road Bridge - 0.4 km South of Twenty Rd. (RR69)	<del>-</del>	370,000	-	-	-	-	-	400.000	-		400.000
The Lie Cod Control of the Last of Woods Control				-		_		400,000	-	-	400,000

	2025	2026	2027	2028	2029	2030	2031	2032	2033	2034	Total
12 - TWL-ID-B33 Phillips Bridge - Abingdon Rd, 0.35 kms North of South Chippawa Rd.	- 1	-	-	200,000	-	-	- 1	-	-	-	200,000
13 - TWL-ID-B37 Bucknall Bridge, Caistor Centre Rd, 0.2 km North of Twenty Rd. (RR69)	-	-	-	100,000	-	-	-	ı	-	-	100,000
14 - TWL-ID-B46 St. Ann's Bridge, 0.2 km South of Twenty Mile Rd.	108,355	-	-	-	-	-	-	-	-	-	108,355
25 - TWL-ID-B02 Westbrook Road, 1.1 km South of Hwy 20	-	-	-	-	-	-	750,000		-	-	750,000
27 - TWL-ID-B07 Holder Bridge - South Grimsby Rd 8, 0.25 km South of Hwy 20	-	-	100.000	-	-	100,000	-	750,000	-		850,000 100.000
28 - TWL-ID-B09 Disher Bridge - South Grimsby Road 6, 0.15 km South of Hwy 20 29 - TWL-ID-B14 Davis Creek Bridge - Shurie Rd, 0.75 km North of Sixteen Rd.		80,000	100,000		-	-	-	-	-	-	80,000
40 - Guard Rail Replacement (Various)		- 80,000	200,000			_			200.000		400,000
522 - TWL-ID-B06 Griffin Bridge - South Grimsby Rd 10, 0.4 km South of Hwy 20	_	-	-	-	_	-	_	100,000	-	600,000	700,000
1070 - TWL-ID-B01 Westbrook Rd., 0.38 kms south of RR20	-	-	-	100,000	-	-	-	-	-	-	100,000
1071 - TWL-ID-B18 Silverdale Rd., 0.3 kms south of Twenty Mile Rd (RR69)	-	-	80,000	-	-	-	-	-	-	-	80,000
1072 - TWL-ID-B25 Baldwin Rd., 0.38 kms north of Canborough Rd (RR63)	-	-	-	-	-	400,000	-	-	-	-	400,000
1073 - TWL-ID-C34 Krick Rd., 0.8 kms south of Vaughan Rd.	-	-	-	-	-	300,000	-	-	-	-	300,000
460104 - TSFR FROM BUILDING	-	30,000	-	45,000	-	-	-	-	-	-	75,000
708 - Vehicle 986 - Vehicle	-	30,000	-	45.000	-	-	-	-	-	-	30,000 45,000
460105 - TSFR FROM CAPITAL	1,744,340	645,850	1,043,500	447,000	1,615,200	1,435,750	3,074,200	2,185,000	2,611,100	376,000	15,177,940
833 - Miscellaneous Corporate Management Equipment and Furniture	5,500	6,000	7,000	7,000	8,000	8,000	8,500	9,000	9,000	10,000	78,000
938 - Corporate Strategic Plan	-	-	27,500	-	-,,,,,,,	-	27,500	-	-	-	55,000
1124 - Organizational Staffing Review	-	13,750			-	-	-	-	-	-	13,750
1207 - Electronic Records Management System (EDRMS)	-	-	-	70,000	-	-	-	-	-	-	70,000
1209 - Township Website	-	25,000	-		-	-	-	-	-	-	25,000
1210 - Digital Engagement Platform	-	-	-	20,000	-	-	-	-	-	-	20,000
1267 - Growth Fiscal Impact Study 1271 - M365 Migration	38,500 85.000	-	-		-	-	-	-	-		38,500 85,000
1271 - M365 Migration 1272 - Comprehensive User Fees and Charges Study	85,000	-	50,000			-	-	-	-		50,000
1276 - (ERP)Enterprise Resource Planning Software			75,000	75,000		-		-			150,000
666 - Transportation Master Plan	-	-	-		20,000	-	-	-	-	- 1	20,000
171 - Concession 7 Rd Resurfacing - From South Grimsby Rd 15 to Stoney Creek Townline Rd	-	-	-	-	145,000	-	-	-	-	-	145,000
172 - Lincoln St., Welland St., & Niagara St., Reconstruction - off RR63 in Wellandport	-	-	450,000	-	-	-	-	-	-	-	450,000
259 - Farewell Dr. Resurfacing - From Westlea Dr to Westlea Dr	-	160,000	-	-	-	-	-	-	-	-	160,000
261 - Erie Ave, Morgan Ave., College St., & McMurchie Ln Resurfacing	-	-		-		-	875,000	-	-	-	875,000
263 - South Grimsby Rd 18 Resurfacing at Regional Road 20	-	-	-	-	150,000	-	-	-	-	-	150,000
268 - Concession 2 Rd Resurfacing - From Smithville Rd (RR14) to Caistor Centre Rd 984 - 2029 - Various Roads (Surface Treatment) - TBD from Latest Pavement Management System	-	-	-	-	500,000	-	-	250,000	-		250,000 500,000
1017 - 2030 - Various Roads (Surface Treatment) - TBD from Latest Pavement Management System			-		500,000	400,000	-		-	-	400,000
1028 - Concession 2: Hardtop Gravel Road From Westbrook Rd to Caistor Centre	-					-400,000		1,300,000		-	1,300,000
1030 - Concession 4 Road Hardtop Gravel Road - From: Silverdale Rd To: Gun Club Entrance	-	-	-	-	280,000	-	_	-	-	-	280,000
1031 - S. Chippawa Rd. Hard Topping From Caistor Gainsborough to Canborough Rd (RR63)	-	-	-	-	450,000	-	-	-	-	-	450,000
1058 - Range Road 1 Hardtop Gravel Road - From Twenty Rd to South Grimsby Rd 10	-	-	-	-	-	-	650,000	-	-	-	650,000
1075 - 2031 - Various Roads (Surface Treatment) TBD from Latest Pavement Management System	-	-	-	-	-	-	500,000	-	-	-	500,000
1107 - Concession 2 Rd Slope Stability - 1.8 kms east of Smithville Rd (RR14)	-	-	-	150,000	-	-	400,000	-	-	-	550,000
1115 - 2032 - Various Roads (Surface Treatment) TBD from Latest Pavement Management System	-	-	-	-	-	-	-	600,000	1 100 000	-	600,000
1174 - 2033 - Various Roads (Surface Treatment) TBD from Latest Pavement Management System 1185 - Silverdale Road Resurfacing; from Twenty Mile Rd to Regional Road 20	950,000	-	-		-	-	-	-	1,400,000		1,400,000 950,000
1188 - Abingdon Rd Resurfacing; from RR65 to Concession 5	930,000		250.000			-					250,000
1190 - Twenty Road Resurfacing; from S. Grimsby Rd 10 to Allen Rd	_	400.000	-	-	-	-	_	_	-	-	400,000
1199 - Wade Rd, Wallis Ave., & Colver St. Resurfacing	-	-	-	-	-	-	-	-	700,000	-	700,000
1237 - 2034 - Various Roads - TBD from Pavement Management System	-	-	-	-	-	-	_	-	-	340,000	340,000
284 - McMurchie Ln Sidewalk - From: Griffin St To: End - 60m	-	-	-	-	-	-	17,200	-	-		17,200
596 - Northridge Drive Sidewalk - From: SG Rd 5 To: Bulb - 310m	-	-	130,000	-	-	-	-	-	-	-	130,000
601 - Spring Creek Rd Sidewalk - From: Regional Rd 14 To: Hornak Rd	10,000	7,600	- 10.000	- 20.000	- 20 F00	24.000	24.000	- 24 000	- 24 000	- 24 000	7,600
713 - Signs - New & Replacement 1036 - St. Ann's Road Reconstruction - Sidewalk Portion	18,000 33,340	18,500	19,000	20,000	20,500	21,000	21,000	21,000	21,000	21,000	201,000 33,340
1259 - Intersection Improvement South Grimsby Rd 5 & Spring Creek Rd (TWL-Junction 02)	33,340	-	-			-	450.000	-	-		450.000
1260 - RR14 Townline Rd Sidewalk; Canbourough Street to South Grimsby Rd 6			-			-	450,000		476,100		476,100
295 - Storm Drainage Improvements-McMurchie Ln	-	-	-	-	15,000	-	110,000	-	-	-	125,000
1032 - St. Ann's Road Reconstruction - Storm Sewer Portion	334,000	-	-	-	-	-	-	-	-	-	334,000
1182 - Townline Storm Water Management Pond	265,000	-	-	-	-	-	-	-	-	-	265,000
22 - All Trails - Benches	-	-	10,000	-	-	-	-	-	-	-	10,000
1023 - Leisureplex Field 2 Soccer Lights - LED Conversion	-	-	-	100,000	-	-	-	-	-	-	100,000
1048 - Parks Furniture - Garbage Cans & Benches	-	-	10,000	-	-	- 4 004 750	10,000	-	-	-	20,000
1181 - New Wellandport Park & Shoreline Enhancements	-	-	-	-	16.700	1,001,750	-	-	-	-	1,001,750 16,700
1266 - West Lincoln Parks, Recreation, Library Master Plan 1159 - Miscellaneous Recreation Program Equipment	5.000	5,000	5,000	5,000	10,000	5,000	5,000	5,000	5,000	5.000	55,000
1221 - Trees for All	10.000	10.000	10,000	3,000	10,000	5,000	5,000	5,000	5,000	5,000	30.000
460107 - TSFR FROM CONTINGENCY	75,000	10,000	10,000	-	-	-	-	-	-	-	75,000
1278 - Information Technology Masterplan	75,000	-	-	-	-	-	-	-	-	-	75,000

	2025	2026	2027	2028	2029	2030	2031	2032	2033	2034	Total
460109 - TSFR FROM EQUIPMENT	995,500	495,000	163,000	572,000	118,000	1,267,500	299,500	749,500	674,500	808,000	6,142,500
169 - Pickup - To replace 2015 GMC Pickup Truck TR# 10018	70,000	-	-	-	-	-	-	-	-	-	70,000
237 - Miscellaneous Road Equipment	7,000	7,000	8,000	8,000	10,000	10,000	10,000	10,000	10,000	10,000	90,000
264 - Equipment Float - To replace 1997 King	-	-	60,000	-	-	-	-	-	-	-	60,000
266 - SUV - To replace 2015 GMC TR# 15002 354 - Brush Chipper - To replace 2008 Brush Chipper		65,000 125,000	-	-	-	-		-	-	-	65,000 125,000
484 - Tandem Axle Dump Truck and Plow Unit - To replace 2015 International TR# 20036	400,000	123,000	-		-						400,000
485 - Replace 1 Tonne Dump Truck - To replace 2015 GMC TR# 25017	110,000	-	-	_	-	_	-	-	-	-	110,000
610 - Grade All 4x4- Excavator for ditches and tree trimming - Addition to Fleet	-	-	-	-	-	540,000	-	-	-	-	540,000
642 - Tandem Dump Truck and Plow Unit - To replace 2016 International TR# 20037	400,000	-	-	-	-	-	-	-	-	-	400,000
866 - Backhoe with Breaker and Packer - To replace 2018 John Deere 410L	-	-	-	255,000	-	-	-	-	-	-	255,000
867 - Pick up truck - To replace 2018 GMC Sierra TR#10019	-	-	-	70,000	-	-	-	-	-	-	70,000
868 - Pick up truck - To replace 2018 GMC Sierra TR# 10020 869 - John Deere Tractor with attachments - To replace 2018 JD M509	-	-	-	70,000 160,000	-	-	-	-	-	-	70,000
91 - Dual Axle Trailer - Replacement				160,000	10.000	-			-		160,000 10,000
92 - Pickup Truck - To Replace TR# 10021	-	-	_	-	70,000		-	-	-		70,000
94 - Single Axle Trailer - Replacement	-	-	-	-	10,000	-	-	-	-	-	10,000
1125 - Replace Tandem Truck 20039	-	-	-	-	-	330,000	-	-	-	-	330,000
1126 - Replace Tandem Truck 20038	-	-	-	-	-	330,000	-	-	-	-	330,000
1127 - Replace Tandem Truck 20040	-	-	-	-	-	-	-	330,000	-	-	330,000
1128 - Replace Back Hoe 35019 and attachments	-	-	-	-	-	-	70.000	200,000	-	-	200,000
1129 - Replace Pick Up TR# 10024 1130 - Replace Pick Up TR# 10025	-	-	-	-	-	-	70,000 70,000	-	-	-	70,000 70,000
1131 - Replace Pick Up TR#10026				-	-		70,000				70,000
1132 - Replace Pick Up TR# 10027	-	_	-	_	-	-	70,000	_	-	_	70,000
1133 - Replace Tandem Dump Truck TR# 20041	-	-	-	-	-	-	-	-	335,000	-	335,000
1134 - Replace Single Axle Dump Truck TR# 20042	-	-	-	-	-	-	-	-	320,000	-	320,000
1135 - Replace 1 Ton Dump Truck TR# 25018	-	-	-	-	-	-	-	120,000	-	-	120,000
1180 - Replace Tandem Dump Truck TR# 20043	-	-	-	-	-	-	-	-	-	340,000	340,000
1227 - Sidewalk Tractor with plowing attachments to replace 2024 John Deere	-	-	-	-	-	-	-	-	-	120,000 240,000	120,000 240,000
1228 - Tractor with brushing attachments to replace 2024 John Deere 1229 - 1/2 tonne pickup truck to replace 2024 Ford 150 Pickup	-	-	-	-	-	-	-		-	80,000	80,000
137 - Split Seeder	-		-		9.000		-	-		-	9,000
138 - Miscellaneous Parks Equipment	8,500	9,000	8,000	9,000	9,000	9,500	9,500	9,500	9.500	9,500	91,000
149 - Field Top Dresser - Replacement	-	-	-	-	- '-	-		-	-	8,500	8,500
161 - Replace JD (2013) Utility Tractor #41002	-	-	41,000	-	-	-	-	-	-	-	41,000
493 - Tractor - To replace John Deere (2016) #41003	-	-	-	-	-	48,000	-	-	-	-	48,000
622 - Tractor lawn mower - To replace 2017 Kubota	-	-	40,000	-	-	-	-	-	-	-	40,000
623 - Bannerman Groomer (Baseball diamond) - To replace 2017 Bannerman 624 - Field Paint Liner - To replace Simplistic	-	-	6,000	-	-	-	-	15,000	-	-	15,000 6,000
915 - Tractor - To replace JD (2020) Utility Tractor 41004			-		-			65,000		-	65.000
494 - Ice Edger	_	9,000	-	-	-	-	-	-	-	-	9,000
495 - Ice Resurfacer	-	280,000	-	-	-	-	-	-	-	-	280,000
460110 - TSFR FROM FACILITIES	37,500	150,000	-	40,000	120,500	270,000	70,000	-	343,000	267,000	1,298,000
1 - Town Hall - Paint interior	-	-	-	-	40,500	-	-	-	-	-	40,500
1217 - Council Chambers Tech Upgrades	30,000	-	-	-	-	-	-	-	-	-	30,000
1232 - Town Hall Accessible Washrooms	7,500	-	-	-	60,000	-	-	-	-	-	60,000
1277 - Townhall Security Cameras 400 - Rehabilitation of Town Hall Parking Lot	7,500	-	-	-	-	-	-		170.000		7,500 170,000
451 - Town Hall - New Roof - flat roof rework				40,000	-				-		40,000
1042 - Old firehall windows and overhead doors	_	-	-	-	20,000	-	-	-	-	-	20,000
1231 - Town Hall Building Upgrades	-	-	-	-	- '-	-	-	-	173,000	-	173,000
655 - PW Ops Centre - New PWs Yard	-	150,000	-	-	-	-	-	-	-	-	150,000
1230 - Leisureplex Washroom Building Upgrades	-	-	-	-	-	155,000	-	-	-	-	155,000
1233 - Abingdon Interior Upgrades	-	-	-	-	-	115,000	-	-	-		115,000
1234 - Abingdon Exterior Upgrades	-	-	-	-	-	-	70,000	-	-	115,000	115,000 70,000
1235 - Wellandport Community Center Accessible Upgrades 1236 - Wellandport Community Center Building Upgrades			-				70,000		-	152,000	152,000
460111 - TSFR FROM FIRE	1,050,200	70,000	1,995,000	135,000	70,000	146,000	252,000	172,000	100,000	50,000	4,040,200
403 - New Aerial Truck	-	-	1,950,000	-	-	-	-	-	-	-	1,950,000
56 - Fire Bunker Gear	35,000	35,000	35,000	35,000	35,000	36,000	36,000	36,000	40,000	40,000	363,000
689 - Replacement of Pumper Station # 1	1,000,000	-	-	-		-	- '-	-	-	- '-	1,000,000
83 - Replacement of Digital Pagers	-	-	-	40,000	-	-	-	-	50,000	-	90,000
850 - Replace Squad Truck Station # 1	-	-	-	-	-	100,000	-	-	-	-	100,000
919 - Fire Protection Master Plan	-	25,000	-	-	-	40.000	-	-	-	-	25,000
1088 - Miscellaneous Fire Equipment 1119 - Bunker Gear Washer Replacement Station 1	10,000	10,000	10,000	10,000	10,000 25,000	10,000	10,000	10,000	10,000	10,000	100,000 25,000
1119 - Bunker Gear Washer Replacement Station 1 1121 - Station 1 SBCA Cylinder Compressor and Filling Station	-	-	-	-	25,000	-	-	120,000	-		120,000
1122 - New Electronic Sign for Station 2	-	-	-	30.000	-	-	-	-	-		30,000
				55,500							55,550

	2025	2026	2027	2028	2029	2030	2031	2032	2033	2034	Total
1206 - Fire Chief & Deputy Chief Vehicle Replacement	-	-	-	-	-	-	200,000	-	-	-	200,000
1214 - Tablets for Fire Vehicles 1222 - Wall Mounted HVAC units Replacement	5,200	-	-	20,000	-	-	6,000	6,000	-	-	17,200 20,000
460115 - TSFR FROM LIBRARY	137,400	22,000	30,050	134,840	116,570	179,470	73,760	37.320	36,570	138,300	906,280
1271 - M365 Migration	15,000	-	´-	´-	-	<b>'-</b>	-	-	-	-	15,000
1266 - West Lincoln Parks, Recreation, Library Master Plan	-	-	-	- 40.000	8,300	-	-	-	-	-	8,300
588 - Radio Frequency Identification 590 - Automated Sorter	-	-	-	48,600	32,400 20.300	-	-	-	-	-	81,000 20,300
775 - Addition to Audio Visual Collection - All Library Branches	-	-	-	-	200	500	900	1,200	1,600	18,700	23,100
776 - Addition to Printed Collection - Smithville Library Branch	600	600	600	600	1,000	1,450	2,650	3,850	5,150	28,400	44,900
777 - Replacement Computers - Library Branches	12,000	4,500	5,800	5,800	5,800	5,800	5,800	5,800	5,800	5,800	62,900
779 - Addition to Printed Collection - Caistorville Library Branch 780 - Addition to Printed Collection - Wellandport Library Branch	300 400	300 400	1.000	1,730	2.500	2,210 3,100	2,810 4,000	3,510 4,310	4,210 5,110	15,100 18,700	29,050 41,250
967 - Smart TV	-	-	- 1,000	950	- 2,500	1,900	-	950	-	-	3,800
1004 - Non Network Replacement Computers - Library Branches	3,000	6,000	6,300	8,400	9,000	7,100	10,200	10,700	7,600	12,000	80,300
1069 - Library Strategic Planning	100,000	-	10,000	-	-	-	-	-	-	-	10,000 100,000
1077 - Revitalization of Caistorville Branch 1154 - Library Digital Signs	100,000	-	-	25,000	25,000	-	-	-	-	-	50,000
1155 - Caistor Library Outside Improvements	-	-	-	32,400	-	-	-	-	-	-	32,400
1167 - Front Desk Promotional TVs	-	4,000	-	-	-	-	-	-	-	-	4,000
1168 - Bookmobile 1170 - StoryWalks	-	-		- 4,860	4,860	145,800 4,860	-	-	-		145,800 14,580
1170 - Storywarks 1171 - Library Furniture Replacement	6,100	6,200	6,350	6,500	6,600	6,750	6,900	7,000	7,100	7,200	66,700
1268 - Book Vending Machine	-	-	-	-	-	-	40,500	-	-	-	40,500
1269 - Smithville Library Outside Improvement - Meeting Places	-	-	-	-	-		-	-	-	32,400	32,400
460116 - TSFR FROM PLANNING 1124 - Organizational Staffing Review	42,630	<b>74,250</b> 13,750	91,000	10,000	85,000	72,100 -	24,375	-	-	12,000	<b>411,355</b> 13,750
175 - Economic Development Master Plan - Industrial Park		13,750	66,000					-			66,000
188 - Official Plan Update	27,630	-	-	-	-	-	24,375	-	-	-	52,005
453 - Municipal Comprehensive Review	-	-	-	10,000		-	-	-	-	-	10,000
454 - Zoning By-law Update 455 - Smithville and Township Trails and Corridors Master Plan	-	34,500	-	-	75,000	-	-	-	-	-	75,000
1057 - Agriculture/Agri-Tourism Opportunities/Climate Impact Assessment/Agricultural CIP		34,500	-	-	-	72,100	-	-	-	-	34,500 72,100
1213 - Affordable Housing Community Improvement Plan	15,000	-	-	-	-	-	-	-	-	-	15,000
1242 - Urban Forestry Strategy	-	-	25,000	-	-	-	-	-	-	-	25,000
1263 - Infill and Intensification Strategy 1273 - Energy Conservation & Demand Management Plan	-	26,000	-		10.000	-	-	-		12,000	26,000 22,000
460119 - TSFR FROM SEWERS	197,800	555,000	43,000	55,000	61,800	6,000	44,000	7,000	589,400	7,000	1,566,000
374 - Pollution Control Plan - CSO Study - Extraneous Flow Reduction Program	-	-	-	50,000	-	-	-	-	50,000	-	100,000
430 - Urban Boundary Expansion - WW-SL-004B - Wastewater Servicing (Stage 3A)	94,800	-	-	-	-	-	-	-	-	-	94,800
430 - Urban Boundary Expansion - WW-SL-004B - Wastewater Servicing (Stage 3A)	-	-	-	-	-	-	-	-	494,400	-	494,400
500 - Inflow & Infiltration Reduction Program 733 - Miscellaneous Wastewater Equipment	38,000 5,000	5,000	38,000 5,000	5,000	38,000 5,000	6,000	38,000 6,000	7,000	38,000 7,000	7,000	190,000 58,000
1250 - Dufferin Street Sanitary Sewer Replacement	60,000	550,000	-	3,000	- 5,000	- 0,000	- 0,000	7,000	7,000	7,000	610,000
1264 - Sanitary Sewer Masterplan update	-	-	-	-	18,800	-	-	-	-	-	18,800
460121 - TSFR FROM SIDEWALKS	-	175,000	-	-	-	-	-	-	-	-	175,000
404 - Farewell Cres Sidewalk - From: Westlea Rd To: End - 520m 460123 - TSFR FROM TECHNOLOGY	52,500	175,000 <b>32,000</b>	40.000	50,000	50,000	50,000	50,000	50,000	50,000	55,000	175,000 <b>479,500</b>
564 - Information Technology Network Hardware and Computers	52,500	32,000	40,000	50,000	50,000	50,000	50,000	50,000	50,000	55,000	479,500
460124 - TSFR FROM WATER	265,000	593,000	1,060,300	245,200	596,000	308,000	109,000	559,000	209,500	110,000	4,055,000
322 - Leak Detection Program	-	-	-	-	-	-	-	-	100,000	-	100,000
324 - Water Rate Study and Financial Plan	60,000 80,000	-	-	-	-	-	-	-	-	-	60,000 80,000
325 - Cube Van - To replace 2007 Chevrolet Van TR# 12004 420 - Water Meter Replacement Program	35,000	50,000	50.000	50.000	50,000	60,000	60,000	60,000	60,000	60,000	535,000
658 - Bulk Water Station - Replace roof shingles	-	-	10,000	-	-	-	-	-	-	-	10,000
679 - South Grimsby Rd 5 Water Main - From: Northridge Dr To: HWY 20	-	-	171,000	-	-	-	-	-	-	-	171,000
682 - St. Catherines St. Water Main - From: Industrial Park Rd To: Frank St	-	-	400,000	-	-	-	-	-	-	-	400,000
683 - Frank Street Water Main - From: RR20 To: RR14 684 - Griffin St. N Water Main - From: Griffin Street to McMurchie Lane		-	60,000 50,000	-	-	-	-	-		-	60,000 50,000
723 - Miscellaneous Water Equipment	5,000	5,000	5,000	5,000	5,000	6,000	6,000	6,000	6,000	6,000	55,000
743 - Water Meters - New Installation	25,000	38,000	39,100	40,200	41,000	42,000	43,000	43,000	43,500	44,000	398,800
943 - Water Loss Study	-	-	-	-	-	-	-	50,000	-	-	50,000
1191 - Edward Ct, Leslie Ct, & Margaret St. Watermain Replacement	-	-	100,000	450,000	500,000	-	-	-	-	-	600,000
1192 - Erie Ave, Morgan Ave., College St., & McMurchie Ln Watermain Replacement 1193 - Wade Rd, Wallis Ave., & Colver St. Watermain Replacement	-	-	-	150,000	-	200,000	-	-	-	-	150,000 200,000
1194 - Thompson Rd., London Rd., & Skyway Rd. Watermain Replacement	-		-	-	-	-	-	150,000			150,000
1195 - Rock St., Silver St., Tara Pl., Ellis St., Davis St., & Mill St. Watermain Replacement	-	-	-	-	-	-	-	250,000	-	-	250,000
1243 - Water Valve Turning Machine	-	-	125,000	-	-	-	-	-	-	-	125,000
1252 - Dufferin Street Watermain Replacement	60,000	500,000	-	-	-	-	-	-	-	-	560,000

	2025	2026	2027	2028	2029	2030	2031	2032	2033	2034	Total
1275 - AMI Gateway Antennas	-	-	50,200	-	-	-	-	-	-	-	50,200
460127 - TSFR FROM CEMETERY	-	-	25,000	35,000	-	240,000	60,000	-	-	-	360,000
450 - Cremation Columbarium - 32 niche columbarium	-	-	-	-	-	-	60,000	-	-	-	60,000
637 - Cemetery Software Implementation	-	-	25,000	-	-	-	-	-	-	-	25,000
954 - Union Cemetery - Asphalt Driveway	-	-	-	-	-	40,000		-	-	-	40,000
955 - St. Ann's Cemetery - Asphalt Driveway	-	-	-	-	-	50,000		-	-	-	50,000
1026 - Union Cemetery Expansion	-	-	-	35,000	-	150,000		-	-	-	185,000
460129 - TSFR FROM WT COM FUND	-	-	271,500	-	-	-	-	-	•	-	271,500
281 - RR 63 Canborough Rd Sidewalk - From: House # 5103 To: House # 5065 - 250m	-	-	171,500	-	-	-	-	-	-	-	171,500
937 - RR 63 Canborough Rd Streetscaping - From: House # 5103 To: House # 5065	-	-	100,000	-	-	-	-	-		-	100,000
TOTAL CAPITAL BUDGET FUNDING BY YEAR	10.439.650	11.889.100	28,223,900	3.774.750	17.636.000	7.804.350	12.170.200	20.121.250	23,200,000	25.590.900	160.850.100

#### TOWNSHIP OF WEST LINCOLN TEN YEAR CAPITAL PLAN - EXPENDITURE BY DEPARTMENT

	2025	2026	2027	2028	2029	2030	2031	2032	2033	2034	Γotal
Corporate Services	340,500	113,000	222,000	222,000	158,500	58,000	108,500	59,000	59,000	65,000	848,000
1 - Town Hall - Paint interior	52,500	32,000	40,000	50,000	40,500	50,000	50,000	50,000	50,000	55,000	40,500
564 - Information Technology Network Hardware and Computers 833 - Miscellaneous Corporate Management Equipment and Furniture	52,500	6,000	7,000	7,000	50,000 8,000	8,000	8,500	9,000	9,000	10,000	
938 - Corporate Strategic Plan	-	- 0,000	50,000	7,000	- 0,000	-	50,000	5,000	-	- 10,000	100.000
1124 - Organizational Staffing Review	-	50,000	-	-	-	-	-	-	-	-	50,000
1207 - Electronic Records Management System (EDRMS)	-	-	-	70,000	-	-	-	-	-	-	70,000
1209 - Township Website	-	25,000	-		-	-	-	-	-	-	25,000
1210 - Digital Engagement Platform 1217 - Council Chambers Tech Upgrades	30,000	-	-	20,000	-	-		-	-	-	20,000 30,000
1232 - Town Hall Accessible Washrooms	30,000		-	-	60,000			-			60,000
1267 - Growth Fiscal Impact Study	70,000	-	-	-		-	-	-	-		70,000
1271 - M365 Migration	100,000	-	-	-	-	-	-	-	-	-	100,000
1272 - Comprehensive User Fees and Charges Study	-	-	50,000	-	-	-	-	-	-	-	50,000
1276 - (ERP)Enterprise Resource Planning Software	-	-	75,000	75,000	-	-	-	-	-	-	150,000
1277 - Townhall Security Cameras	7,500	-	-	-	-			-	-		7,500 75.000
1278 - Information Technology Masterplan Governance	75,000	-	-	125,000	20,000	-	-	-	343,000	-	75,000 <b>488,000</b>
177 - Development Charge Study	-	-	-	85,000	-	-	-	-	-	-	85,000
400 - Rehabilitation of Town Hall Parking Lot			-	-			-	-	170,000		170,000
451 - Town Hall - New Roof - flat roof rework	-	-	-	40,000	-	-	-	-	-	-	40,000
1042 - Old firehall windows and overhead doors	-	-	-	-	20,000	-	-	-	-	-	20,000
1231 - Town Hall Building Upgrades	-	-		-	-	-	-	-	173,000		173,000
Fire	1,140,200	145,000	2,095,000	135,000	70,000	146,000	252,000	172,000	100,000	50,000	4,305,200
403 - New Aerial Truck	- 25.000	35,000	2,000,000	35,000	35,000	36,000	36,000	36,000	40,000	40,000	2,000,000
56 - Fire Bunker Gear 689 - Replacement of Pumper Station # 1	35,000 1,000,000	35,000	35,000	35,000	35,000	36,000	36,000	36,000	40,000	40,000	363,000 1,000,000
83 - Replacement of Pumper Station # 1	1,000,000			40,000		-		-	50,000		90,000
850 - Replace Squad Truck Station # 1	-	-	-	-	-	100,000	-	-	-	-	100,000
919 - Fire Protection Master Plan	-	100,000	-	-	-	-		-	-	-	100,000
1088 - Miscellaneous Fire Equipment	10,000	10,000	10,000	10,000	10,000	10,000	10,000	10,000	10,000	10,000	100,000
1119 - Bunker Gear Washer Replacement Station 1	-	-	-	-	25,000	-	-	-	-	-	25,000
1120 - Station 2 SBCA Cylinder Compressor and Filling Station	90,000	-	-	-	-	-	-	-	-	-	90,000
1121 - Station 1 SBCA Cylinder Compressor and Filling Station 1122 - New Electronic Sign for Station 2	-	-	-	30,000	-	-	-	120,000			120,000 30,000
1206 - Fire Chief & Deputy Chief Vehicle Replacement				30,000			200,000				200,000
1214 - Tablets for Fire Vehicles	5,200			-			6,000	6.000			17,200
1219 - SCBA Washer	-	-	50,000	-	-	-	-	-	-	-	50,000
1222 - Wall Mounted HVAC units Replacement	-	-	-	20,000	-	-	-	-	-	-	20,000
Building Permit & Inspection Services	-	30,000	-	45,000	-	-	-	-	-	-	75,000
708 - Vehicle	- 1		-	_	-	-	-	-	- 1	- 1	
	-	30,000	-	45.000							30,000
986 - Vehicle	-	-	-	45,000	-	4 270 000	-	-	-	-	45,000
986 - Vehicle Transportation Services-General	987,000	497,000	238,000	45,000 <b>563,000</b>	11,180,000	1,270,000	290,000		665,000		45,000 <b>17,140,000</b>
986 - Vehicle Transportation Services-General 169 - Pickup - To replace 2015 GMC Pickup Truck TR# 10018	987,000 70,000	- 497,000 -	238,000 -	563,000	- 11,180,000 -	- '-	-	- 660,000 -	665,000	790,000	45,000 <b>17,140,000</b> 70,000
986 - Vehicle Transportation Services-General 169 - Pickup - To replace 2015 GMC Pickup Truck TR# 10018 237 - Miscellaneous Road Equipment	987,000	-	238,000 - 8,000		-	1,270,000 - 10,000	- 290,000 - 10,000	-	-	-	45,000 17,140,000 70,000 90,000
986 - Vehicle Transportation Services-General 169 - Pickup - To replace 2015 GMC Pickup Truck TR# 10018	- 987,000 70,000 7,000	- 497,000 - 7,000 - 65,000	238,000 -	<b>563,000</b> - 8,000	- 11,180,000 - 10,000	10,000	10,000	- 660,000 - 10,000	- 665,000 - 10,000	- 790,000 - 10,000	45,000 <b>17,140,000</b> 70,000
986 - Vehicle  Transportation Services-General  169 - Pickup - To replace 2015 GMC Pickup Truck TR# 10018  237 - Miscellaneous Road Equipment  264 - Equipment Float - To replace 1997 King  266 - SUV - To replace 2015 GMC TR# 15002  354 - Brush Chipper - To replace 2008 Brush Chipper	- 987,000 70,000 7,000 - - -	- 497,000 - 7,000	238,000 - 8,000 60,000	563,000 - 8,000 - - -	- 11,180,000 - 10,000 -	10,000	- 10,000 -	- 660,000 - 10,000	- 665,000 - 10,000	- 790,000 - 10,000	45,000 17,140,000 70,000 90,000 60,000 65,000 125,000
986 - Vehicle Transportation Services-General 169 - Pickup - To replace 2015 GMC Pickup Truck TR# 10018 237 - Miscellaneous Road Equipment 264 - Equipment Float - To replace 1997 King 266 - SUV - To replace 2015 GMC TR# 15002 354 - Brush Chipper - To replace 2008 Brush Chipper 484 - Tandem Axle Dump Truck and Plow Unit - To replace 2015 International TR# 20036	- 987,000 70,000 7,000 - - - - 400,000	- 497,000 - 7,000 - 65,000 125,000	238,000 - 8,000 60,000	563,000 - 8,000 - - - -	- 11,180,000 - 10,000 -	- 10,000 - - - -	- 10,000 - -	- 660,000 - 10,000 - - -	- 665,000 - 10,000 - - - -	- 790,000 - 10,000 - - - -	45,000 17,140,000 70,000 90,000 60,000 65,000 125,000 400,000
986 - Vehicle Transportation Services-General 169 - Pickup - To replace 2015 GMC Pickup Truck TR# 10018 237 - Miscellaneous Road Equipment 264 - Equipment Float - To replace 1997 King 266 - SUV - To replace 2015 GMC TR# 15002 354 - Brush Chipper - To replace 2008 Brush Chipper 484 - Tandem Axle Dump Truck and Plow Unit - To replace 2015 International TR# 20036 485 - Replace 1 Tonne Dump Truck - To replace 2015 GMC TR# 25017	- 987,000 70,000 7,000 - - -	- 497,000 - 7,000 - 65,000 125,000 - -	238,000 - 8,000 60,000 - - -	563,000 - 8,000 - - - - -	- 11,180,000 - 10,000 - - - - -	10,000 - -	- 10,000 - - - - -	- 660,000 - 10,000 - - - -	- 665,000 - 10,000 - - - - -	- 790,000 - 10,000 - - - - -	45,000 17,140,000 70,000 90,000 60,000 65,000 125,000 400,000 110,000
986 - Vehicle Transportation Services-General 169 - Pickup - To replace 2015 GMC Pickup Truck TR# 10018 237 - Miscellaneous Road Equipment 264 - Equipment Float - To replace 1997 King 266 - SUV - To replace 2015 GMC TR# 15002 354 - Brush Chipper - To replace 2008 Brush Chipper 484 - Tandem Axle Dump Truck and Plow Unit - To replace 2015 International TR# 20036 485 - Replace 1 Tonne Dump Truck - To replace 2015 GMC TR# 25017 609 - Sidewalk Tractor and Attachment - Addition to Fleet	- 987,000 70,000 7,000 - - - - 400,000	- 497,000 - 7,000 - 65,000 125,000 - - -	238,000 - 8,000 60,000	563,000 - 8,000 - - - - - -	- 11,180,000 - 10,000 - - - - - -	- 10,000 - - - - - -	- 10,000 - - - - - -	- 660,000 - 10,000 - - - - -	- 665,000 - 10,000 - - - - - -	- 790,000 - 10,000 - - - - - -	45,000 17,140,000 70,000 90,000 65,000 125,000 400,000 110,000
986 - Vehicle Transportation Services-General 169 - Pickup - To replace 2015 GMC Pickup Truck TR# 10018 237 - Miscellaneous Road Equipment 264 - Equipment Float - To replace 1997 King 266 - SUV - To replace 2015 GMC TR# 15002 354 - Brush Chipper - To replace 2008 Brush Chipper 484 - Tandem Axle Dump Truck and Plow Unit - To replace 2015 International TR# 20036 485 - Replace 1 Tonne Dump Truck - To replace 2015 GMC TR# 25017 609 - Sidewalk Tractor and Attachment - Addition to Fleet 610 - Grade All 4x4- Excavator for ditches and tree trimming - Addition to Fleet	987,000 70,000 7,000   400,000 110,000	- 497,000 - 7,000 - 65,000 125,000 - -	238,000 - 8,000 60,000 - - -	563,000 - 8,000 - - - - - - -	- 11,180,000 - 10,000 - - - - -	- 10,000 - - - -	- 10,000 - - - - -	- 660,000 - 10,000 - - - - - - -	- 665,000 - 10,000 - - - - - - -	- 790,000 - 10,000 - - - - -	45,000 17,140,000 70,000 90,000 65,000 125,000 400,000 110,000 170,000 600,000
986 - Vehicle Transportation Services-General 169 - Pickup - To replace 2015 GMC Pickup Truck TR# 10018 237 - Miscellaneous Road Equipment 264 - Equipment Float - To replace 1997 King 266 - SUV - To replace 2015 GMC TR# 15002 354 - Brush Chipper - To replace 2008 Brush Chipper 484 - Tandem Axle Dump Truck and Plow Unit - To replace 2015 International TR# 20036 485 - Replace 1 Tonne Dump Truck - To replace 2015 GMC TR# 25017 609 - Sidewalk Tractor and Attachment - Addition to Fleet	- 987,000 70,000 7,000 - - - - 400,000	- 497,000 - 7,000 - 65,000 125,000 - - -	- 238,000 - 8,000 60,000 - - - - 170,000	563,000 - 8,000 - - - - - -	- 11,180,000 - 10,000 - - - - - -	- 10,000 - - - - - -	- 10,000 - - - - - - -	- 660,000 - 10,000 - - - - -	- 665,000 - 10,000 - - - - - -	790,000 - 10,000 - - - - - - - -	45,000 17,140,000 70,000 90,000 65,000 125,000 400,000 110,000
986 - Vehicle Transportation Services-General 169 - Pickup - To replace 2015 GMC Pickup Truck TR# 10018 237 - Miscellaneous Road Equipment 264 - Equipment Float - To replace 1997 King 266 - SUV - To replace 2015 GMC TR# 15002 354 - Brush Chipper - To replace 2008 Brush Chipper 484 - Tandem Axle Dump Truck and Plow Unit - To replace 2015 International TR# 20036 485 - Replace 1 Tonne Dump Truck - To replace 2015 GMC TR# 25017 609 - Sidewalk Tractor and Attachment - Addition to Fleet 610 - Grade All 4x4- Excavator for ditches and tree trimming - Addition to Fleet 642 - Tandem Dump Truck and Plow Unit - To replace 2016 International TR# 20037 655 - PW Ops Centre - New PWs Yard 666 - Transportation Master Plan	987,000 70,000 7,000 - - - - - 400,000 110,000 - 400,000	- 497,000 - 7,000 - 65,000 125,000 - - - -	- 238,000 - 8,000 60,000 - - - - 170,000 -	563,000 - 8,000 - - - - - - - - - - -	- 11,180,000 - - - 10,000 - - - - - - - - -	- 10,000 - - - - - - - - 600,000	- 10,000 - - - - - - - - - -	- 660,000 - 10,000 - - - - - - - -	- 665,000 - 10,000 - - - - - - - - - -	790,000 - 10,000 - - - - - - - - - -	45,000 17,140,000 70,000 90,000 60,000 65,000 125,000 110,000 110,000 400,000 111,000 11300,000 11,300,000 80,000
986 - Vehicle Transportation Services-General 169 - Pickup - To replace 2015 GMC Pickup Truck TR# 10018 237 - Miscellaneous Road Equipment 264 - Equipment Float - To replace 1997 King 266 - SUV - To replace 2015 GMC TR# 15002 354 - Brush Chipper - To replace 2008 Brush Chipper 484 - Tandem Axle Dump Truck and Plow Unit - To replace 2015 International TR# 20036 485 - Replace 1 Tonne Dump Truck - To replace 2015 GMC TR# 25017 609 - Sidewalk Tractor and Attachment - Addition to Fleet 610 - Grade All 4x4 - Excavator for ditches and tree trimming - Addition to Fleet 622 - Tandem Dump Truck and Plow Unit - To replace 2016 International TR# 20037 655 - PW Ops Centre - New PWs Yard 666 - Transportation Master Plan 666 - Backhoe with Breaker and Packer - To replace 2018 John Deere 410L	987,000 70,000 7,000 - - - 400,000 110,000 - 400,000 - - - - - - - - - - - - -	497,000 - 7,000 - 65,000 125,000 - - - - 300,000	238,000 - 8,000 60,000 - - - - 170,000 - - - - -	563,000 - 8,000 - - - - - - - - - - - - - - - - - -	- 11,180,000 - 10,000 - - - - - - - - - - - 11,000,000 80,000	- - - - - - - - - - - - - - - - - - -	- 10,000 - - - - - - - - - - -	- 10,000 - 10,000 	- 665,000 - 10,000 	790,000 - 10,000	45,000 17,140,000 70,000 90,000 60,000 65,000 125,000 400,000 170,000 600,000 400,000 11,300,000 80,000 255,000
986 - Vehicle  Transportation Services-General 169 - Pickup - To replace 2015 GMC Pickup Truck TR# 10018 237 - Miscellaneous Road Equipment 264 - Equipment Float - To replace 1997 King 266 - SUV - To replace 2015 GMC TR# 15002 354 - Brush Chipper - To replace 2008 Brush Chipper 484 - Tandem Axle Dump Truck and Plow Unit - To replace 2015 International TR# 20036 485 - Replace 1 Tonne Dump Truck - To replace 2015 GMC TR# 25017 609 - Sidewalk Tractor and Attachment - Addition to Fleet 610 - Grade All 4x4- Excavator for ditches and tree trimming - Addition to Fleet 642 - Tandem Dump Truck and Plow Unit - To replace 2016 International TR# 20037 655 - PW Ops Centre - New PWS Yard 666 - Transportation Master Plan 866 - Backhoe with Breaker and Packer - To replace 2018 John Deere 410L 867 - Pick up truck - To replace 2018 GMC Sierra TR#10019	987,000 70,000 7,000 7,000 		- 238,000 - 8,000 60,000 	563,000 - 8,000 - - - - - - - - - - - - - - - - - -	- 11,180,000 - 10,000 - - - - - - - - - - - 11,000,000 80,000	10,000 - - - - - - - 600,000	- 10,000 - - - - - - - - - - - - - - - -	10,000 - 10,000 	- 665,000 - 10,000 - - - - - - - - - - - - - - - - -	790,000 - 10,000 	45,000 17,140,000 70,000 90,000 60,000 65,000 125,000 110,000 600,000 400,000 400,000 11,300,000 80,000 255,000 70,000
986 - Vehicle Transportation Services-General 169 - Pickup - To replace 2015 GMC Pickup Truck TR# 10018 237 - Miscellaneous Road Equipment 264 - Equipment Float - To replace 1997 King 266 - SUV - To replace 2015 GMC TR# 15002 354 - Brush Chipper - To replace 2008 Brush Chipper 484 - Tandem Axle Dump Truck and Plow Unit - To replace 2015 International TR# 20036 485 - Replace 1 Tonne Dump Truck - To replace 2015 GMC TR# 25017 609 - Sidewalk Tractor and Attachment - Addition to Fleet 610 - Grade All 4x4- Excavator for ditches and tree trimming - Addition to Fleet 642 - Tandem Dump Truck and Plow Unit - To replace 2016 International TR# 20037 655 - PW Ops Centre - New PWs Yard 666 - Transportation Master Plan 866 - Backhoe with Breaker and Packer - To replace 2018 John Deere 410L 867 - Pick up truck - To replace 2018 GMC Sierra TR# 10020	987,000 70,000 7,000 - - - 400,000 110,000 - 400,000 - - - - - - - - - - - - -	497,000 - 7,000 - 65,000 125,000 - - - - 300,000 - -	238,000 - 8,000 60,000 - - - 170,000 - - - - - - - -	563,000 - 8,000 - - - - - - - - - - - - -	- 11,180,000 - 10,000 - - - - - - - - - - - 11,000,000 80,000	- 10,000 	10,000 	- 10,000 - 10,000 	- 665,000 - 10,000 	790,000 - 10,000	45,000 17,140,000 70,000 90,000 60,000 65,000 125,000 110,000 110,000 111,000 113,00,000 11,300,000 255,000 70,000
986 - Vehicle Transportation Services-General 169 - Pickup - To replace 2015 GMC Pickup Truck TR# 10018 237 - Miscellaneous Road Equipment 264 - Equipment Float - To replace 1997 King 266 - SUV - To replace 2015 GMC TR# 15002 354 - Brush Chipper - To replace 2008 Brush Chipper 484 - Tandem Axle Dump Truck and Plow Unit - To replace 2015 International TR# 20036 485 - Replace 1 Tonne Dump Truck - To replace 2015 GMC TR# 25017 609 - Sidewalk Tractor and Attachment - Addition to Fleet 610 - Grade All 4x4 - Excavator for ditches and tree trimming - Addition to Fleet 612 - Tandem Dump Truck and Plow Unit - To replace 2016 International TR# 20037 655 - PW Ops Centre - New PWS Yard 666 - Transportation Master Plan 666 - Backhoe with Breaker and Packer - To replace 2018 John Deere 410L 667 - Pick up truck - To replace 2018 GMC Sierra TR# 10020 868 - John Deere Tractor with attachments - To replace 2018 DM M509	987,000 70,000 7,000 - - - - 400,000 110,000 - - - 400,000 - - - - - - - - - - - - - - - - -	497,000 -7,000 -65,000 125,000 	- 238,000 - 8,000 60,000 	563,000 - 8,000 - - - - - - - - - - - - - - - - - -	- 11,180,000 - 10,000 - - - - - - - - 11,000,000 80,000 - - -	10,000 	- 10,000 - - - - - - - - - - - - - - - - -	- 10,000 - 10,000 	- 665,000 - 10,000 	790,000 	45,000 17,140,000 70,000 90,000 60,000 65,000 125,000 110,000 600,000 400,000 130,000 80,000 70,000 70,000 70,000
986 - Vehicle Transportation Services-General 169 - Pickup - To replace 2015 GMC Pickup Truck TR# 10018 237 - Miscellaneous Road Equipment 264 - Equipment Float - To replace 1997 King 266 - SUV - To replace 2015 GMC TR# 15002 354 - Brush Chipper - To replace 2008 Brush Chipper 484 - Tandem Axle Dump Truck and Plow Unit - To replace 2015 International TR# 20036 485 - Replace 1 Tonne Dump Truck - To replace 2015 GMC TR# 25017 609 - Sidewalk Tractor and Attachment - Addition to Fleet 610 - Grade All 4x4 - Excavator for ditches and tree trimming - Addition to Fleet 642 - Tandem Dump Truck and Plow Unit - To replace 2016 International TR# 20037 655 - PW Ops Centre - New PWs Yard 666 - Transportation Master Plan 866 - Backhoe with Breaker and Packer - To replace 2018 John Deere 410L 867 - Pick up truck - To replace 2018 GMC Sierra TR# 10019 868 - Pick up truck - To replace 2018 GMC Sierra TR# 10020 869 - John Deere Tractor with attachments - To replace 2018 JD M509 91 - Dual Ax4 Trailer - Replacement	987,000 70,000 7,000 7,000 400,000 110,000 		238,000 - 8,000 60,000 - - - 170,000 - - - - - - - -	563,000 - 8,000	- 11,180,000 - 10,000 - - - - - - - 11,000,000 80,000 - - - - - 11,000,000	10,000 - - - - - - - 600,000 - - - - - -	10,000 	- 10,000 - 10,000 	- 665,000 - 10,000	790,000 - 10,000	45,000 17,140,000 70,000 90,000 65,000 125,000 110,000 110,000 400,000 400,000 400,000 30,000 255,000 70,000 160,000
986 - Vehicle Transportation Services-General 169 - Pickup - To replace 2015 GMC Pickup Truck TR# 10018 237 - Miscellaneous Road Equipment 264 - Equipment Float - To replace 1997 King 266 - SUV - To replace 2015 GMC TR# 15002 354 - Brush Chipper - To replace 2008 Brush Chipper 484 - Tandem Axle Dump Truck and Plow Unit - To replace 2015 International TR# 20036 485 - Replace 1 Tonne Dump Truck - To replace 2015 GMC TR# 25017 609 - Sidewalk Tractor and Attachment - Addition to Fleet 610 - Grade All 4x4 - Excavator for ditches and tree trimming - Addition to Fleet 610 - Grade Dump Truck and Plow Unit - To replace 2016 International TR# 20037 655 - PW Ops Centre - New PWs Yard 666 - Transportation Master Plan 866 - Backhoe with Breaker and Packer - To replace 2018 John Deere 410L 867 - Pick up truck - To replace 2018 GMC Sierra TR#10019 868 - Pick up truck - To replace 2018 GMC Sierra TR#10020 869 - John Deere Tractor with attachments - To replace 2018 JD M509 91 - Dual Axle Trailer - Replace TR# 10021	987,000 70,000 7,000 - - - - 400,000 110,000 - - - 400,000 - - - - - - - - - - - - - - - - -	497,000 -7,000 -65,000 125,000 	- 238,000 - 8,000 - 9,000 	563,000 - 8,000 - - - - - - - - - - - - -	- 11,180,000 - 10,000	10,000 	- 10,000 - - - - - - - - - - - - - - - - -	- 10,000 - 10,000 	- 665,000 - 10,000 	- 790,000 - 10,000	45,000 17,140,000 70,000 90,000 60,000 65,000 125,000 400,000 170,000 600,000 400,000 13,0000 80,000 70,000 70,000 160,000
986 - Vehicle Transportation Services-General 169 - Pickup - To replace 2015 GMC Pickup Truck TR# 10018 237 - Miscellaneous Road Equipment 264 - Equipment Float - To replace 1997 King 266 - SUV - To replace 2015 GMC TR# 15002 354 - Brush Chipper - To replace 2008 Brush Chipper 484 - Tandem Axle Dump Truck and Plow Unit - To replace 2015 International TR# 20036 485 - Replace 1 Tonne Dump Truck - To replace 2015 GMC TR# 25017 609 - Sidewalk Tractor and Attachment - Addition to Fleet 610 - Grade All 4x4 - Excavator for ditches and tree trimming - Addition to Fleet 642 - Tandem Dump Truck and Plow Unit - To replace 2016 International TR# 20037 655 - PW Ops Centre - New PWs Yard 666 - Transportation Master Plan 866 - Backhoe with Breaker and Packer - To replace 2018 John Deere 410L 867 - Pick up truck - To replace 2018 GMC Sierra TR# 10019 868 - Pick up truck - To replace 2018 GMC Sierra TR# 10020 869 - John Deere Tractor with attachments - To replace 2018 JD M509 91 - Dual Ax4 Trailer - Replacement	987,000 70,000 7,000 - - - - 400,000 110,000 - 400,000 - - - - - - - - - - - - -	497,000 - 7,000 - 65,000 125,000 - - - - 300,000 - - - - - - - - - - - - - - - - -	238,000 - 8,000 60,000 - - - - 170,000 - - - - - - - - - - - - - - - - -	563,000 8,000 255,000 70,000 160,000	- 11,180,000 - 10,000 - - - - - - - 11,000,000 80,000 - - - - - 11,000,000	10,000 10,000 		- 10,000 - 10,000 	- 665,000 - 10,000 	790,000 10,000	45,000 17,140,000 90,000 90,000 65,000 125,000 110,000 170,000 110,000 170,000 180,000 70,000 160,000 10,000 110,000 110,000 110,000 110,000 110,000 110,000 110,000 110,000 110,000 110,000 110,000 110,000 110,000 110,000 1330,000
986 - Vehicle Transportation Services-General 169 - Pickup - To replace 2015 GMC Pickup Truck TR# 10018 237 - Miscellaneous Road Equipment 264 - Equipment Float - To replace 1997 King 266 - SUV - To replace 2015 GMC TR# 15002 354 - Brush Chipper - To replace 2008 Brush Chipper 484 - Tandem Axle Dump Truck and Plow Unit - To replace 2015 International TR# 20036 485 - Replace 1 Tonne Dump Truck - To replace 2015 GMC TR# 25017 609 - Sidewalk Tractor and Attachment - Addition to Fleet 610 - Grade All 4x4 - Excavator for ditches and tree trimming - Addition to Fleet 612 - Tandem Dump Truck and Plow Unit - To replace 2016 International TR# 20037 655 - PW Ops Centre - New PWs Yard 666 - Transportation Master Plan 866 - Backhoe with Breaker and Packer - To replace 2018 John Deere 410L 967 - Pick up truck - To replace 2018 GMC Sierra TR#10019 868 - Pick up truck - To replace 2018 GMC Sierra TR#10019 869 - John Deere Tractor with attachments - To replace 2018 JD M509 91 - Dual Axle Trailer - Replacement 92 - Pickup Truck + To Replace TR# 10021 94 - Single Axle Trailer - Replacement 1125 - Replace Tandem Truck 20038	987,000 70,000 7,000 7,000 		- 238,000 - 8,000 60,000 	563,000 8,000 255,000 70,000 70,000 160,000	- 11,180,000 - 10,000 	10,000 - - - - - - - 600,000 - - - - - - - - - - - - - - - - -	- 10,000 - - - - - - - - - - - - - - - - -		- 665,000 - 10,000 		45,000 17,140,000 70,000 90,000 60,000 65,000 125,000 400,000 170,000 600,000 400,000 11,300,000 70,000 70,000 10,000 10,000 10,000 10,000 330,000 330,000
986 - Vehicle  Transportation Services-General 169 - Pickup - To replace 2015 GMC Pickup Truck TR# 10018 237 - Miscellaneous Road Equipment 264 - Equipment Float - To replace 1997 King 266 - SUV - To replace 2015 GMC TR# 15002 354 - Brush Chipper - To replace 2008 Brush Chipper 484 - Tandem Axle Dump Truck and Plow Unit - To replace 2015 International TR# 20036 485 - Replace 1 Tonne Dump Truck - To replace 2015 GMC TR# 25017 609 - Sidewalk Tractor and Attachment - Addition to Fleet 610 - Grade All 4x4- Excavator for ditches and tree trimming - Addition to Fleet 642 - Tandem Dump Truck and Plow Unit - To replace 2016 International TR# 20037 655 - PW Ops Centre - New PWs Yard 666 - Transportation Master Plan 866 - Backhoe with Breaker and Packer - To replace 2018 John Deere 410L 867 - Pick up truck - To replace 2018 GMC Sierra TR# 10020 869 - John Deere Tractor with attachments - To replace 2018 JD M509 91 - Dual Axle Trailer - Replacement 92 - Pickup Truck - To Replace TR# 10021 94 - Single Axle Trailer - Replacement 1125 - Replace Tandem Truck 20039 1126 - Replace Tandem Truck 20039 1127 - Replace Tandem Truck 20040	987,000 70,000 7,000 - - - 400,000 110,000 - 400,000 - - - - - - - - - - - - -		238,000 - 8,000 60,000 - - - - 170,000 - - - - - - - - - - - - - - - - -	563,000 - 8,000 255,000 70,000 70,000	- 11,180,000 - 10,000 	10,000 10,000 	- 10,000 	- 10,000 - 10,000 	- 665,000 - 10,000	- 790,000 - 10,000	45,000 17,140,000 90,000 90,000 65,000 125,000 110,000 100,000 400,000 400,000 110,000 100,000 11,000 70,000 10,000 10,000 30,000 30,000 330,000 330,000
986 - Vehicle Transportation Services-General 169 - Pickup - To replace 2015 GMC Pickup Truck TR# 10018 237 - Miscellaneous Road Equipment 264 - Equipment Float - To replace 1997 King 266 - SUV - To replace 2015 GMC TR# 15002 354 - Brush Chipper - To replace 2008 Brush Chipper 484 - Tandem Axle Dump Truck and Plow Unit - To replace 2015 International TR# 20036 485 - Replace 1 Tonne Dump Truck and Plow Unit - To replace 2015 International TR# 20036 690 - Sidewalk Tractor and Attachment - Addition to Fleet 610 - Grade All 4x4 - Excavator for ditches and tree trimming - Addition to Fleet 610 - Grade All 4x4 - Excavator for ditches and tree trimming - Addition to Fleet 622 - Tandem Dump Truck and Plow Unit - To replace 2016 International TR# 20037 655 - PW Ops Centre - New PWs Yard 666 - Transportation Master Plan 866 - Backhos with Breaker and Packer - To replace 2018 John Deere 410L 867 - Pick up truck - To replace 2018 GMC Sierra TR#10019 868 - Pick up truck - To replace 2018 GMC Sierra TR#10020 869 - John Deere Tractor with attachments - To replace 2018 JD M509 91 - Dual Axle Trailer - Replacement 92 - Pickup Truck - To Replace TR# 10021 94 - Single Axle Trailer - Replacement 1125 - Replace Tandem Truck 20039 1126 - Replace Tandem Truck 20039 1127 - Replace Tandem Truck 20040 1128 - Replace Tandem Truck 20040 1128 - Replace Tandem Truck 20040	987,000 70,000 70,000 400,000 110,000		- 238,000 - 8,000 60,000 	563,000	- 11,180,000 - 10,000	10,000 	- 10,000	- 10,000 - 10,000 	- 665,000 - 10,000	- 790,000 - 10,000	45,000 17,140,000 70,000 90,000 60,000 65,000 125,000 110,000 600,000 600,000 113,000 600,000 11,300,000 600,000 11,300,000 11,300,000 11,300,000 11,300,000 11,300,000 11,300,000 11,300,000 11,300,000 11,300,000 11,300,000 11,300,000 11,300,000 11,300,000 11,300,000 11,300,000 11,0000 11,0000 11,0000 11,0000 11,0000 11,0000 11,0000 11,0000 11,0000 11,0000 11,0000 11,0000 11,0000 11,0000 11,0000 11,0000 11,0000 11,0000
986 - Vehicle Transportation Services-General 169 - Pickup - To replace 2015 GMC Pickup Truck TR# 10018 237 - Miscellaneous Road Equipment 264 - Equipment Float - To replace 1997 King 266 - SUV - To replace 2015 GMC TR# 15002 354 - Brush Chipper - To replace 2008 Brush Chipper 484 - Tandem Axle Dump Truck and Plow Unit - To replace 2015 International TR# 20036 485 - Replace 1 Tonne Dump Truck - To replace 2015 GMC TR# 25017 609 - Sidewalk Tractor and Attachment - Addition to Fleet 610 - Grade All 4x4 - Excavator for ditches and tree trimming - Addition to Fleet 610 - Grade All 4x4 - Excavator for ditches and tree trimming - Addition to Fleet 655 - PW Ops Centre - New PWS Yard 666 - Transportation Master Plan 666 - Backhoe with Breaker and Packer - To replace 2018 International TR# 20037 666 - Backhoe with Breaker and Packer - To replace 2018 John Deere 410L 867 - Pick up truck - To replace 2018 GMC Sierra TR# 10020 868 - John Deere Tractor with attachments - To replace 2018 JD M509 91 - Dual Axle Trailer - Replacement 92 - Pickup Truck - To Replace TR# 10021 94 - Single Axle Trailer - Replacement 1125 - Replace Tandem Truck 20038 1127 - Replace Back Hoe 35019 and attachments 1129 - Replace Pick Up Truth - 105 TR# 10024	987,000 70,000 7,000 	300,000	- 238,000 - 8,000 - 60,000	563,000	- 11,180,000 - 10,000 	10,000 10,000 	- 10,000 - - - - - - - - - - - - - - - - -	- 10,000 - 10,000 	- 665,000 - 10,000 		45,000 17,140,000 70,000 90,000 60,000 65,000 125,000 110,000 600,000 400,000 400,000 70,000 70,000 100,000
1986 - Vehicle Transportation Services-General 169 - Pickup - To replace 2015 GMC Pickup Truck TR# 10018 237 - Miscellaneous Road Equipment 264 - Equipment Float - To replace 1997 King 266 - SUV - To replace 2015 GMC TR# 15002 354 - Brush Chipper - To replace 2008 Brush Chipper 448 - Tandem Axle Dump Truck and Plow Unit - To replace 2015 International TR# 20036 485 - Replace 1 Tonne Dump Truck - To replace 2015 GMC TR# 25017 609 - Sidewalk Tractor and Attachment - Addition to Fleet 610 - Grade All 4x4 - Excavator for ditches and tree trimming - Addition to Fleet 642 - Tandem Dump Truck and Plow Unit - To replace 2016 International TR# 20037 655 - PW Ops Centre - New PWs Yard 666 - Transportation Master Plan 866 - Backhoe with Breaker and Packer - To replace 2018 John Deere 410L 867 - Pick up truck - To replace 2018 GMC Sierra TR# 10019 868 - Pick up truck - To replace 2018 GMC Sierra TR# 10020 869 - John Deere Tractor with attachments - To replace 2018 JD M509 91 - Dual Ax4 Trailer - Replacement 92 - Pickup Truck - To Replace TR# 10021 94 - Single Ax4 Trailer - Replacement 1125 - Replace Tandem Truck 20039 1126 - Replace Tandem Truck 20039 1127 - Replace Tandem Truck 20039 1128 - Replace Back Hoe 35019 and attachments 1129 - Replace Pick Up TR# 10024			- 238,000 - 8,000 60,000 	563,000	- 11,180,000 - 10,000 	10,000 - - - - - - 600,000 - - - - - - - - - - - - -	- 10,000 - - - - - - - - - - - - - - - - -	- 10,000 - 10,000 	- 665,000 - 10,000	- 790,000 - 10,000	45,000 17,140,000 90,000 90,000 65,000 125,000 110,000 110,000 110,000 110,000 110,000 110,000 110,000 10,0
986 - Vehicle Transportation Services-General 169 - Pickup - To replace 2015 GMC Pickup Truck TR# 10018 237 - Miscellaneous Road Equipment 264 - Equipment Float - To replace 1997 King 266 - SUV - To replace 2015 GMC TR# 15002 354 - Brush Chipper - To replace 2008 Brush Chipper 484 - Tandem Axle Dump Truck and Plow Unit - To replace 2015 International TR# 20036 485 - Replace 1 Tonne Dump Truck - To replace 2015 GMC TR# 25017 609 - Sidewalk Tractor and Attachment - Addition to Fleet 610 - Grade All 4x4 - Excavator for ditches and tree trimming - Addition to Fleet 610 - Grade All 4x4 - Excavator for ditches and tree trimming - Addition to Fleet 642 - Tandem Dump Truck and Plow Unit - To replace 2016 International TR# 20037 655 - PW Ops Centre - New PWs Yard 666 - Transportation Master Plan 866 - Backhoe with Breaker and Packer - To replace 2018 John Deere 410L 967 - Pick up truck - To replace 2018 GMC Sierra TR#10019 868 - Pick up truck - To replace 2018 GMC Sierra TR#10019 868 - John Deere Tractor with attachments - To replace 2018 JD M509 91 - Dual Axle Trailer - Replacement 92 - Pickup Truck - To Replace TR# 10021 94 - Single Axle Trailer - Replacement 1125 - Replace Tandem Truck 20038 1127 - Replace Tandem Truck 20038 1127 - Replace Tandem Truck 20040 1128 - Replace Tandem Truck 20040 1128 - Replace Back Hoe 35019 and attachments 1129 - Replace Pick Up TR# 10024 1130 - Replace Pick Up TR# 10025	987,000 70,000 7,000 - - 400,000 110,000 - 400,000 - - - - - - - - - - - - -		- 238,000 - 8,000 - 0,000	563,000 8,000 255,000 70,000 160,000	- 11,180,000 - 10,000 	10,000 - 10,000 - 1 - 1 - 1 - 1 - 1 - 1 - 1 - 1 - 1 - 1	- 10,000 - - - - - - - - - - - - - - - - -	- 10,000 - 10,000 	- 665,000 - 10,000 	790,000	45,000 17,140,000 90,000 60,000 65,000 125,000 170,000 170,000 600,000 170,000 170,000 10,000
986 - Vehicle Transportation Services-General 169 - Pickup - To replace 2015 GMC Pickup Truck TR# 10018 237 - Miscellaneous Road Equipment 264 - Equipment Float - To replace 1997 King 266 - SUV - To replace 2015 GMC TR# 15002 354 - Brush Chipper - To replace 2008 Brush Chipper 484 - Tandem Axle Dump Truck and Plow Unit - To replace 2015 International TR# 20036 485 - Replace 1 Tonne Dump Truck - To replace 2015 GMC TR# 25017 609 - Sidewalk Tractor and Attachment - Addition to Fleet 610 - Grade All 4x4 - Excavator for ditches and tree trimming - Addition to Fleet 635 - PW Ops Centre - New PWs Yard 642 - Tandem Dump Truck and Plow Unit - To replace 2016 International TR# 20037 655 - PW Ops Centre - New PWs Yard 666 - Transportation Master Plan 866 - Backhoe with Breaker and Packer - To replace 2018 John Deere 410L 867 - Pick up truck - To replace 2018 GMC Sierra TR#10019 868 - Pick up truck - To replace 2018 GMC Sierra TR# 10020 869 - John Deere Tractor with attachments - To replace 2018 JD M509 91 - Dual Axle Trailer - Replacement 92 - Pickup Truck - To Replace TR# 10021 94 - Single Axle Trailer - Replacement 1125 - Replace Tandem Truck 20039 1126 - Replace Tandem Truck 20038 1127 - Replace Tandem Truck 20038 1128 - Replace Tandem Truck 20038 1129 - Replace Tandem Truck 20038 1129 - Replace Pick Up TR# 10025 1131 - Replace Pick Up TR# 10025 1131 - Replace Pick Up TR# 10025			- 238,000 - 8,000 60,000 	563,000 - 8,000 255,000 70,000 70,000	- 11,180,000 - 10,000 	10,000 - - - - - - 600,000 - - - - - - - - - - - - -	- 10,000 - - - - - - - - - - - - - - - - -	- 10,000 - 10,000 	- 665,000 - 10,000	- 790,000 - 10,000	45,000 17,140,000 90,000 90,000 65,000 125,000 110,000 170,000 100,000 110,000 110,000 110,000 10,000
986 - Vehicle  Transportation Services-General  169 - Pickup - To replace 2015 GMC Pickup Truck TR# 10018  237 - Miscellaneous Road Equipment  264 - Equipment Float - To replace 1997 King  266 - SUV - To replace 2015 GMC TR# 15002  354 - Brush Chipper - To replace 2008 Brush Chipper  484 - Tandem Axle Dump Truck and Plow Unit - To replace 2015 International TR# 20036  485 - Replace 1 Tonne Dump Truck - To replace 2015 GMC TR# 25017  609 - Sidewalk Tractor and Attachment - Addition to Fleet  610 - Grade All 4x4 - Excavator for ditches and tree trimming - Addition to Fleet  610 - Grade All 4x4 - Excavator for ditches and tree trimming - Addition to Fleet  624 - Tandem Dump Truck and Plow Unit - To replace 2016 International TR# 20037  655 - PW Ops Centre - New PWs Yard  666 - Transportation Master Plan  866 - Backhos with Breaker and Packer - To replace 2018 John Deere 410L  867 - Pick up truck - To replace 2018 GMC Sierra TR#10019  868 - Pick up truck - To replace 2018 GMC Sierra TR#10020  869 - John Deere Tractor with attachments - To replace 2018 JD M509  91 - Dual Axle Trailer - Replacement  92 - Pickup Truck - To Replace TR# 10021  94 - Single Axle Trailer - Replacement  1125 - Replace Tandem Truck 20039  1126 - Replace Tandem Truck 20039  1127 - Replace Tandem Truck 20039  1128 - Replace Tandem Truck 20030  1129 - Replace Tandem Truck 20040  1131 - Replace Pick Up TR# 10025  1131 - Replace Pick Up TR# 10027  1133 - Replace Tandem Upmp Truck TR# 20041			- 238,000 - 8,000 - 60,000	563,000 8,000 255,000 70,000 160,000	- 11,180,000 - 10,000 11,000 10,000 10,000 10,000	10,000 10,000 	- 10,000 - - - - - - - - - - - - - - - - -	- 10,000 - 10,000 	- 665,000 - 0 10,000 	- 790,000 - 10,000	45,000 17,140,000 90,000 60,000 65,000 125,000 110,000 60,000 610,000 60,000 60,000 60,000 60,000 60,000 60,000 60,000 60,000 60,000 60,000 60,000 60,000 60,000 60,000 60,000 60,000 60,000 60,000 70,000 70,000 60,000 70,000
Transportation Services-General			- 238,000 - 8,000 60,000 	563,000	- 11,180,000 - 10,000	10,000 - 10,000 - 1 - 1 - 1 - 1 - 1 - 1 - 1 - 1 - 1 - 1	- 10,000 	- 660,000 - 10,000 	- 665,000 - 10,000	790,000	45,000 17,140,000 70,000 90,000 65,000 125,000 110,000 110,000 600,000 400,000 13,300,000 255,000 160,000 160,000 160,000 170,000 70,000 70,000 330,000 330,000 200,000 70,000 70,000 70,000 330,000 330,000 330,000 330,000 330,000 330,000 330,000 330,000 330,000 330,000 330,000 330,000 330,000 330,000 330,000 330,000
1985 - Vehicle Transportation Services-General 169 - Pickup - To replace 2015 GMC Pickup Truck TR# 10018 237 - Miscellaneous Road Equipment 264 - Equipment Float - To replace 1997 King 266 - SUV - To replace 2015 GMC TR# 15002 354 - Brush Chipper - To replace 2008 Brush Chipper 484 - Tandem Axle Dump Truck and Plow Unit - To replace 2015 International TR# 20036 485 - Replace 1 Tonne Dump Truck - To replace 2015 GMC TR# 25017 609 - Sidewalk Tractor and Attachment - Addition to Fleet 610 - Grade All 4x4 - Excavator for ditches and tree trimming - Addition to Fleet 610 - Grade All 4x4 - Excavator for ditches and tree trimming - Addition to Fleet 610 - Tansportation Master Plan 666 - Tansportation Master Plan 666 - Backhoe with Breaker and Packer - To replace 2018 John Deere 410L 967 - Pick up truck - To replace 2018 GMC Sierra TR#10019 868 - Pick up truck - To replace 2018 GMC Sierra TR#10019 868 - John Deere Tractor with attachments - To replace 2018 JD M509 91 - Dual Axle Trailer - Replacement 92 - Pickup Truck - To Replace 2018 GMC Sierra TR# 10020 94 - Single Axle Trailer - Replacement 1125 - Replace Tandem Truck 20038 1127 - Replace Tandem Truck 20038 1127 - Replace Tandem Truck 20040 1128 - Replace Tandem Truck 20040 1129 - Replace Pick Up TR# 10024 1130 - Replace Pick Up TR# 10027 1133 - Replace Pick Up TR# 10027 1133 - Replace Fick Up TR# 10027 1134 - Replace Single Axle Dump Truck TR# 20041 1135 - Replace Tindem Dump Truck TR# 20041 1136 - Replace Tindem Dump Truck TR# 20041 1137 - Replace Tindem Dump Truck TR# 20041 1138 - Replace Tindem Dump Truck TR# 20041			- 238,000 - 8,000 - 60,000	563,000 8,000 255,000 70,000 160,000	- 11,180,000 - 10,000	10,000 10,000 1 - 1 - 1 - 1 - 1 - 1 - 1 - 1 - 1 - 1 -	- 10,000 	- 120,000	- 665,000 - 10,000 - 10,000	790,000	45,000 17,140,000 90,000 60,000 65,000 125,000 170,000 60,000 170,000 170,000 110,000 110,000
Transportation Services-General			- 238,000 - 8,000 - 60,000	563,000 - 8,000 255,000 70,000 70,000	- 11,180,000 - 10,000	10,000 	- 10,000	- 10,000 - 10,000 	- 665,000 - 10,000	790,000	45,000 17,140,000 70,000 90,000 60,000 65,000 125,000 110,000 400,000 400,000 170,000 70,000 70,000 330,000 200,000 70,000 70,000 70,000 70,000 335,000 70,000 70,000 335,000 70,000 70,000 70,000 335,000 335,000 335,000 335,000 336,000
See Nehicle   Transportation Services-General			- 238,000 - 8,000 - 60,000	563,000 8,000 255,000 70,000 160,000	- 11,180,000 - 10,000	10,000 10,000 1 - 1 - 1 - 1 - 1 - 1 - 1 - 1 - 1 - 1 -	- 10,000 	- 120,000	- 665,000 - 10,000 - 10,000	790,000	45,000 17,140,000 70,000 90,000 65,000 65,000 125,000 400,000 110,000 400,000 11,300,000 70,000 10,000 10,000 330,000 330,000 70,000 70,000 70,000 70,000 10,000 335,000 330,000

#### TOWNSHIP OF WEST LINCOLN TEN YEAR CAPITAL PLAN - EXPENDITURE BY DEPARTMENT

	2025	2026	2027	2028	2029	2030	2031	2032	2033	2034	Tota <b>l</b>
Roads Paved and Unpaved	4,948,750	8,010,000	20,300,000	750,000	2,625,000	1,400,000	7,650,000	3,200,000	17,750,000	21,000,000	87,633,750
171 - Concession 7 Rd Resurfacing - From South Grimsby Rd 15 to Stoney Creek Townline	-	-	-	-	145,000	-	-	-	-	-	145,000
172 - Lincoln St., Welland St., & Niagara St., Reconstruction - off RR63 in Wellandport	-	-	450,000	-	-	-	-	-	-	-	450,000
258 - Edward Ct, Leslie Ct, & Margaret St. Resurfacing 259 - Farewell Dr. Resurfacing - From Westlea Dr to Westlea Dr	-	160,000	-	-	500,000	-	-	-	-	-	500,000 160,000
261 - Erie Ave, Morgan Ave., College St., & McMurchie Ln Resurfacing	-	-		-	-		1,000,000	-	-		1,000,000
263 - South Grimsby Rd 18 Resurfacing at Regional Road 20	-	-	-	-	150,000	-	-	-	-	-	150,000
268 - Concession 2 Rd Resurfacing - From Smithville Rd (RR14) to Caistor Centre Rd	-	-	-	-	-	-	-	250,000	-	-	250,000
602 - Spring Creek Rd Extension - From Hornak Rd to SG Rd 5	300,000	-	-	-	-	-	-	-	-	-	300,000
602 - Spring Creek Rd Extension - From Hornak Rd to SG Rd 5 976 - St. Ann's Road Reconstruction - From: Twenty Mile Rd to RR 20		6,300,000	-	-		-		-		-	6,300,000
976 - St. Ann's Road Reconstruction - From: Twenty Mile Rd to RR 20	1,100,000			-				-			1,100,000
976 - St. Ann's Road Reconstruction - From: Twenty Mile Rd to RR 20	2,048,750	-	-	-	-	-	-	-	-	-	2,048,750
976 - St. Ann's Road Reconstruction - From: Twenty Mile Rd to RR 20	-	-	-	-	-	-	-	-	-	-	-
984 - 2029 - Various Roads (Surface Treatment) - TBD from Latest Pavement Management 3		-	-	-	1,100,000		-	-	-	-	1,100,000
1016 - 2030 - Various Roads (Surface Treatment) TBD from Latest Pavement Management \$		-	-	-		1,000,000 400.000		-	-	-	1,000,000 400,000
1017 - 2030 - Various Roads (Hot Mix) TBD from Latest Pavement Management System   1028 - Concession 2: Hardtop Gravel Road From Westbrook Rd to Caistor Centre	-	-	-	-	-	400,000	-	1,300,000	-		1,300,000
1030 - Concession 4 Road Hardtop Gravel Road - From: Silverdale Rd To: Gun Club Entrand	-	-	-	-	280,000	-	-	-	-	-	280,000
1031 - S. Chippawa Rd. Hard Topping From Caistor Gainsborough to Canborough Rd (RR63	-	-	-	-	450,000	-	-	-	-	-	450,000
1058 - Range Road 1 Hardtop Gravel Road - From Twenty Rd to South Grimsby Rd 10	-	-	-	-	-	-	650,000	-	-	-	650,000
1075 - 2031 - Various Roads (Surface Treatment) TBD from Latest Pavement Management \$	-	-	-	-	-	-	1,100,000	-	-	-	1,100,000
1107 - Concession 2 Rd Slope Stability - 1.8 kms east of Smithville Rd (RR14) 1114 - 2032 - Various Roads (Hot Mix) TBD from Latest Pavement Management System	-	-	-	150,000	-	-	400,000	450.000	-	-	550,000 450.000
1115 - 2032 - Various Roads (Hot Mix) TBD from Latest Pavement Management \$\footnote{3}\text{stem}	-		-	-	-			1,200,000	-		1,200,000
1116 - Mountain Rd. Resurfacing from Twenty Rd (RR69) to Township Boundary	-	250,000	-	-	-			1,200,000			250,000
1166 - South Grimsby Rd 5 - Reconstruction/Urbanization From: RR20 To: Spring Creek Rd.	-	-	7,000,000	-	-	-	-	-	-	-	7,000,000
1172 - 2033 - Various Roads (Hot Mix) TBD from Latest Pavement Management System	-	-	-	-	-	-	-	-	550,000	-	550,000
1174 - 2033 - Various Roads (Surface Treatment) TBD from Latest Pavement Management \$	-	-	-	-	-	-	-	-	1,400,000	-	1,400,000
1185 - Silverdale Road Resurfacing; from Twenty Mile Rd to Regional Road 20	1,500,000	-	-	600,000	-			-	-	-	1,500,000
1186 - Sixteen Road Resurfacing; from Silverdale to St. Ann's  1187 - Sixteen Road Resurfacing; from Caistor Centre Rd to Abingdon Rd	-	-	500,000	- 600,000		-	-	-	-	-	600,000 500,000
1188 - Abingdon Rd Resurfacing; from RR65 to Concession 5			250,000	-							250,000
1189 - Penny Lane Resurfacing	-	-	100,000	-	-	-	-	-	-	-	100,000
1190 - Twenty Road Resurfacing; from S. Grimsby Rd 10 to Allen Rd	-	400,000	-	-	-	-	-	-	-	-	400,000
1199 - Wade Rd, Wallis Ave., & Colver St. Resurfacing	-		-	-	-	-	-	-	1,300,000	-	1,300,000
1215 - Spring Creek Rd Extension-From SG Rd 5 to SG Rd 6 1215 - Spring Creek Rd Extension-From SG Rd 5 to SG Rd 6	-	500,000	5,000,000	-		-		-		-	500,000
1237 - 2034 - Various Roads - TBD from Pavement Management System			5,000,000	-				-		1,500,000	5,000,000 1,500,000
1251 - Dufferin Street Reconstruction	-	400,000	-	-	-		-	-	-	1,500,000	400,000
1253 - Spring Creek Rd Extension (TWL-Road-01) South Grimsby Road 6 ROW to New Wes	-	-	7,000,000	-	-	-	-	-	-	-	7,000,000
1254 - South Grimsby Rd 5 (TWL-Road-08), Young St to New Northerly Collector	-	-	-	-	-	-	-	-	4,500,000	-	4,500,000
1255 - South Grimsby Rd 5 (TWL-Road-09), New Northerly Collector to Spring Creek Road	-	-	-	-	-	-	4,500,000	-	-	<u> </u>	4,500,000
1256 - Industrial Park Road (TWL-Road-14), Young Street to New Northerly Collector	-	-	-	-	-	-	-	-	10.000.000	4,500,000	4,500,000 10,000,000
1257 - Industrial Park Road (TWL-Road-16), New Easterly Link to RR20 1258 - Young Street (TWL-Road-23), RR14 to South Grimsby Rd 2		-	-	-	-	-	-	-	10,000,000	15,000,000	15,000,000
Bridges & Culverts	650,000	450,000	880,000	400,000	2,000,000	800,000	750,000	1,250,000	200,000	600,000	7,980,000
10 - TWL-ID-B17 Snyder Road Bridge - 0.4 km South of Twenty Rd. (RR69)	-	-	-	-	-	-	-	-,,	-	-	-
10 - TWL-ID-B17 Snyder Road Bridge - 0.4 km South of Twenty Rd. (RR69)	-	370,000	-	-	-	-	-		-	-	370,000
11 - TWL-ID-C30 Concession Road 3, 0.3 kms East of Westbrook Rd.	-	-	-	-	-	-	-	400,000	-	-	400,000
12 - TWL-ID-B33 Phillips Bridge - Abingdon Rd, 0.35 kms North of South Chippawa Rd.	-	-	-	200,000 100,000	-	-	-	-	-	-	200,000 100.000
13 - TWL-ID-B37 Bucknall Bridge, Caistor Centre Rd, 0.2 km North of Twenty Rd. (RR69)   13 - TWL-ID-B37 Bucknall Bridge, Caistor Centre Rd, 0.2 km North of Twenty Rd. (RR69)	-	-	-	100,000	600,000		-	-		-	600,000
14 - TWL-ID-B46 St. Ann's Bridge, 0.2 km South of Twenty Mile Rd.	650,000			-	- 000,000	- :		-			650,000
25 - TWL-ID-B02 Westbrook Road, 1.1 km South of Hwy 20	-	-	-	-	-	-	750,000	-	-	-	750,000
27 - TWL-ID-B07 Holder Bridge - South Grimsby Rd 8, 0.25 km South of Hwy 20	-	-	-	-	-	-	-	750,000	-	-	750,000
27 - TWL-ID-B07 Holder Bridge - South Grimsby Rd 8, 0.25 km South of Hwy 20	-	-	-	-	-	100,000	-	-	-	-	100,000
28 - TWL-ID-B09 Disher Bridge - South Grimsby Road 6, 0.15 km South of Hwy 20	-	-	100,000	-	750,000		-	-	-	-	100,000
28 - TWL-ID-B09 Disher Bridge - South Grimsby Road 6, 0.15 km South of Hwy 20 29 - TWL-ID-B14 Davis Creek Bridge - Shurie Rd, 0.75 km North of Sixteen Rd.	-	80.000	-	-	750,000	-		-		-	750,000 80,000
29 - TWL-ID-B14 Davis Creek Bridge - Shurie Rd, 0.75 km North of Sixteen Rd.		- 80,000	500,000	-	-			-			500,000
40 - Guard Rail Replacement (Various)	-	-	200,000	-	-	-	-	-	200,000	-	400,000
522 - TWL-ID-B06 Griffin Bridge - South Grimsby Rd 10, 0.4 km South of Hwy 20	-	-		-	-	-	-	-	-	600,000	600,000
522 - TWL-ID-B06 Griffin Bridge - South Grimsby Rd 10, 0.4 km South of Hwy 20	-	-	-	-	-	-	-	100,000	-	-	100,000
1070 - TWL-ID-B01 Westbrook Rd., 0.38 kms south of RR20	-	-	-	100,000	-	-	-	-	-	-	100,000
1071 - TWL-ID-B18 Silverdale Rd., 0.3 kms south of Twenty Mile Rd (RR69)	-	-	80,000	-	650,000		-	-	-	-	650,000
1071 - TWL-ID-B18 Silverdale Rd., 0.3 kms south of Twenty Mile Rd (RR69) 1072 - TWL-ID-B25 Baldwin Rd., 0.38 kms north of Canborough Rd (RR63)	-	-	80,000	-		400,000		-	-	-	80,000 400,000
1073 - TWL-ID-C34 Krick Rd., 0.8 kms south of Vaughan Rd.				-		300,000		-			300,000
						500,000					500,000

#### TOWNSHIP OF WEST LINCOLN TEN YEAR CAPITAL PLAN - EXPENDITURE BY DEPARTMENT

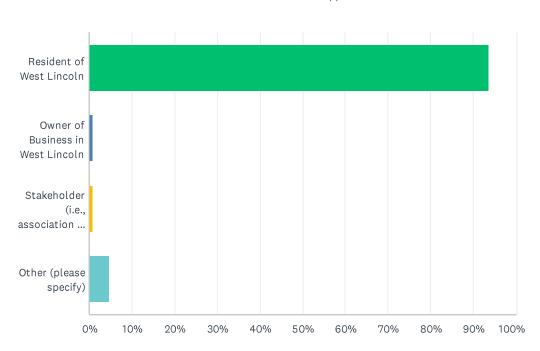
Traffic Operations & Roadside Maintenance  281 - RR 63 Canborough Rd Sidewalk - From: House # 5103 To: House # 5065 - 250m  284 - McMurchie Ln Sidewalk - From: Griffin St To: End - 60m  404 - Farewell Cres Sidewalk - From: Westlea Rd To: End - 520m  596 - Notrhidge Drive Sidewalk - From: SG Rd 5 To: End - 520m  596 - Notrhidge Drive Sidewalk - From: SG Rd 5 To: End - 520m  601 - Spring Creek Rd Sidewalk - From: SG Rd 5 To: Eulb - 310m  601 - Spring Creek Rd Sidewalk - From: Regional Rd 14 To: Hornak Rd  713 - Signs - New & Replacement  937 - RR 63 Canborough Rd Streetscaping - From: House # 5103 To: House # 5065  1036 - St. Ann's Road Reconstruction - Sidewalk Portion  1047 - St. Catharines St Sidewalk Replacement: From Frank St. to Industrial Park Rd.  1259 - Intersection Improvement South Grimsby Rd 5 & Spring Creek Rd (TWL-Junction 02)  1260 - RR14 Townline Rd Sidewalk; Canbourough Street to South Grimsby Rd 6  1261 - RR14 Thirty Road Sidewalk; South Grimsby Rd 5 to S Grimsby Rd 6 Roundabout  Wastewater  714 - Pollution Control Plan - CSO Study - Extraneous Flow Reduction Program  430 - Urban Boundary Expansion - WW-SL-004B - Wastewater Servicing (Stage 3A)  500 - Inflow & Infiltration Reduction Program  733 - Miscellaneous Wastewater Equipment  1160 - Urban Boundary Expansion - WW-SL-002 Wastewater Servicing (Stage 1)  1161 - Urban Boundary Expansion - WW-SL-002 Wastewater Servicing (Stage 1)  1162 - Urban Boundary Expansion - WW-SL-003 Wastewater Servicing (Stage 2)  1250 - Dufferin Street Sanitary Sewer Replacement  1264 - Sanitary Sewer Masterplan update	218,000	204,500 175,000 - 11,000 18,500	709,000 250,000 250,000 130,000 19,000 110,000 205,000	20,000	20,500	1,033,000	946,000 	21,000	711,000	21,000	3,904,000 250,000 250,000 175,000 130,000 110,000 201,000 200,000 200,000 900,000 920,000 920,000 920,000 17,186,000 920,000 1243,000 1,000,000 58,000 10,500,000
284 - McMurchie Ln Sidewalk - From: Griffin St To: End - 60m 404 - Farewell Cres Sidewalk - From: Westlea Rd To: End - 520m 596 - Northridge Drive Sidewalk - From: SG Rd 5 To: Bulb - 310m 601 - Spring Creek Rd Sidewalk - From: Regional Rd 14 To: Hornak Rd 713 - Signs - New & Replacement 937 - RR 63 Canborough Rd Streetscaping - From: House # 5103 To: House # 5065 1036 - St. Ann's Road Reconstruction - Sidewalk Portion 1047 - St. Catharines St Sidewalk Replacement: From Frank St. to Industrial Park Rd. 1259 - Intersection Improvement South Grimsby Rd 5 & Spring Creek Rd (TWL Junction 02) 1260 - RR14 Townline Rd Sidewalk; Canbourough Street to South Grimsby Rd 6 1261 - RR14 Thirty Road Sidewalks; South Grimsby Rd 5 to S Grimsby Rd 6 Roundabout Wastewater 374 - Pollution Control Plan - CSO Study - Extraneous Flow Reduction Program 430 - Urban Boundary Expansion - WW-SL-004B - Wastewater Servicing (Stage 3A) 500 - Inflow & Infiltration Reduction Program 733 - Miscellaneous Wastewater Equipment 1160 - Urban Boundary Expansion - WW-SL-001 Wastewater Servicing (Stage 1) 1161 - Urban Boundary Expansion - WW-SL-002 Wastewater Servicing (Stage 1) 1162 - Urban Boundary Expansion - WW-SL-003 Wastewater Servicing (Stage 1) 1163 - Urban Boundary Expansion - WW-SL-003 Wastewater Servicing (Stage 2) 1265 - Dufferin Street Sanitary Sewer Replacement 1264 - Sanitary Sewer Masterplan update Storm Sewer 295 - Storm Drainage Improvements-McMurchie Ln	- 18,000 - 200,000 200,000 200,000 - 200,000 5,000 		130,000 -19,000 200,000 -110,000 	20,000 - 20,000 	- 20,500 		25,000 - - - 21,000 - - 900,000 - - 206,000 - - 200,000 6,000	- 21,000 - 21,000 	- 21,000 - 21,000 	- - - 21,000 - - - - - - - - - - - - - - - - - -	25,000 175,000 130,000 111,000 201,000 200,000 110,000 900,000 920,000 920,000 92,000 200,000 17,186,000 1,243,000 1,000,000 58,000 10,500,000
404 - Farewell Cres Sidewalk - From: Westlea Rd To: End - 520m  596 - Northridge Drive Sidewalk - From: SG Rd 5 To: Bulb - 310m  601 - Spring Creek Rd Sidewalk - From: Regional Rd 14 To: Hornak Rd  713 - Signs - New & Replacement  937 - RR 63 Canbrough Rd Streetscaping - From: House # 5103 To: House # 5065  1036 - St. Ann's Road Reconstruction - Sidewalk Portion  1047 - St. Catharines St Sidewalk Replacement: From Frank St. to Industrial Park Rd.  1259 - Intersection Improvement South Grimsby Rd 5 & Spring Creek Rd (TWL-Junction 02)  1260 - RR14 Townline Rd Sidewalk; Canbourough Street to South Grimsby Rd 6  1261 - RR14 Thirty Road Sidewalks; Coung Street to RR20  1262 - RR20 West Street Sidewalks; South Grimsby Rd 5 to S Grimsby Rd 6 Roundabout  Wastewater  374 - Pollution Control Plan - CSO Study - Extraneous Flow Reduction Program  430 - Urban Boundary Expansion - WW-SL-004B - Wastewater Servicing (Stage 3A)  500 - Inflow & Infiltration Reduction Program  733 - Miscellaneous Wastewater Equipment  1161 - Urban Boundary Expansion - WW-SL-001 Wastewater Servicing (Stage 1)  1162 - Urban Boundary Expansion - WW-SL-003 Wastewater Servicing (Stage 1)  1162 - Urban Boundary Expansion - WW-SL-003 Wastewater Servicing (Stage 2)  1250 - Duffern Street Santary Sewer Replacement  1264 - Sanitary Sewer Masterplan update  Storm Sewer  555 - Storm Drainage Improvements-McMurchie Ln		175,000	130,000 - 19,000 200,000 110,000 200,000 5,000 	- 20,000 	20,500 - - - - - - - 280,000 - 200,000 5,000	-21,000 -21,000 	21,000 	- 21,000 	- 21,000 21,000 690,000 1,350,000 100,000 10,430,000 200,000 7,000	- 21,000 	175,000 130,000 130,000 11,000 201,000 200,000 110,000 900,000 690,000 920,000 17,186,000 200,000 1,243,000 1,000,000 58,000 10,550,000
596 - Northridge Drive Sidewalk - From: SG Rd 5 To: Bulb - 310m 601 - Spring Creek Rd Sidewalk - From: Regional Rd 14 To. Hornak Rd 713 - Signs - New & Replacement 937 - RR 63 Canborough Rd Streetscaping - From: House # 5103 To: House # 5065 1036 - St. Ann's Road Reconstruction - Sidewalk Portion 1047 - St. Catharines St Sidewalk Replacement. From Frank St. to Industrial Park Rd. 1259 - Intersection Improvement South Grimsby Rd 5 & Spring Creek Rd (TWL-Junction 02) 1260 - RR14 Townline Rd Sidewalk: Canbourough Street to South Grimsby Rd 6 1261 - RR14 Thirty Road Sidewalks; Young Street to RR20 1262 - RR20 West Street Sidewalks; South Grimsby Rd 5 to S Grimsby Rd 6 Roundabout Wastewater 974 - Pollution Control Plan - CSO Study - Extraneous Flow Reduction Program 430 - Urban Boundary Expansion - WW-SL-004B - Wastewater Servicing (Stage 3A) 500 - Inflow & Infiltration Reduction Program 733 - Miscellaneous Wastewater Equipment 1160 - Urban Boundary Expansion - WW-SL-001 Wastewater Servicing (Stage 1) 1161 - Urban Boundary Expansion - WW-SL-003 Wastewater Servicing (Stage 1) 1162 - Urban Boundary Expansion - WW-SL-003 Wastewater Servicing (Stage 2) 1250 - Dufferin Street Sanitary Sewer Replacement 1264 - Sanitary Sewer Masterplan update Storm Sewer 295 - Storm Drainage Improvements-McMurchie Ln	18,000 - 200,000 - - - - - 465,000 - 200,000 5,000 - - 60,000 - - -	11,000 18,500 	130,000 - 19,000 200,000 - 110,000 10,000 205,000 200,000 5,000	20,000 	20,500 - - - - - - - 280,000 - 200,000 5,000	21,000 	21,000 	21,000 - - - - - - - 14,007,000 - - - 7,000 10,500,000	21,000 	- 21,000 - - - - - - - - - - - - - - - - - -	130,000 11,000 201,000 201,000 200,000 110,000 900,000 920,000 92,000 92,000 17,186,000 200,000 1,243,000 1,000,000 58,000
601 - Spring Creek Rd Sidewalk - From: Regional Rd 14 To: Hornak Rd 713 - Signs - New & Replacement 937 - RR 63 Canborough Rd Streetscaping - From: House # 5103 To: House # 5065 1036 - St. Ann's Road Reconstruction - Sidewalk Portion 1047 - St. Catharines St Sidewalk Replacement: From Frank St. to Industrial Park Rd. 1259 - Intersection Improvement South Grimsby Rd 5 & Spring Creek Rd (TWL-Junction 02) 1260 - RR14 Townline Rd Sidewalks, Canbourough Street to South Grimsby Rd 6 1261 - RR14 Thirty Road Sidewalks; Young Street to RR20 1262 - RR20 West Street Sidewalks; South Grimsby Rd 5 to S Grimsby Rd 6 Roundabout Wastewater 374 - Pollution Control Plan - CSO Study - Extraneous Flow Reduction Program 430 - Urban Boundary Expansion - WW-SL-004B - Wastewater Servicing (Stage 3A) 500 - Inflow & Infiltration Reduction Program 733 - Miscellaneous Wastewater Equipment 1160 - Urban Boundary Expansion - WW-SL-001 Wastewater Servicing (Stage 1) 1161 - Urban Boundary Expansion - WW-SL-003 Wastewater Servicing (Stage 1) 1162 - Urban Boundary Expansion - WW-SL-003 Wastewater Servicing (Stage 2) 1250 - Duffern Street Sanitary Sewer Replacement 1264 - Sanitary Sewer Masterplan update Storm Sewer 295 - Storm Drainage Improvements-McMurchie Ln	- 18,000 - 200,000 	11,000 18,500 - - - - - - - - - - - - - - - - - -	19,000 200,000 - 110,000 - - - - 205,000 - - 200,000 5,000 - - - -	20,000 	20,500 	21,000 	21,000 	- 21,000 	21,000 - - - - - 690,000 - - 1,350,000 100,000 1,043,000 200,000 7,000	- 21,000 	11,000 201,000 200,000 200,000 110,000 900,000 690,000 920,000 92,000 200,000 1,146,000 1,243,000 1,000,000 58,000 10,550,000
713 - Signs - New & Replacement 937 - RR 63 Canborough Rd Streetscaping - From: House # 5103 To: House # 5065 1036 - St. Ann's Road Reconstruction - Sidewalk Portion 1047 - St. Catharines St Sidewalk Replacement: From Frank St, to Industrial Park Rd. 1259 - Intersection Improvement South Grimsby Rd 5 & Spring Creek Rd (TWL-Junction 02) 1260 - RR14 Townline Rd Sidewalk: Canbourough Street to South Grimsby Rd 6 1261 - RR14 Thirty Road Sidewalks; Young Street to RR20 1262 - RR20 West Street Sidewalks; Young Street to RR20 1262 - RR20 West Street Sidewalks; South Grimsby Rd 5 to S Grimsby Rd 6 Roundabout Wastewater 974 - Pollution Control Plan - CSO Study - Extraneous Flow Reduction Program 430 - Urban Boundary Expansion - WW-SL-004B - Wastewater Servicing (Stage 3A) 500 - Inflow & Infiltration Reduction Program 133 - Miscellaneous Wastewater Equipment 1160 - Urban Boundary Expansion - WW-SL-001 Wastewater Servicing (Stage 1) 1161 - Urban Boundary Expansion - WW-SL-003 Wastewater Servicing (Stage 1) 1162 - Urban Boundary Expansion - WW-SL-003 Wastewater Servicing (Stage 2) 1250 - Dufferin Street Sanitary Sewer Replacement 1264 - Sanitary Sewer Masterplan update Storm Sewer 295 - Storm Drainage Improvements-McMurchie Ln	18,000 - 200,000 - - - 465,000 - 200,000 5,000 - - 60,000 - 965,000	18,500 	19,000 200,000 	20,000 	20,500 - - - - - - - - 280,000 - - 200,000 5,000	21,000 - - - - - - - 920,000 92,000 6,000 - - - - - - - - - - - - -	21,000 - - - 900,000 - - - 206,000 - - 200,000 6,000 -	21,000 - - - - - - - 14,007,000 - - - - 7,000 10,500,000	21,000 - - - 690,000 - - 1,350,000 100,000 1,043,000 200,000 7,000	21,000 - - - - - - - - - - - - -	201,000 200,000 200,000 110,000 900,000 920,000 92,000 17,186,000 200,000 1,243,000 1,000,000 58,000
937 - RR 63 Canborough Rd Streetscaping - From: House # 5103 To: House # 5065 1036 - St. Ann's Road Reconstruction - Sidewalk Portion 1047 - St. Catharines St Sidewalk Replacement: From Frank St, to Industrial Park Rd. 1259 - Intersection Improvement South Grimsby Rd 5 & Spring Creek Rd (TWL-Junction 02) 1260 - RR14 Townline Rd Sidewalk: Canbourough Street to South Grimsby Rd 6 1261 - RR14 Thirty Road Sidewalk: Anabourough Street to South Grimsby Rd 6 1262 - RR20 West Street Sidewalks; South Grimsby Rd 5 to S Grimsby Rd 6 Roundabout Wastewater 374 - Pollution Control Plan - CSO Study - Extraneous Flow Reduction Program 430 - Urban Boundary Expansion - WW-SL-004B - Wastewater Servicing (Stage 3A) 500 - Inflow & Infiltration Reduction Program 733 - Miscellaneous Wastewater Equipment 1160 - Urban Boundary Expansion - WW-SL-001 Wastewater Servicing (Stage 1) 1161 - Urban Boundary Expansion - WW-SL-003 Wastewater Servicing (Stage 1) 1162 - Urban Boundary Expansion - WW-SL-003 Wastewater Servicing (Stage 2) 1250 - Dufferin Street Sanitary Sewer Replacement 1264 - Sanitary Sewer Masterplan update Storm Sewer 295 - Storm Drainage Improvements-McMurchie Ln	200,000 	555,000 	200,000 -110,000 		280,000 - 200,000 5,000	- - - - - 920,000 92,000 6,000 - - - - - -	900,000 - - - 206,000 - 200,000 6,000	14,007,000 	- - - - - - - - - - - - - - - - - - -	- - - - - - - - - - - - - - - - - - -	200,000 200,000 110,000 900,000 690,000 920,000 92,000 17,186,000 200,000 1,243,000 1,000,000 58,000
1036 - St. Am's Road Reconstruction - Sidewalk Portion 1047 - St. Catharines St Sidewalk Replacement: From Frank St, to Industrial Park Rd. 1259 - Intersection Improvement South Grimsby Rd 5 & Spring Creek Rd (TWL-Junction 02) 1260 - RR14 Townline Rd Sidewalk; Canbourough Street to South Grimsby Rd 6 1261 - RR14 Thirty Road Sidewalks; Ovung Street to RR20 1262 - RR20 West Street Sidewalks; South Grimsby Rd 5 to S Grimsby Rd 6 Roundabout Wastewater 374 - Pollution Control Plan - CSO Study - Extraneous Flow Reduction Program 430 - Urban Boundary Expansion - WW-SL-004B - Wastewater Servicing (Stage 3A) 500 - Inflow & Infiltration Reduction Program 733 - Miscellaneous Wastewater Equipment 1160 - Urban Boundary Expansion - WW-SL-001 Wastewater Servicing (Stage 1) 1161 - Urban Boundary Expansion - WW-SL-002 Wastewater Servicing (Stage 1) 1162 - Urban Boundary Expansion - WW-SL-003 Wastewater Servicing (Stage 2) 1250 - Duffern Street Sanitary Sewer Replacement 1264 - Sanitary Sewer Masterplan update Storn Bower  Storn Drainage Improvements-McMurchie Ln	200,000	555,000 5,000 5,000 550,000 550,000	110,000 	- - - - - 105,000 100,000 - - 5,000		- - - 920,000 92,000 6,000 - - - 6,000	- 900,000 - - - 206,000 - 200,000 6,000	- - - - - 14,007,000 - - - - 7,000 10,500,000	- - - 690,000 - - - 1,350,000 100,000 1,043,000 200,000 7,000	- - - - - - - - - - - - - - - - - - -	200,000 110,000 900,000 690,000 920,000 92,000 200,000 1,243,000 1,000,000 1,500,000
1047 - St. Catharines St Sidewalk Replacement: From Frank St, to Industrial Park Rd. 1259 - Intersection Improvement South Grimsby Rd 5 & Spring Creek Rd (TWL-Junction 02) 1260 - RR14 Townline Rd Sidewalk; Canbourough Street to South Grimsby Rd 6 1261 - RR14 Thirty Road Sidewalks; Young Street to RR20 1262 - RR20 West Street Sidewalks; South Grimsby Rd 5 to S Grimsby Rd 6 Roundabout Wastewater 374 - Pollution Control Plan - CSO Study - Extraneous Flow Reduction Program 430 - Urban Boundary Expansion - WW-SL-004B - Wastewater Servicing (Stage 3A) 500 - Inflow & Infiltration Reduction Program 733 - Miscellaneous Wastewater Equipment 1160 - Urban Boundary Expansion - WW-SL-001 Wastewater Servicing (Stage 1) 1161 - Urban Boundary Expansion - WW-SL-003 Wastewater Servicing (Stage 1) 1162 - Urban Boundary Expansion - WW-SL-003 Wastewater Servicing (Stage 2) 1250 - Dufferin Street Sanitary Sewer Replacement 1264 - Sanitary Sewer Masterplan update Storm Sewer 295 - Storm Drainage Improvements-McMurchie Ln			110,000 - - - - 205,000 - - 200,000 5,000 - - - - - - - - - - - - -	105,000 100,000 - 5,000	280,000 - 200,000 5,000	- 920,000 92,000 6,000 - - - 6,000	900,000 	- - - - - 14,007,000 - - - 7,000 10,500,000	- 690,000 - - 1,350,000 100,000 1,043,000 200,000 7,000	- - - - 7,000 - - 7,000	110,000 900,000 690,000 920,000 92,000 17,186,000 200,000 1,243,000 1,000,000 58,000
1259 - Intersection Improvement South Grimsby Rd 5 & Spring Creek Rd (TWL-Junction 02) 1260 - RR14 Townline Rd Sidewalk; Canbourough Street to South Grimsby Rd 6 1261 - RR14 Thirty Road Sidewalks; Young Street to RR20 1262 - RR20 West Street Sidewalks; South Grimsby Rd 5 to S Grimsby Rd 6 Roundabout Wastewater 374 - Pollution Control Plan - CSO Study - Extraneous Flow Reduction Program 430 - Urban Boundary Expansion - WW-SL-004B - Wastewater Servicing (Stage 3A) 500 - Inflow & Infiltration Reduction Program 733 - Miscellaneous Wastewater Equipment 1160 - Urban Boundary Expansion - WW-SL-001 Wastewater Servicing (Stage 1) 1161 - Urban Boundary Expansion - WW-SL-003 Wastewater Servicing (Stage 1) 1162 - Urban Boundary Expansion - WW-SL-003 Wastewater Servicing (Stage 2) 1250 - Dufferin Street Sanitary Sewer Replacement 1264 - Sanitary Sewer Masterplan update Storm Sewer 295 - Storm Drainage Improvements-McMurchie Ln	- 465,000 - 200,000 200,000 5,000 - - 60,000 - 965,000	555,000 	- - - 205,000 - - - 200,000 5,000 - - - - -	- - - 105,000 100,000 - - 5,000 - -	280,000 - 200,000 5,000	920,000 92,000 6,000 - - - 6,000	900,000 - - - 206,000 - 200,000 6,000	- - - 14,007,000 - - - - 7,000 10,500,000	- 690,000 - - - 1,350,000 100,000 1,043,000 200,000 7,000	- - - 7,000 - - - 7,000	900,000 690,000 920,000 92,000 17,186,000 200,000 1,243,000 1,000,000 58,000 10,500,000
1260 - RR14 Townline Rd Sidewalk; Canbourough Street to South Grimsby Rd 6 1261 - RR14 Thirk Road Sidewalks; Young Street to RR20 1262 - RR20 West Street Sidewalks; South Grimsby Rd 5 to S Grimsby Rd 6 Roundabout Wastewater 374 - Pollution Control Plan - CSO Study - Extraneous Flow Reduction Program 430 - Urban Boundary Expansion - WW-SL-004B - Wastewater Servicing (Stage 3A) 500 - Inflow & Infiltration Reduction Program 733 - Miscellaneous Wastewater Equipment 1160 - Urban Boundary Expansion - WW-SL-001 Wastewater Servicing (Stage 1) 1161 - Urban Boundary Expansion - WW-SL-002 Wastewater Servicing (Stage 1) 1162 - Urban Boundary Expansion - WW-SL-003 Wastewater Servicing (Stage 1) 1250 - Dufferin Street Sanitary Sewer Replacement 1264 - Sanitary Sewer Masterplan update Storm Sewer 295 - Storm Drainage Improvements-McMurchie Ln	- 465,000 - 200,000 200,000 5,000 - - 60,000 - 965,000	555,000 	- 205,000 - 200,000 5,000 - - - -	- 105,000 100,000 - - 5,000	280,000 - 200,000 5,000	920,000 92,000 6,000 - - - 6,000	206,000 - 200,000 6,000	- - 14,007,000 - - - - 7,000 10,500,000	690,000 - - 1,350,000 100,000 1,043,000 200,000 7,000 -	- - 7,000 - - - 7,000	690,000 920,000 92,000 17,186,000 200,000 1,243,000 1,000,000 58,000 10,500,000
1261 - RR14 Thirty Road Sidewalks; Young Street to RR20 1262 - RR20 West Street Sidewalks; South Grimsby Rd 5 to S Grimsby Rd 6 Roundabout Wastewater 374 - Pollution Control Plan - CSO Study - Extraneous Flow Reduction Program 430 - Urban Boundary Expansion - WW-SL-004B - Wastewater Servicing (Stage 3A) 500 - Inflow & Infiltration Reduction Program 733 - Miscellaneous Wastewater Equipment 1160 - Urban Boundary Expansion - WW-SL-001 Wastewater Servicing (Stage 1) 1161 - Urban Boundary Expansion - WW-SL-003 Wastewater Servicing (Stage 1) 1162 - Urban Boundary Expansion - WW-SL-003 Wastewater Servicing (Stage 2) 1260 - Dufferin Street Sanitary Sewer Replacement 1264 - Sanitary Sewer Masterplan update Storm Sewer 295 - Storm Drainage Improvements-McMurchie Ln	- 465,000 - 200,000 200,000 5,000 - - 60,000 - 965,000	555,000 - - - 5,000 - - - 550,000 - 550,000	- 205,000 - - 200,000 5,000 - - - -	- 105,000 100,000 - 5,000 - -	- 280,000 - - 200,000 5,000 - -	920,000 92,000 6,000 - - - 6,000 -	- 206,000 - - 200,000 6,000	- - 14,007,000 - - - - 7,000 10,500,000	- 1,350,000 100,000 1,043,000 200,000 7,000	7,000 - - - 7,000	920,000 92,000 17,186,000 200,000 1,243,000 1,000,000 58,000 10,500,000
1262 - RR20 West Street Sidewalks; South Grimsby Rd 5 to S Grimsby Rd 6 Roundabout Wastewater 374 - Pollution Control Plan - CSO Study - Extraneous Flow Reduction Program 430 - Urban Boundary Expansion - WW-SL-004B - Wastewater Servicing (Stage 3A) 500 - Inflow & Infiltration Reduction Program 733 - Miscellaneous Wastewater Equipment 1160 - Urban Boundary Expansion - WW-SL-001 Wastewater Servicing (Stage 1) 1161 - Urban Boundary Expansion - WW-SL-002 Wastewater Servicing (Stage 1) 1162 - Urban Boundary Expansion - WW-SL-003 Wastewater Servicing (Stage 2) 1250 - Dufferin Street Sanitary Sewer Replacement 1264 - Sanitary Sewer Masterplan update Storm Sewer Storm Drainage Improvements-McMurchie Ln	- 465,000 - 200,000 200,000 5,000 - - 60,000 - 965,000	555,000 - - - 5,000 - - - 550,000 - 590,000	- 205,000 - - - 200,000 5,000 - - - - -	- 105,000 100,000 - - 5,000 - -	280,000 - - 200,000 5,000 - -	92,000 6,000 - - - 6,000 -	- 206,000 - - 200,000 6,000	- 14,007,000 - - - - 7,000 10,500,000	- 1,350,000 100,000 1,043,000 200,000 7,000	7,000 - - - 7,000	92,000 17,186,000 200,000 1,243,000 1,000,000 58,000 10,500,000
Wastewater 374 - Pollution Control Plan - CSO Study - Extraneous Flow Reduction Program 430 - Urban Boundary Expansion - WW-SL-004B - Wastewater Servicing (Stage 3A) 500 - Inflow & Infiltration Reduction Program 733 - Miscellaneous Wastewater Equipment 1160 - Urban Boundary Expansion - WW-SL-001 Wastewater Servicing (Stage 1) 1161 - Urban Boundary Expansion - WW-SL-002 Wastewater Servicing (Stage 1) 1162 - Urban Boundary Expansion - WW-SL-003 Wastewater Servicing (Stage 1) 1260 - Dufferin Street Sanitary Sewer Replacement 1264 - Sanitary Sewer Masterplan update Storm Sewer 295 - Storm Drainage Improvements-McMurchie Ln	465,000 - 200,000 200,000 5,000 - - 60,000 - 965,000	555,000 - - - 5,000 - - - - 550,000 - 590,000	205,000 - - 200,000 5,000 - - - -	105,000 100,000 - - 5,000 - -	280,000 - - 200,000 5,000 -	6,000 - - - 6,000 -	206,000 - - 200,000 6,000	14,007,000 - - - - 7,000 10,500,000	1,350,000 100,000 1,043,000 200,000 7,000	7,000 - - - - 7,000 -	17,186,000 200,000 1,243,000 1,000,000 58,000 10,500,000
374 - Pollution Control Plan - CSO Study - Extraneous Flow Reduction Program 430 - Urban Boundary Expansion - WW-SL-004B - Wastewater Servicing (Stage 3A) 500 - Inflow & Infiltration Reduction Program 733 - Miscellaneous Wastewater Equipment 1160 - Urban Boundary Expansion - WW-SL-001 Wastewater Servicing (Stage 1) 1161 - Urban Boundary Expansion - WW-SL-003 Wastewater Servicing (Stage 1) 1162 - Urban Boundary Expansion - WW-SL-003 Wastewater Servicing (Stage 2) 1250 - Dufferin Street Sanitary Sewer Replacement 1264 - Sanitary Sewer Masterplan update Storm Sewer 295 - Storm Drainage Improvements-McMurchie Ln	- 200,000 200,000 5,000 - - - 60,000 - 965,000	- - 5,000 - - - 550,000 - 590,000	- 200,000 5,000 - - - -	100,000 - - 5,000 - - -	- 200,000 5,000 - -	6,000 - -	200,000 6,000	7,000 10,500,000	100,000 1,043,000 200,000 7,000	7,000	200,000 1,243,000 1,000,000 58,000 10,500,000
430 - Urban Boundary Expansion - WW-SL-004B - Wastewater Servicing (Stage 3A) 500 - Inflow & Infiltration Reduction Program 733 - Miscellaneous Wastewater Equipment 1160 - Urban Boundary Expansion - WW-SL-001 Wastewater Servicing (Stage 1) 1161 - Urban Boundary Expansion - WW-SL-002 Wastewater Servicing (Stage 1) 1162 - Urban Boundary Expansion - WW-SL-003 Wastewater Servicing (Stage 2) 1250 - Dufferin Street Sanitary Sewer Replacement 1264 - Sanitary Sewer Masterplan update Storm Sewer 295 - Storm Drainage Improvements-McMurchie Ln	200,000 200,000 5,000 - - - 60,000 - 965,000	5,000 - - - 550,000 - 590,000	- 200,000 5,000 - - - - -	5,000 - - -	200,000 5,000 - -	- - 6,000 - -	200,000 6,000 -	7,000 10,500,000	1,043,000 200,000 7,000	7,000	1,243,000 1,000,000 58,000 10,500,000
500 - Inflow & Infiltration Reduction Program 733 - Miscellaneous Wastewater Equipment 1160 - Urban Boundary Expansion - WW-SL-001 Wastewater Servicing (Stage 1) 1161 - Urban Boundary Expansion - WW-SL-002 Wastewater Servicing (Stage 1) 1162 - Urban Boundary Expansion - WW-SL-003 Wastewater Servicing (Stage 2) 1250 - Dufferin Street Sanitary Sewer Replacement 1264 - Sanitary Sewer Masterplan update Storm Sewer 295 - Storm Drainage Improvements-McMurchie Ln	200,000 5,000 - - - 60,000 - 965,000	5,000 - - - 550,000 - 590,000	200,000 5,000 - - - - - -	5,000 - - -	200,000 5,000 - -	6,000 - -	200,000 6,000 -	7,000 10,500,000	200,000 7,000	7,000 -	1,000,000 58,000 10,500,000
733 - Miscellaneous Wastewater Equipment 1160 - Urban Boundary Expansion - WW-SL-001 Wastewater Servicing (Stage 1) 1161 - Urban Boundary Expansion - WW-SL-002 Wastewater Servicing (Stage 1) 1162 - Urban Boundary Expansion - WW-SL-003 Wastewater Servicing (Stage 2) 1260 - Dufferin Street Sanitary Sewer Replacement 1264 - Sanitary Sewer Masterplan update  Storm Sewer 295 - Storm Drainage Improvements-McMurchie Ln	5,000 - - - - 60,000 - 965,000	5,000 - - - - 550,000 - 590,000	5,000 - - - - - -	5,000 - - -	5,000	6,000 - -	6,000	7,000 10,500,000	7,000	7,000	58,000 10,500,000
1160 - Urban Boundary Expansion - WW-SL-001 Wastewater Servicing (Stage 1) 1161 - Urban Boundary Expansion - WW-SL-002 Wastewater Servicing (Stage 1) 1162 - Urban Boundary Expansion - WW-SL-003 Wastewater Servicing (Stage 2) 1250 - Dufferin Street Sanitary Sewer Replacement 1264 - Sanitary Sewer Masterplan update Storm Sewer 295 - Storm Drainage Improvements-McMurchie Ln	- - - 60,000 - 965,000	- - - 550,000 - 590,000	- - - -			-	-	10,500,000	-	-	10,500,000
1161 - Urban Boundary Expansion - WW-SL-002 Wastewater Servicing (Stage 1) 1162 - Urban Boundary Expansion - WW-SL-003 Wastewater Servicing (Stage 2) 1250 - Dufferin Street Sanitary Sewer Replacement 1264 - Sanitary Sewer Masterplan update Storm Sewer 295 - Storm Drainage Improvements-McMurchie Ln	- - 60,000 - 965,000	550,000 - 590,000	- - -	-	-	-					
1162 - Urban Boundary Expansion - WW-SL-003 Wastewater Servicing (Stage 2) 1250 - Dufferin Street Sanitary Sewer Replacement 1264 - Sanitary Sewer Masterplan update Storm Sewer 295 - Storm Drainage Improvements-McMurchie Ln	- 60,000 - 965,000	550,000 - 590,000	- - -	-			- 1	1 600 000			
1250 - Dufferin Street Sanitary Sewer Replacement 1264 - Sanitary Sewer Masterplan update Storm Sewer 295 - Storm Drainage Improvements-McMurchie Ln	60,000 - 965,000 -	550,000 - 590,000	-		-			1,000,000	-	- 1	1,600,000
1264 - Sanitary Sewer Masterplan update  Storm Sewer 295 - Storm Drainage Improvements-McMurchie Ln	965,000	590,000	-	-		-	-	1,900,000	-	-	1,900,000
1264 - Sanitary Sewer Masterplan update  Storm Sewer 295 - Storm Drainage Improvements-McMurchie Ln	-	590,000			-	-	-	-	-	-	610,000
295 - Storm Drainage Improvements-McMurchie Ln	-			-	75,000	-	-	-	-	-	75,000
	-		240,000	700,000	15,000	-	485,000	-	-	-	2,995,000
1000 Ct Apple Board Bossestruction Ctown Course Bodies	700.000	-	-	-	15,000	-	110,000	-	-	-	125,000
1032 - St. Ann's Road Reconstruction - Storm Sewer Portion	700,000	-	-	-	-	-	-	-	-	-	700,000
1182 - Townline Storm Water Management Pond	265,000	-	-	-	-	-	-	-	-	- 1	265,000
1246 - Oakdale Storm Water Management Pond	-	590,000		-	-	-	-		-		590,000
1247 - Attema Storm Water Management Pond			240,000	-		-	-	-	-		240,000
1248 - Streamside Storm Water Management Pond	-	-	-	700,000	-	-	-	-	-		700,000
1249 - Sheridan Storm Water Management Pond		-	-	-	-	-	375,000	-	-		375,000
Water	265,000	593,000	2,611,100	245,200	671,000	308,000	1,109,000	559,000	1,909,500	2,610,000	10,880,800
322 - Leak Detection Program	-	-	-	-	-	-	-	-	100,000	-	100,000
324 - Water Rate Study and Financial Plan	60,000	-	-	-	-	-	-	-	-	- 1	60,000
325 - Cube Van - To replace 2007 Chevrolet Van TR# 12004	80,000	-	-	-	-	-	- 1	-	-	- 1	80,000
420 - Water Meter Replacement Program	35,000	50,000	50,000	50,000	50,000	60,000	60,000	60,000	60,000	60,000	535,000
658 - Bulk Water Station - Replace roof shingles		-	10,000	-	-	-	-	-	-		10,000
679 - South Grimsby Rd 5 Water Main - From: Northridge Dr. To: HWY 20	-		342,000	-	-	-	- 1	-	-	-	342,000
682 - St. Catherines St. Water Main - From: Industrial Park Rd. To: Frank St		-	800,000	-		-	-		-		800,000
683 - Frank Street Water Main - From: RR20 To: RR14	-	-	120,000	-	-	-	- 1	-	-	-	120,000
684 - Griffin St. N Water Main - From: Griffin Street to McMurchie Lane	- 1	-	100,000	- 1		-	-	-	-		100,000
723 - Miscellaneous Water Equipment	5,000	5,000	5,000	5.000	5,000	6.000	6,000	6,000	6.000	6.000	55,000
743 - Water Meters - New Installation	25,000	38,000	39,100	40,200	41,000	42,000	43,000	43,000	43,500	44.000	398,800
927 - Industrial Park Rd Water Main - From: Pearson Rd to New Urban Boundary		-	800,000		-	-	-	- 1	- 1	- 1	800,000
943 - Water Loss Study	-	-		-			-	50.000			50,000
1191 - Edward Ct, Leslie Ct, & Margaret St. Watermain Replacement		- 1	100,000	_	500.000	- 1	- 1	-			600,000
1192 - Erie Ave, Morgan Ave., College St., & McMurchie Ln Watermain Replacement	-	-	,	150,000		-	1,000,000	-	-		1,150,000
1193 - Wade Rd, Wallis Ave., & Colver St. Watermain Replacement	-	-	-	-		200,000	-	-	1,700,000		1,900,000
1194 - Thompson Rd., London Rd., & Skyway Rd. Watermain Replacement	- 1	-	-	-	-	-	-	150,000	- 1,11111111111111111111111111111111111	1,000,000	1,150,000
1195 - Rock St., Silver St., Tara Pl., Ellis St., Davis St., & Mill St, Watermain Replacement		-	-	-		-	- 1	250,000	_	1,500,000	1,750,000
1243 - Water Valve Turning Machine	-	-	125,000	-	-	-	-	-	-	-	125,000
1252 - Dufferin Street Watermain Replacement	60,000	500,000	-	-	-	-	-	-	-	-	560,000
1265 - Water Master Plan Update	-	-	-	-	75,000	-	-	-	-	-	75,000
1275 - AMI Gateway Antennas	-	-	120,000	-		-	-	-	-	-	120,000
Cemeteries	-	-	25,000	35.000	-	240.000	60.000	-	-	-	360.000
450 - Cremation Columbarium - 32 niche columbarium	-	-	20,000	-	-	-	60,000	-	-	-	60,000
637 - Cemetery Software Implementation			25,000	-			-				25,000
954 - Union Cemetery - Asphalt Driveway			25,000	-	-	40,000	-	-			40,000
955 - St. Ann's Cemetery - Asphalt Driveway			-	-		50,000		-			50,000
1026 - Union Cemetery Expansion				35.000		150,000					185,000

#### TOWNSHIP OF WEST LINCOLN TEN YEAR CAPITAL PLAN - EXPENDITURE BY DEPARTMENT

	2025	2026	2027	2028	2029	2030	2031	2032	2033	2034 7	otal
Parks	158,500	189,000	295,000	109,000	318,000	1,892,500	19,500	89,500	9,500	18,000	3,098,500
137 - Split Seeder	-	-	-	-	9,000	-	-	-	-	-	9,000
138 - Miscellaneous Parks Equipment	8,500	9,000	8,000	9,000	9,000	9,500	9,500	9,500	9,500	9,500	91,000
147 - Leisureplex - New soccer field	-	-	-	-	200,000	-	-	-	-	-	200,000
149 - Field Top Dresser - Replacement	-	-	-	-	-	-	-	-	-	8,500	8,500
161 - Replace JD (2013) Utility Tractor #41002	-	-	41,000	-	-	-	-	-	-	-	41,000
22 - All Trails - Benches	-	-	10,000	-	-	-	-	-	-	-	10,000
493 - Tractor - To replace John Deere (2016) #41003	-	-	-	-	-	48,000	-	-	-	-	48,000
622 - Tractor lawn mower - To replace 2017 Kubota	-	-	40,000	-	-	-	-	-	-	-	40,000
623 - Bannerman Groomer (Baseball diamond) - To replace 2017 Bannerman	-	-	-	-	-	-	-	15,000	-	-	15,000
624 - Field Paint Liner - To replace Simplistic	-	-	6,000	-	-	-	-	-	-	-	6,000
915 - Tractor - To replace JD (2020) Utility Tractor 41004 934 - Station Meadows Playground			180,000	-				65,000			65,000 180,000
		180.000	180,000	-				-	-		180,000
935 - Thrive Development - Playground Equipment 1023 - Leisureplex Field 2 Soccer Lights - LED Conversion		180,000		100,000							100,000
1048 - Parks Furniture - Garbage Cans & Benches			10,000	100,000			10,000	-			20,000
1181 - New Wellandport Park & Shoreline Enhancements	150.000	-	10,000	-		1.835.000	10,000	-			1,985,000
1266 - West Lincoln Parks, Recreation, Library Master Plan	150,000				100.000	1,833,000	- :		- :		100,000
Recreation Programs	5.000	5.000	5.000	5.000	10,000	5.000	5.000	5.000	5.000	5.000	55.000
1159 - Miscellaneous Recreation Program Equipment	5,000	5,000	5,000	5,000	10,000	5,000	5,000	5,000	5.000	5,000	55,000
Recreation Facilities	5,000	289,000	110,000	5,000	10,000	270,000	70,000	5,000	5,000	267,000	1,006,000
494 - Ice Edger	-	9.000	110,000	-		270,000	70,000	-		207,000	9,000
495 - Ice Resurfacer		280.000									280.000
1156 - Abingdon Ball Diamond Building	-	200,000	110,000	-	-		-	-	-		110,000
1230 - Leisureplex Washroom Building Upgrades	-	-	110,000	-	-	155.000	-	-	-	-	155,000
1233 - Abingdon Interior Upgrades		-	-	-	-	115,000		-	-		115,000
1234 - Abingdon Exterior Upgrades	-	-	-	-	-	- 110,000		-	-	115,000	115,000
1235 - Wellandport Community Center Accessible Upgrades	-	-	-	_	-	-	70.000	-	- 1		70,000
1236 - Wellandport Community Center Building Upgrades	-	-	-	_	-	-		_	-	152,000	152,000
Libraries	186,700	78,600	108,800	215,550	183,000	275,850	144,200	98,750	98,000	145,900	1,535,350
588 - Radio Frequency Identification	-	-	-	60,000	40,000	-	-	-	-	-	100,000
590 - Automated Sorter	-	-	-	-	25,000	-	-	-	-	-	25,000
775 - Addition to Audio Visual Collection - All Library Branches	15,600	15,900	16,250	16,600	16,900	17,200	17,600	17,900	18,300	18,700	170,950
776 - Addition to Printed Collection - Smithville Library Branch	18,200	19,100	20,100	21,100	22,200	23,300	24,500	25,700	27,000	28,400	229,600
777 - Replacement Computers - Library Branches	12,000	4,500	5,800	5,800	5,800	5,800	5,800	5,800	5,800	5,800	62,900
779 - Addition to Printed Collection - Caistorville Library Branch	9,700	10,200	10,700	11,200	11,800	12,400	13,000	13,700	14,400	15,100	122,200
780 - Addition to Printed Collection - Wellandport Library Branch	12,100	12,700	13,300	14,000	14,700	15,400	16,200	17,000	17,800	18,700	151,900
967 - Smart TV	- 1	-	-	950	-	1,900	- 1	950	- 1	-	3,800
1004 - Non Network Replacement Computers - Library Branches	3,000	6,000	6,300	8,400	9,000	7,100	10,200	10,700	7,600	12,000	80,300
1069 - Library Strategic Planning	-	-	20,000	-	-	-	-	-	-	-	20,000
1077 - Revitalization of Caistorville Branch	100,000	-	-	-	-	-	-	-	-	-	100,000
1154 - Library Digital Signs	-	-	-	25,000	25,000	-	-	-	-	-	50,000
1155 - Caistor Library Outside Improvements	-	-	-	40,000	-	-	-	-	-	-	40,000
1167 - Front Desk Promotional TVs	-	4,000	-	-	-	-	-	-	-	-	4,000
1168 - Bookmobile	-	-	-	-	-	180,000	-	-	-	-	180,000
1170 - StoryWalks	-	-	-	6,000	6,000	6,000	-	-	-	-	18,000
1171 - Library Furniture Replacement	6,100	6,200	6,350	6,500	6,600	6,750	6,900	7,000	7,100	7,200	66,700
1173 - Addition to Makerspace	10,000	-	10,000	-	-	-	-	-	-	-	20,000
1268 - Book Vending Machine	-	-	-	-	-	-	50,000	-	-	-	50,000
1269 - Smithville Library Outside Improvement - Meeting Places	-	-	-	-	-	-	-	-	-	40,000	40,000
Planning & Heritage	110,000	140,000	180,000	100,000	85,000	100,000	75,000	-	-	12,000	802,000
175 - Economic Development Master Plan - Industrial Park	-	-	120,000	-	-	-		-	-	-	120,000
188 - Official Plan Update	85,000	-	-	-	-	-	75,000	-	-	-	160,000
453 - Municipal Comprehensive Review	-	-	-	100,000	- 75 000	-	-	-	-	-	100,000
454 - Zoning By-law Update	-	-	-	-	75,000	-	-	-	-	-	75,000
455 - Smithville and Township Trails and Corridors Master Plan	-	50,000	-	-	-	-	-	-	-	-	50,000
1057 - Agriculture/Agri-Tourism Opportunities/Climate Impact Assessment/Agricultural CIP	15.000	-	-	-		100,000		-	-	-	100,000
1213 - Affordable Housing Community Improvement Plan	15,000	10.000	10.000	-		-		-			15,000 30.000
1221 - Trees for All	,										30,000 50,000
1242 - Urban Forestry Strategy 1263 - Infill and Intensification Strategy	-	80,000	50,000	-	-	-	-	-	-	-	80,000
		80,000	-	-	10.000			-		12.000	22,000
1273 - Energy Conservation & Demand Management Plan	10.439.650	11,889,100	28,223,900	3,774,750		7.804.350	12.170.200	20.121.250	23,200,000		
TOTAL CAPITAL BUDGET BY YEAR	10,439,650	11,889,100	28,223,900	3,774,750	17,636,000	7,804,350	12,170,200	20,121,250	23,200,000	25,590,900	160,850,100

#### Q1 Are you responding to this survey as a:



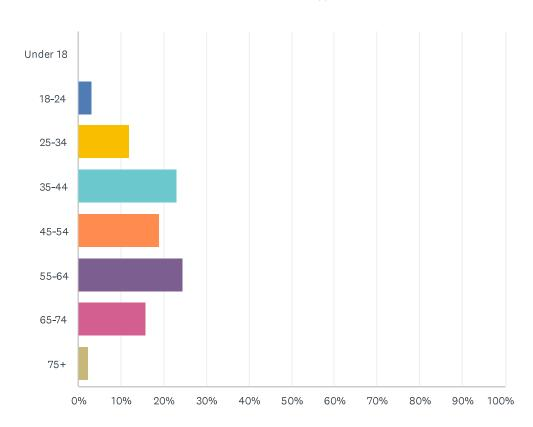


ANSWER CHOICES	RESPONSES	
Resident of West Lincoln	93.65%	118
Owner of Business in West Lincoln	0.79%	1
Stakeholder (i.e., association or service club doing work in West Lincoln)	0.79%	1
Other (please specify)	4.76%	6
TOTAL		126

#	OTHER (PLEASE SPECIFY)	DATE
1	test	1/9/2025 1:19 PM
2	Resident and business owner	1/8/2025 10:54 AM
3	me	1/7/2025 9:51 PM
4	Owner of Property in West Lincoln	1/6/2025 4:18 PM
5	Resident and Business owner	12/14/2024 7:54 AM
6	employee	12/12/2024 1:04 PM

### Q2 Which age category do you fall into?

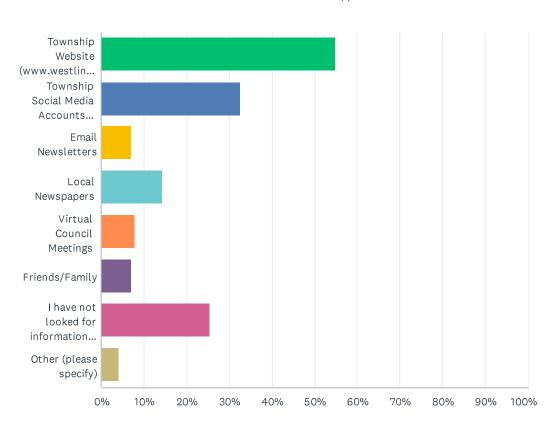
Answered: 126 Skipped: 0



ANSWER CHOICES	RESPONSES	
Under 18	0.00%	0
18-24	3.17%	4
25-34	11.90%	15
35-44	23.02%	29
45-54	19.05%	24
55-64	24.60%	31
65-74	15.87%	20
75+	2.38%	3
TOTAL		126

#### Q4 Where do you go to receive information about the Township's budget?



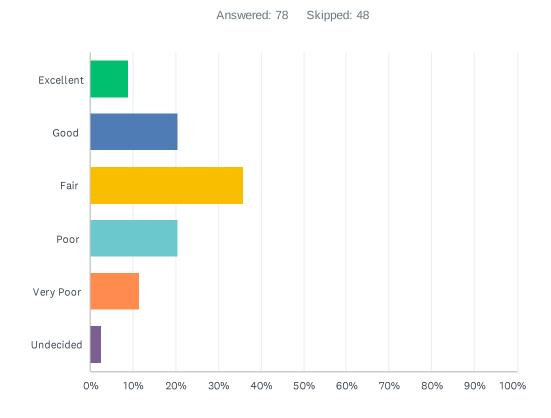


ANSWER CHOICES	RESPONSES	
Township Website (www.westlincoln.ca)	54.76%	69
Township Social Media Accounts (Facebook, X, Instagram)	32.54%	41
Email Newsletters	7.14%	9
Local Newspapers	14.29%	18
Virtual Council Meetings	7.94%	10
Friends/Family	7.14%	9
I have not looked for information about the Township budget before	25.40%	32
Other (please specify)	3.97%	5
Total Respondents: 126		

#	OTHER (PLEASE SPECIFY)	DATE
1	Mailed notices	1/8/2025 10:54 AM
2	Sign in front of Township offices	12/24/2024 6:58 PM
3	Television news	12/16/2024 10:39 AM
4	Community FB page	12/13/2024 11:00 AM

5 . 12/12/2024 6:02 PM

Q5 In 2024, the average assessment for a single-family home in the Township of West Lincoln was \$388,600 (based on a 2016 assessment date). Total property taxes totaled \$5,160 for such a property, with the urban area of the Township paying an additional \$72 for sidewalks and streetlights, for a total of \$5,232. The Township keeps 33% of the total property taxes collected to provide municipal services, or \$1,689 and \$1,761 respectively. Overall, how would you rate the value you are receiving in municipal services from your tax dollars?



ANSWER CHOICES	RESPONSES	
Excellent	8.97%	7
Good	20.51%	.6
Fair	35.90%	28
Poor	20.51%	.6
Very Poor	11.54%	9
Undecided	2.56%	2
TOTAL	7	'8

### Q6 Please explain the reasons for your rating.

Answered: 52 Skipped: 74

#	RESPONSES	DATE
1	I don't receive any of the services where we live yet I have significantly high property tax.	1/10/2025 3:56 PM
2	have only been a resident for 1 year. My only complaint is the flies and smell of manure. You need to do something about this.	1/10/2025 1:48 PM
3	Council is biased	1/10/2025 1:01 PM
4	Every year taxes keep going up	1/9/2025 4:28 PM
5	No concerns except the taxes we pay are very high	1/9/2025 1:33 PM
6	The Township does a good job with the funds available.	1/9/2025 11:18 AM
7	Most Services have been satisfactory, however the condition of our road is horrendous, and has cost us thousands in car repairs. The road should be paved, and STOP wasting time and tax payers money on stone and grading that doesn't last more that 3 days.	1/9/2025 9:10 AM
8	I have no public transit, no professional fire department, no indoor swimming pool, no friendly outdoor spaces, no outdoor tennis or pickleball courts As a condo corp. we own our own street, lights, sewers, and receive no snow removal. But we get no break in our taxes.	1/9/2025 8:44 AM
9	Goods and services don't match what we're paying.	1/8/2025 10:02 PM
10	Taxes are far too high for value recieved.	1/8/2025 6:05 PM
11	Feels like even though we have a community centre not a lot is offered for recreation or cancelled due to lack of involvement or awareness. If I want to participate in an exercise class I find myself driving to peach king centre	1/8/2025 4:43 PM
12	The only service I received was road clearing and garbage/recycling (which is regional, to town based).	1/8/2025 3:47 PM
13	In some ways I see the township making wise choices with the money like the roads, sidewalk, and watermain work done in the Killins area and the walkway by Ellis to Canborough, but in other ways, I see maintenance not being done well or properly when it comes to the gardens on the road boulevards and at parks. I would also like to see more funds, time, and energy focusing on repairs to roads and walkways and less on bureaucracy and by-laws	1/8/2025 2:49 PM
14	It is high compared to friends taxes in other areas who get more for their tax dollars.	1/8/2025 1:45 PM
15	We still live on a dirt road, no car wash in town, no transportation for seniors just in our town, internet/cell service is terrible in Niagara region.	1/8/2025 11:04 AM
16	We are in need of sewer and waterlines so that more houses can be built. Also affordable housing is desperately needed in this community.	1/7/2025 6:40 PM
17	I am rural and have to have water shipped in, roads not always plowed timely in winter.	1/7/2025 6:14 PM
18	We have very high property taxes and poorly plowed streets, very few amenities like tennis courts, the sign in town that identifies our municipality is spelled with a lower case S, the town does not draw businesses that add to the local culture or community.	1/7/2025 9:54 AM
19	I've lived on a gravel road for 29 years	1/6/2025 8:04 PM
20	West Lincoln is well taken care of, with a great community center.	1/6/2025 8:02 PM
21	I do not use any municipal services other than police. I am not on sewer or town services for water. I truck my water. I am on septic and for garbage removal I take care of it with sea service provider	1/6/2025 6:02 PM
22	Town does a great job on snow removal and fire protection services	1/6/2025 6:01 PM

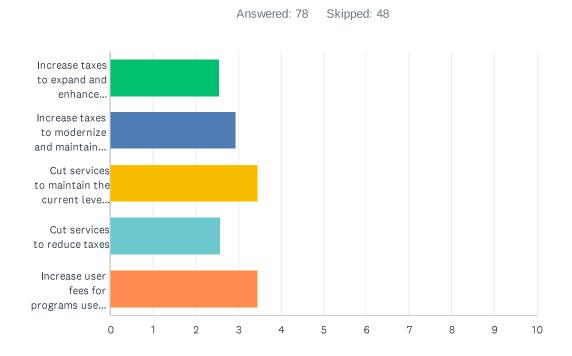
### T-02-2025 Township of West Lincoln 2025 Budget SurveySCHEDULE C

23	Owning a farm and reviving the farm tax credit makes a huge impact on our property taxes. If it weren't for this, I suspect our taxes would be significantly higher than necessary given what our neighbours pay for a 1/2 acre plot of land with a single family home.	1/6/2025 4:31 PM
24	There is usually a timely response to the needs in my subdivision, for example-snow clearing. I have had a couple of occasions needing to contact the Public Works Department and have not received a timely response or a response at all.	1/2/2025 8:41 AM
25	I own a country property. Although the township employees do a great job, the taxes have been going up staeadily with large increases and the value is no longer there.	1/1/2025 3:36 PM
26	I live in rural West Lincoln. It appears that urban services are prioritized in recent years and rural services are reduced or cut to help in balancing the budget. My area was promised road improvements several decades ago and still have not become any closer to reality. Rural infrastructure improvements have been scaled back and/or cancelled in recent years in order to complete major expenditures in the urban area that seem to get priority.	12/26/2024 9:42 AM
27	I think some of the money could be used in a better way	12/26/2024 12:03 AM
28	Rural road maintenance and winter cleaning.	12/25/2024 12:51 PM
29	We get lack of services for tax rates paid. Bi-monthly garbage pickup. Dirt roads, no water, sewer. What value am I getting? Nothing worth the cost. Neighbours who do not pay their fair share because their homes are still assessed at 1930 value yet have reno's without permits.	12/22/2024 1:41 PM
30	I feel basics seem covered with room for improvements	12/21/2024 2:09 PM
31	Always room to improve.	12/21/2024 10:28 AM
32	More sidewalks	12/21/2024 9:55 AM
33	I live in a condo community where the roads, sidewalks, lighting are privately owned. We pay for our own snow removal & road repairs. I believe we do not receive property tax discounts for this.	12/21/2024 8:17 AM
34	Our lane-way used to get plowed in the winter and graded in the summer, last couple years it has not.	12/17/2024 11:10 PM
35	Snowclearing roads and sidewalks. Use of the community centre. Canada Day celebrations.	12/17/2024 10:33 PM
36	Living in the country, it does not seem like we get many services. Besides snow removal and road maintenance, the municipal services are limited. Recreation services are centred in Smithville, so it is harder to access because of the distance. I do love and appreciate our local library branches and everything they do.	12/17/2024 10:06 PM
37	Our streets are kept clean, parks are kept neat, employees look like they are acutally working when out and about. good response when a letter of concern has been submitted.	12/17/2024 5:16 PM
38	considering how little the Township actually retains it does a good job	12/17/2024 9:46 AM
39	Very pleased with the services received for the taxes I currently receive.	12/16/2024 11:26 AM
40	We live in the hamlet of Boyle and feel like we receive very little service here.	12/16/2024 5:27 AM
41	Too much money for the services received	12/14/2024 7:04 PM
42	Since 2012 I've seen numerous new subdivisions which burden the existing infrastructure. The developers need to be charged higher fees for the additional pressure on existing infrastructure.	12/14/2024 2:02 PM
43	Times are tough right now.	12/14/2024 9:00 AM
44	We see very little publicized about where our taxes go, except for street lights and roundabouts and other unnecessary things when the money could be used better, such as damaged roads.	12/13/2024 8:58 PM
45	Taxes are too high do not want a increase	12/13/2024 8:53 PM
46	love where we live and the support we receive	12/13/2024 4:21 PM
47	I have no complaints about services. I am curious about staff salaries.	12/13/2024 11:26 AM

### T-02-2025 Township of West Lincoln 2025 Budget SurveySCHEDULE C

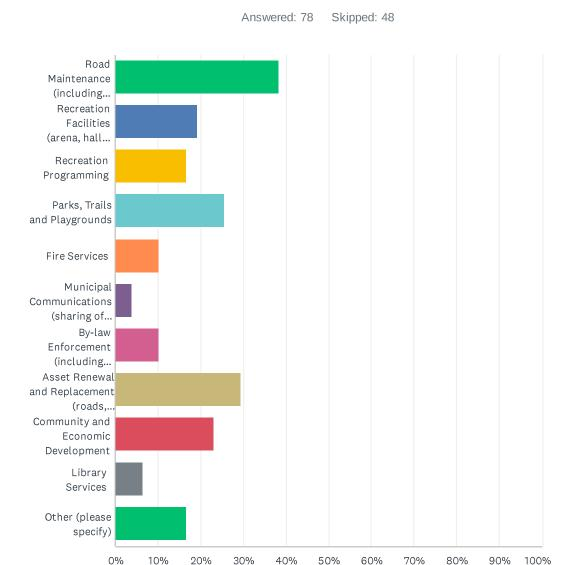
48	Not enough affordable housing for people wanting to downsize and our young people. We need some apartments. To many million \$ homes being built.	12/13/2024 9:35 AM
49	I enjoy my taxes going to improve services in our town.	12/13/2024 8:08 AM
50		12/12/2024 6:08 PM
51	Rural residents do not benefit from urban beautification and amenities.	12/12/2024 4:22 PM
52	i do not have any municipal services beyond road clearing. I pay for my own garbage removal services. We do not have sidewalks, sewage or water.	12/12/2024 1:12 PM

### Q7 To balance the budget, as required by law, the Township has several options to consider. Please rank the following options in order of preference, 1 being the highest.



	1	2	3	4	5	TOTAL	SCORE
Increase taxes to expand and enhance services	15.38% 12	12.82% 10	17.95% 14	20.51% 16	33.33% 26	78	2.56
Increase taxes to modernize and maintain services	15.38% 12	21.79% 17	19.23% 15	29.49% 23	14.10% 11	78	2.95
Cut services to maintain the current level of taxes	20.51% 16	34.62% 27	19.23% 15	20.51% 16	5.13% 4	78	3.45
Cut services to reduce taxes	11.54% 9	15.38% 12	20.51% 16	24.36% 19	28.21% 22	78	2.58
Increase user fees for programs used by residents and the broader community	37.18% 29	15.38% 12	23.08% 18	5.13% 4	19.23% 15	78	3.46

### Q8 Select two (2) service areas where you would like to see improvements, and therefore more tax dollars spent.

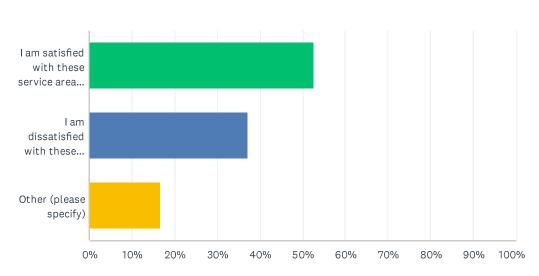


### Township of West Lincoln 2025 Budget Survey<sub>SCHEDULE C</sub>

ANSWER	CHOICES	RESPONSES	
Road Ma	ntenance (including winter road maintenance)	38.46%	30
Recreation Facilities (arena, halls, sports fields, etc.)			1
Recreation	n Programming	16.67%	13
Parks, Tr	ails and Playgrounds	25.64%	20
Fire Serv	ces	10.26%	8
Municipa	Communications (sharing of information and updates)	3.85%	(
By-law E	nforcement (including parking enforcement and animal control)	10.26%	8
Asset Re	newal and Replacement (roads, bridges, facilities, etc.)	29.49%	2:
Commun	ty and Economic Development	23.08%	1
Library S	ervices	6.41%	
	ease specify)	16.67%	1
	pondents: 78		
#	OTHER (PLEASE SPECIFY)	DATE	
1	An indoor pool somewhere in the region. Outdoor parks that have more than just soccer fields.	1/9/2025 8:44 AM	
2	Planning - increase permits and reduce the red tape to get things built. This is understood that as we are a 2 tier system there is more to this however it is important that this becomes an efficient and effective system with short timelines.	1/7/2025 6:40 PM	
3	Pay your students who actually work an appropriate wage - don't give yourselves a pay wage to sit on your asses	1/6/2025 7:34 PM	
4	Paving all existing Gravel Roads	1/6/2025 4:31 PM	
5	Building affordable housing,	12/26/2024 12:03	AM
6	Would love to see the soccer fields prioritized. With now no working field lights and poor lawn maintenance and a large increase to the amount of youth players it would make sense to invest it in. Ideally a turf field would only help, bringing in income from neighboring townships via rental fees.	12/17/2024 11:10	PM
7	I do not feel there should be any increases. Maintain current	12/14/2024 8:12 A	ΑM
8	Run options out of caister center	12/14/2024 7:54 A	M
9	Please don't increase taxes	12/13/2024 8:53 F	PM
10	Summer Care/March Break children availability- 1st offered to West Lincoln Residents Would love more walking/biking/rollerblading trails off the roads Love the fireworks and festivals	12/13/2024 4:21 F	PM
11	There is no need to spend more money for the sake of spending money	12/13/2024 10:19	AM
12	Rural high speed internet infrastructure	12/12/2024 4:22 F	PM
13	Efforts for new business start ups within the township to attract more businesses	12/12/2024 1:12 F	N

### Q9 Please select why you believe more tax dollars should be spent on these two (2) service areas.





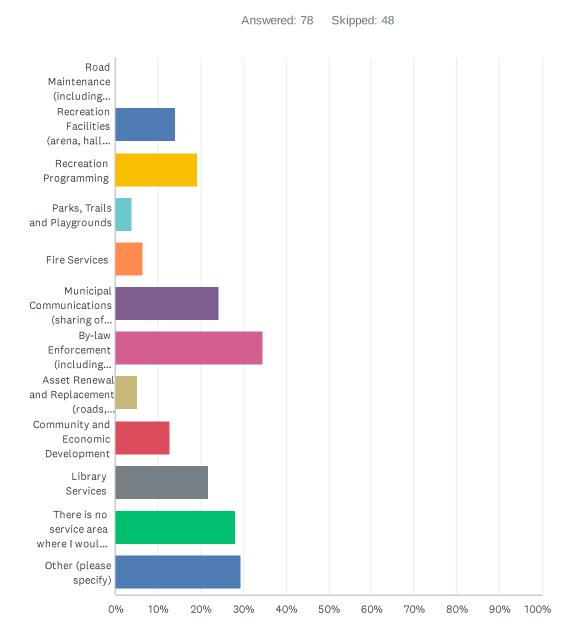
ANSWER CHOICES	RESPONSES	
I am satisfied with these service areas, however, I would welcome further enhancements.	52.56%	41
I am dissatisfied with these services and think they need improvements.	37.18%	29
Other (please specify)	16.67%	13
Total Respondents: 78		

#	OTHER (PLEASE SPECIFY)	DATE
1	More affordable access to families vs private rec	1/10/2025 3:56 PM
2	walkins free. however you need safe trails. specifcally the gravel trail that ends in a ditch. playing field that has no sidewalk access. sidewalks that are uneven. speeding traffic	1/10/2025 1:01 PM
3	The heart of a town comes from quality infrastructure. Maintain what we have and make areas where improvements are needed better.	1/8/2025 3:47 PM
4	Need more recreation programs and an indoor pool.	1/7/2025 1:27 PM
5	As stated, I live on a gravel road still after 29 years	1/6/2025 8:04 PM
6	Only reasonable place to spend money	1/6/2025 6:02 PM
7	Road Maintenance is kept at a respectable level. I would like to see more buisness development to increase the tax base.	1/1/2025 3:36 PM
8	Recreation programs for all age groups and consistent availability of activity learning. Bylaw enforcement has been woeful in Smithville particularly for noise no enforcement.	12/17/2024 10:33 PM
9	I am satisfied with Fire Services, I just think they should have more funds. Regarding Recreation Facilities, we need something in the west end of the municipality -Caistor Area	12/17/2024 9:46 AM
10	More recreation services and activities needed for area senior citizens.	12/16/2024 11:26 AM
11	Hard to find trails in the area	12/14/2024 7:54 AM

### T-02-2025 Township of West Lincoln 2025 Budget SurveySCHEDULE C

12	Don't increase budget	12/13/2024 8:53 PM
13	I'm satisfied with services. No enhancement is required.	12/13/2024 10:19 AM

### Q10 Select two (2) service areas where you would like to see services reduced, and therefore fewer tax dollars spent.



### T-02-2025 Township of West Lincoln 2025 Budget SurveySCHEDULE C

ANSWER CHOICES	RESPONSES	
Road Maintenance (including winter road maintenance)	0.00%	0
Recreation Facilities (arena, halls, sports fields, etc.)	14.10%	11
Recreation Programming	19.23%	15
Parks, Trails and Playgrounds	3.85%	3
Fire Services	6.41%	5
Municipal Communications (sharing of information and updates)	24.36%	19
By-law Enforcement (including parking enforcement and animal control)	34.62%	27
Asset Renewal and Replacement (roads, bridges, facilities, etc.)	5.13%	4
Community and Economic Development	12.82%	10
Library Services	21.79%	17
There is no service area where I would like to see services reduced	28.21%	22
Other (please specify)	29.49%	23
Total Respondents: 78		

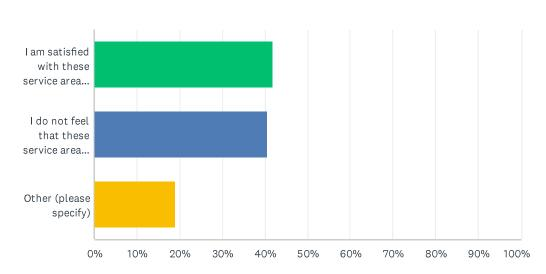
#	OTHER (PLEASE SPECIFY)	DATE
1	I don't feel there are enough services, so no need to reduce any	1/10/2025 1:48 PM
2	the arena is a huge debt hole	1/10/2025 1:01 PM
3	I don't want to see reductions	1/9/2025 11:18 AM
4	By-law is non existent in West Lincoln so we can eliminate that. Libraries are a thing of the past. Have a look inside our library at any time it's empty.	1/9/2025 8:44 AM
5	No comment	1/8/2025 4:43 PM
6	Don't want to see services reduced just kept local	1/8/2025 11:04 AM
7	Cutting anything will have cause and effect.	1/7/2025 6:40 PM
8	Most services are not even seen or used by rural people, some have no way of accessing them	1/7/2025 6:14 PM
9	n/a	1/7/2025 1:27 PM
10	As per the message above	1/6/2025 8:02 PM
11	Stop increasing taxes so you top hot shots get more money to do nothing. Pay the people who actually work an appropriate wage	1/6/2025 7:34 PM
12	Spending on woke propoganda	12/26/2024 12:03 AM
13	No service reduction	12/18/2024 9:09 PM
14	There is no service that I would want to reduce	12/17/2024 5:16 PM
15	I don't think any service area should be reduced	12/17/2024 9:46 AM
16	Cannot say i know enough	12/14/2024 7:04 PM
17	Don't reduce; leave as is.	12/14/2024 9:00 AM
18	Don't spend more	12/13/2024 8:53 PM
19	I like what we have to offer	12/13/2024 4:21 PM

### T-02-2025 Township of West Lincoln 2025 Budget SurveySCHEDULE C

20	Speed cameras	12/13/2024 11:28 AM
21	Staff salaries and benefits	12/13/2024 11:26 AM
22	Township staff	12/13/2024 9:35 AM
23	All these areas are important to maintain	12/13/2024 8:08 AM

### Q11 Please select why you believe fewer tax dollars should be spent on these two (2) service areas.





ANSWER CHOICES	RESPONSES	
I am satisfied with these service areas and think that tax dollars would be better used on other areas.	41.89%	31
I do not feel that these service areas require as much as attention as the Township is giving them.	40.54%	30
Other (please specify)	18.92%	14
Total Respondents: 74		

#	OTHER (PLEASE SPECIFY)	DATE
1	I don't want to see reductions	1/9/2025 11:18 AM
2	No comment	1/8/2025 4:43 PM
3	n/a	1/7/2025 1:27 PM
4	They require none of our money.	12/26/2024 12:03 AM
5	No need	12/22/2024 1:41 PM
6	I don't sense any area where spending can be reduced as I am unfamiliar with tge actual numbers	12/21/2024 2:09 PM
7	Parking is not enforced. Cars parked illegally for days and no tickets given.	12/19/2024 4:29 PM
8	I feeel tax dollars are being spent properly	12/17/2024 5:16 PM
9	I don't think fewer dollars should be spent anywhere	12/17/2024 9:46 AM
10	We will not benefit from any tax increase in our area	12/16/2024 5:27 AM
11	Not sure but have to answer this question to continue	12/14/2024 7:04 PM
12	Increase fees on programs so they aren't subsidies and users pay for program	12/14/2024 7:54 AM
13	I am generally very pleased with services provided.	12/13/2024 11:26 AM
14	under utilized demonstrating lack of interest by townspeople	12/12/2024 1:12 PM

## Q12 Keeping in mind the Township is not responsible for waste collection, recycling, transit, police, ambulance, schools, health care or social housing, do you have any additional comments you would like to be considered in preparation of West Lincoln's 2025 budget?

Answered: 36 Skipped: 90

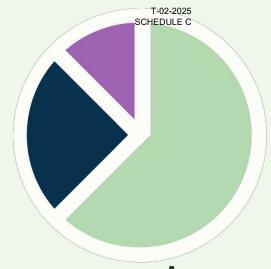
#	RESPONSES	DATE
1	The budget is the most important decision Council makes on an annual basis. I hope the Councillors take time to review and ask questions and be willing to make difficult decisions. Thank you for the opportunity to provide comments. Please spend our money wisely.	1/9/2025 11:18 AM
2	If the municipality is not responsible for all those things, then what are they going to? \$5000 per year is crazy for property taxes! It would be awesome to have them go down. Stretch the budget and penny pinch things to have the funds go further rather than constantly raising by significant percentages.	1/8/2025 10:02 PM
3	Please consider expanding the arena and building an indoor pool	1/8/2025 4:43 PM
4	I feel we could be doing more for local residents and stopping region from taking so much \$ from our township. Roads, transportation, senior living options etc	1/8/2025 11:04 AM
5	Affordable housing Application costs for developing.	1/7/2025 6:40 PM
6	Recreation programs are important. Also, investment and zoning for a multi business plaza with an affordable grocery store would be great.	1/7/2025 1:27 PM
7	The baseball diamond by the community centre needs work and to be fixed.	1/6/2025 9:04 PM
8	Pave our roads and maintain our roads!! Our roads are disgusting.	1/6/2025 8:04 PM
9	Give yourselves a pay cut and the employees who actually work more money. Don't spend thousands of dollars on a party tent cause "it's in the budget". Give your employees a bonus	1/6/2025 7:34 PM
10	Reduce staffing at office. You are bloated. There is no reason why a small township requires the number of administrative personnel who are not in the office.	1/6/2025 6:02 PM
11	Lower taxes. Since we moved in taxes have been going up every year	1/6/2025 6:01 PM
12	Continuous increases to our taxes year after year is unacceptable. Balancing the budget doesn't mean much if all that is being done to achieve this is increasing the limit to which money can be spent. It's time to trim "the fat" and get back to the basics.	1/6/2025 4:31 PM
13	Do not enhance NRT service within West Lincoln. It is a very costly venture already, which I would prefer the township not be a part of at all, but I also do understand some people do need it.	1/1/2025 3:36 PM
14	I feel that the creation of additional senior staff positions in excess of 300,000/year prior to the actual discussion of the complete 2025 budget was inappropriate. West Lincoln has very little assesment growth for 2025 and this extra annual expense is going to increase taxes substantially when combined with other increases in operational costs. Residents were already told in 2024 that the 2025 budget process would be difficult. Staffing increases of this magnitude are not appropriate at this time. It was also unacceptable to quietly have these staff positions pre-approved and hiring move forward prior to discussion on the complete budget. I appreciate that we have a new CAO with new ideas, but Council and the CAO must not lose site of the increasing annual costs to operate the municipality with only negligible increases in assessment.	12/26/2024 9:42 AM
15	I would like the Township to seriously consider the negative impacts building more houses in our community brings including but not limited to: more traffic, more bad drivers, rise of theft including cars, abuse of wonderful services provided by the Township, longer wait times for services, bigger classroom sizes. Yes we would like to welcome more people to West Lincoln,	12/25/2024 6:26 PM

#### T-02-2025 Township of West Lincoln 2025 Budget Surveyschedule C

however we can see the effects of building too much too quickly in the GTA and should do all we can to avoid such poor planning. People who live in West Lincoln understand that there

aren't a lot of amenities because we live in a small community so we will have to drive to them. We enjoy the small towns, how safe they are, how clean and well maintained they are. We want to keep that. We do not need to expand into huge cities like Hamilton, Mississauga, Toronto, etc What value do I get for my taxes then? West Lincoln provides next to nothing then. Pave my 12/22/2024 1:41 PM 16 road. Nothing comes to mind 12/21/2024 2:09 PM 17 Bike/walking trails 12/21/2024 10:28 AM 18 19 Just more of a focus on the soccer facilities to accommodate the growing interest and need. 12/17/2024 11:10 PM 20 None 12/17/2024 10:33 PM Our library branches provide equitable access to knowledge and resources that should be 21 12/17/2024 10:06 PM accessible by everyone. The many workshops and programs our libraries provide for free should be expanded. They are the heartbeat of our community. 22 This Township has been spending a lot of money on roads, I think our roads are fine. I would 12/17/2024 6:18 PM like to see Caistor have more recreation. Also, need to pressure Region to have police patrol our roads more. 23 a dog park would be nice, perhaps random adult supervision at the skate board area to control 12/17/2024 5:16 PM and diminish bad lanuguage and the leaving of garbage, (water bottles, etc) 24 Focus on modernizing and being efficient- use our tax dollars wisely. Stop the fixation on 12/17/2024 9:46 AM roads, there is more than that to our Township 25 Build a designated Senior Citizen Centre, much like in Grimsby, Winona and Stoney Creek. 12/16/2024 11:26 AM Thus creating more opportunities for Seniors to socialize and share common interests. Need more than just the Smithville Legion and programs at the WLCC. Maintain funding for recreation and libraries as these are the only community building activities 12/16/2024 5:27 AM 26 available for families. Too far for us to attend but necessary for any healthy community Each town within Niagara region needs a stronger voice on regional council. The regional tax 12/14/2024 2:02 PM 27 increases over the last 10 years is absolutely unacceptable. More police services are needed here. 28 12/14/2024 9:00 AM A deep dive into services and identify where more efficiencies, use of time and resources 29 12/14/2024 8:12 AM could lead to a reduction in cost. Increasing our industrial and commercial tax revenue and allowing the development of residential areas to move forward should be a top priority. I feel property standards needs to be on top of the radar. I am noticed a lack of standard on many rural properties. 30 Moderate tax increases are not a huge problem. However, increases of nearly 1000 dollars in a 12/13/2024 8:58 PM year is frankly ridiculous for how little we see from it Please be responsible with tax dollars 12/13/2024 8:53 PM 31 32 Salary increases need to slow down from what I have seen in the news. People in our 12/13/2024 11:26 AM community are struggling to make ends meet. Leaders should not be taking more from them for themselves 33 Please keep your roll in the community simple. 12/13/2024 10:19 AM 34 No 12/13/2024 8:08 AM 35 Stop wasteful spending on rural luxury roads with a dozen or less homes jacking up taxes and 12/12/2024 6:08 PM pushing seniors out of the community. 36 make it an affordable community. we live here because we prefer to be rural and typically are 12/12/2024 1:12 PM self-sufficient people. Any increase should be focused on those in the urban boundry where individuals are focused on infrastructure services.





### Township of West Lincoln

PRESENTATION OF DRAFT 2025 OPERATING AND CAPITAL BUDGET January 27, 2025

Introduction and Background

2025 Operating Budget

2025 Capital and Special Projects

2025 Levy Impacts

Long Term Capital and Reserves Forecast

Agenda

### Budget Principles

- Reserve contributions and withdrawals align with the Township Reserve Policy
- Infrastructure Funding Gap is being addressed
- Prepared with consideration to the Township's financial needs from 2025 to 2034
- Budget must be balanced (revenues = expenditures)
- Alignment to Township's Corporate Strategic Plan
- Concerted effort to keep operating budgets below or aligned with 2024 average inflation rate of 2.4%

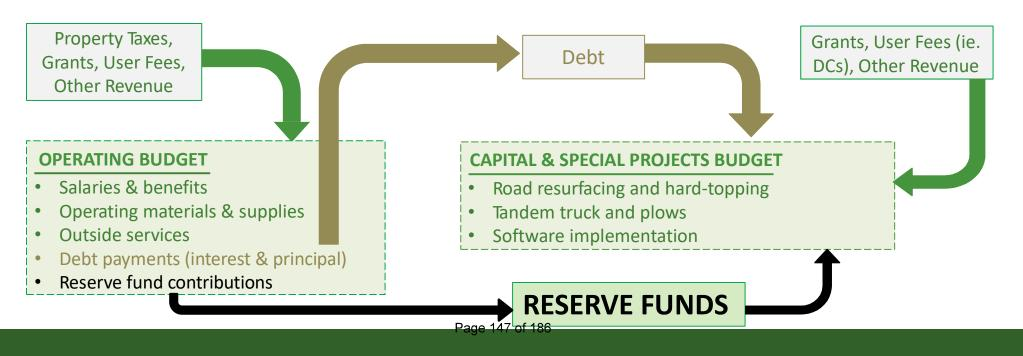
T-02-2025 SCHEDULE C

### Our Corporate Strategic Plan Themes

- 1. Build a safe, connected, caring and active community
- 2. Champion strategic and responsible growth
- 3. Enrich our strong agricultural legacy
- 4. Foundational: Advance organizational capacity and effectiveness

## How Do The Operating and Capital Budgets Work Together?

• Two budgets prepared by Administration: Operating and Capital & Special Projects

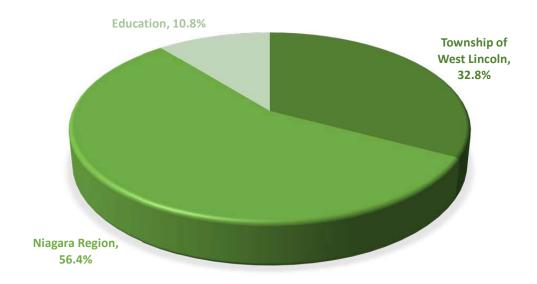


### Rate-Supported Service Areas

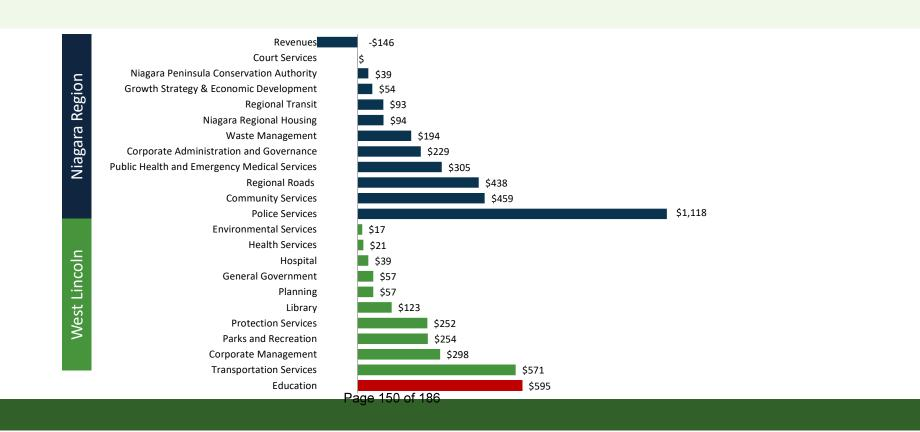
- The following service areas are self-funded, where revenues must cover expenditures:
  - Building, Water and Wastewater (sewer)
- Any surplus or deficit is either transferred to or from the appropriate reserves
- Equipment Costs are allocated to Road Maintenance, Winter Control, Arena, Water, Sewers, Recreation and Urban Sidewalks
- An allocation of overhead costs from Corporate Services and Transportation Services are charged to the rate-supported budgets

• The below chart represents the estimated breakdown of the 2025 property tax bill, by taxing authority:

## 2025 Property Tax Distribution



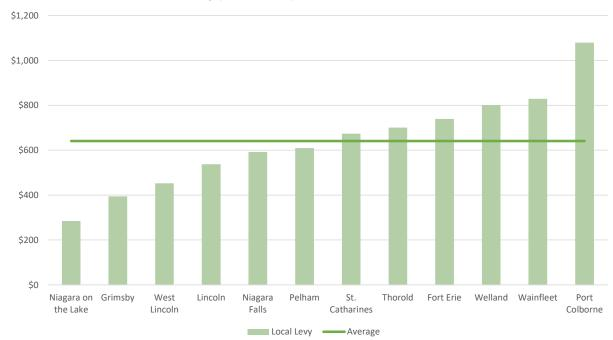
### What Did 2024 Property Taxes Pay For?



## 2024 Property Tax Comparator

#### T-02-2025 SCHEDULE C

#### Local Levy (Residential) for \$100,000 of Assessment



## 2024 Affordability Metrics

- West Lincoln has the lowest property taxes as a percentage of household income, in comparing against other local Niagara municipalities.
- West Lincoln is 3<sup>rd</sup> lowest when combined with water & sewer costs.

Municipality	2024 Estimated Average Household Income	2024 Average Residential Property Taxes	Property Taxes as a % Household Income	Residential Water/Sewer Costs (average 200 m³)	Property Taxes & Water/Sewer as a % Household Income
West Lincoln	\$136,336	\$4,922	3.6%	\$1,370	4.6%
Grimsby	\$140,321	\$5,277	3.8%	\$890	4.4%
Pelham	\$152,722	\$5,822	3.8%	\$1,195	4.6%
Thorold	\$102,396	\$4,051	4.0%	\$1,363	5.3%
Lincoln	\$134,846	\$5,396	4.0%	\$1,536	5.1%
Niagara on the Lake	\$140,702	\$5,872	4.2%	\$1,392	5.2%
Fort Erie	\$97,431	\$4,205	4.3%	\$1,744	6.1%
Niagara Falls	\$96,975	\$4,196	4.3%	\$1,219	5.6%
Welland	\$90,426	\$3,940	4.4%	\$1,511	6.0%
St. Catharines	\$95,846	\$4,296	4.5%	\$1,254	5.8%
Port Colborne	\$94,647	\$4,327	4.6%	\$1,898	6.6%
Wainfleet	\$120,422	\$5,874	4.9%	\$0	4.9%
Niagara Average	\$116,923	\$4,848	4.1%	\$6,129	5.2%
Provincial Average	\$124,639	\$4,522	3.7%	\$5,894	4.9%

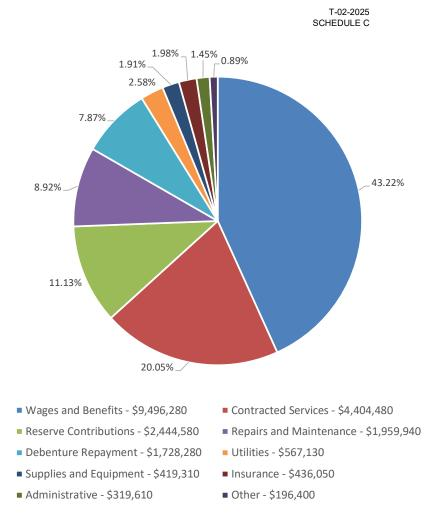
Data source: BMA Municipal Study 2024

Page 152 of 186

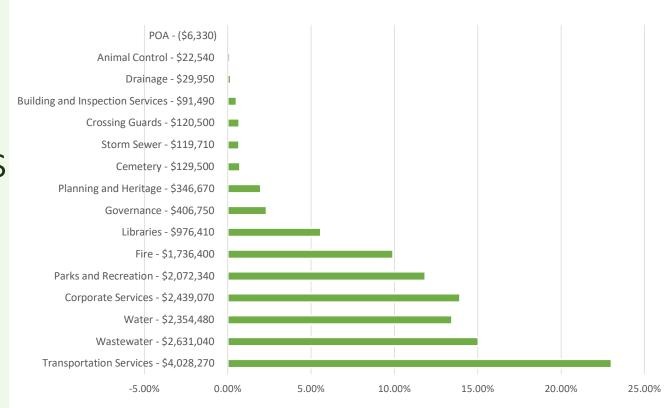
### Budget 2025 – Key Factors

- Due to assessment growth of 1.01%, the first \$97,772 of increase to the overall tax levy has no impact to property owners
- An expenditure increase/decrease of \$97,091 equates to a 1% change in the tax levy
- A 1% change to the tax levy equates to an approximate \$16 change to the West Lincoln portion of taxes for an average residential home, with an assessment of \$390,400
- The Province continues to defer when a new assessment date will be introduced. This results in no assessment changes for the majority of property owners. Valuations are based on the assessment date of January 1, 2016

## 2025 Operating Budget Expenditures

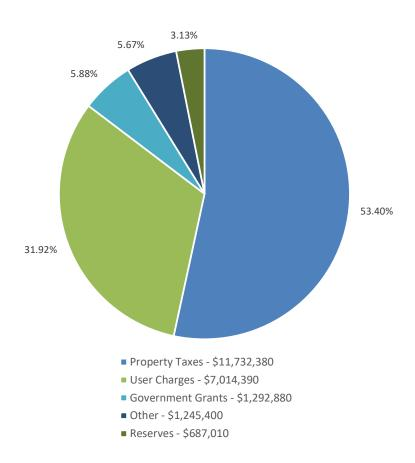


## 2025 Expenditures by Department

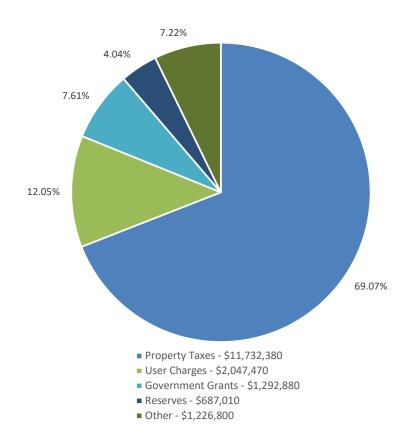


## 2025 Operating Budget Revenues



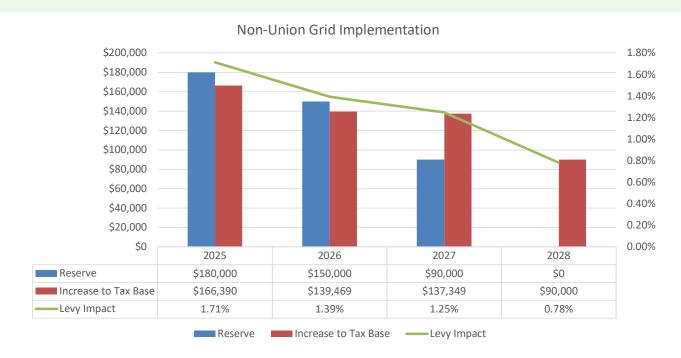


# 2025 Operating Budget Revenues Tax Supported



INVESTMENT IN INFRASTRUCTURE		
	<b>Budget Impact</b>	Levy Impact
Reserve Increases to Fund Capital and Special Projects	• \$487,330	• 5.02%

INVESTMENT IN STAFF		
	Budget Impact	<u>Levy Impact</u>
Cost of Living Adjustments	• \$231,710	• 2.39%
Non-Union Grid Implementation	• \$166,390	• 1.71%



INVESTMENT IN STAFF		
	Budget Impact	<u>Levy Impact</u>
Cost of Living Adjustments	• \$231,710	• 2.39%
Non-Union Grid Implementation	• \$166,390	• 1.71%
<ul> <li>Township of West Lincoln Staffing Level Enhancements:         <ul> <li>Supervisor of Accounting – New FTE</li> <li>Director, Community and Protective Services – New FTE</li> <li>Loss of Developer Contribution for Planning Department Position</li> <li>Parks and Recreation Part Time Staff – Increase in Hours</li> <li>Reinstatement of Part Time Administrative Assistant (0.5 FTE)</li> </ul> </li> <li>Library Board Staffing Level Enhancements:</li> </ul>	<ul> <li>\$128,000</li> <li>\$199,700</li> <li>\$60,000</li> <li>\$42,600</li> <li>\$35,600</li> </ul>	<ul><li>1.32%</li><li>2.06%</li><li>0.62%</li><li>0.44%</li><li>0.37%</li></ul>
Library Public Service Assistants – Increase in Hours and Rate	• \$41,300	• 0.43%

CONTRACTUAL OBLIGATIONS & GENERAL INFLATION					
	Budget Impact	<u>Levy Impact</u>			
General Expenditure Inflation Increase	• \$95,200	• 0.98%			
Software Cost Increases	• \$41,350	• 0.43%			

SERVICE LEVEL ENHANCEMENTS		
	Budget Impact	<u>Levy Impact</u>
Fire Services Emergency Services Coordination	• \$25,520	• 0.26%

# Overview of 2025 Operating Budget - Mitigation

MITIGATING FACTORS		
Increase to OMPF Grant	• \$(186,700)	• (1.92)%
Increase to Property Tax Penalty and Interest Revenue	• \$(40,000)	• (0.41)%
Planning Department Increase in Revenues	• \$(23,210)	• (0.24)%
Increase to Budgeted Dividend Revenue from PWPI	• \$(40,000)	• (0.41)%
Increase to Recreation Programming and Facility User Fees	• \$(65,800)	• (0.68)%
Increase in DC Funding for Fire Station 2 Debenture	• \$(76,330)	• (0.79)%
Increase in DC Funding for Recreation Centre Debenture	• \$(263,300)	• (2.71)%
Increase to Budgeted Donation from Wind Turbine Agreement	• \$(30,000)	• (0.31)%

Page 164 of 186

#### 2025 Water & Wastewater Rates

- This chart reflects the proposed water and wastewater (sewer) rate changes, to come into effect July 1, 2025.
- The consumptive rates are charged based on volume consumed.
- The water and sewer base rates are fixed and charged with each quarterly bill.

	July 2025	Current
Water Consumptive (per m³)	\$ 1.81	\$ 1.71
Sewer Consumptive (per m <sup>3</sup> )	\$ 2.09	\$ 1.97
Water Base	\$ 50.87	\$ 47.99
Sewer Base	\$ 117.26	\$ 110.62

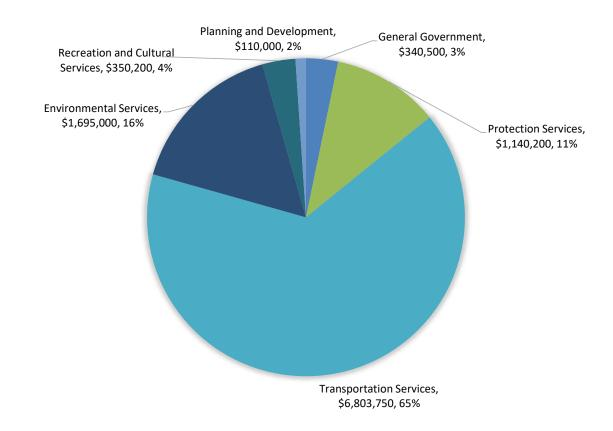
# Impact of Proposed Water & Wastewater Rates

- Based on an average consumption of 45 cubic meters per quarter, or 180 cubic meters annually:
  - Quarterly Bill increasing by \$19.42
  - Impact in 2025 is \$38.84

	Quarterly Charge					
	July 2025	Current				
Water Consumptive	\$ 81.45	\$ 76.95				
Sewer Consumptive	\$ 94.05	\$ 88.65				
Water Base	\$ 50.87	\$ 47.99				
Sewer Base	\$ 117.26	\$ 110.62				
Total	\$ 343.63	\$ 324.21				

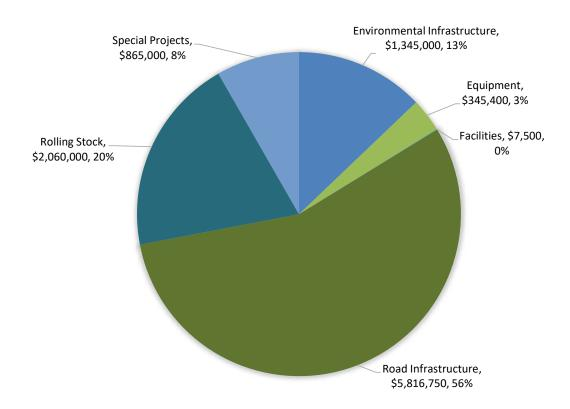
# 2025 Capital & Special Projects by Department

#### T-02-2025 SCHEDULE C

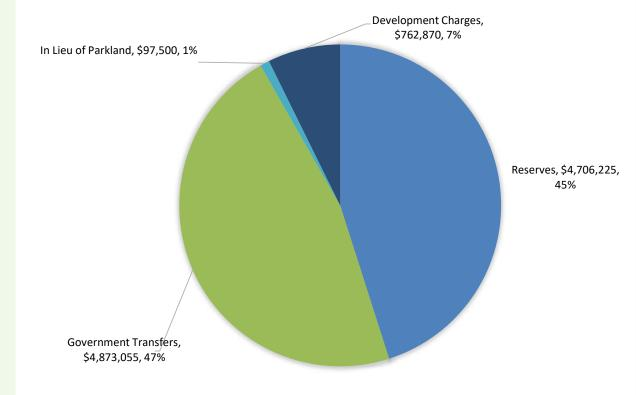


# 2025 Capital Projects by Asset Type





# Funding of 2025 Capital & Special Projects



#### 2025 Corporate Services Projects - \$340,500

Project	Rehabilitation/Renewal	Compliance	Growth	Service Improvement
1217 - Council Chambers Tech Upgrades	\$ 30,000			
1267 - Growth Fiscal Impact Study			\$ 70,000	
1271 - M365 Migration		\$ 100,000		
1277 - Townhall Security Cameras				\$ 7,500
1278 - Information Technology Masterplan				\$ 75,000
564 - Information Technology Network Hardware and Computers	\$ 52,500			
833 - Miscellaneous Corporate Management Equipment and Furniture	\$ 5,500			
	\$ 88,000	\$ 100,000	\$ 70,000	\$ 82,500

#### 2025 Fire Services Projects - \$1,140,200

Project	Rehabilitation/Renewal	Compliance	Growth	Service Improvement
1088 - Miscellaneous Fire Equipment	\$ 10,000			
1120 - Station 2 SBCA Cylinder Compressor and Filling Station			\$ 90,000	
1214 - Tablets for Fire Vehicles				\$ 5,200
56 - Fire Bunker Gear		\$ 35,000		
689 - Replacement of Pumper Station # 1	\$ 1,000,000			
	\$ 1,010,000	\$ 35,000	\$ 90,000	\$ 5,200

#### 2025 Transportation Services Projects - \$6,803,750

Project	Reh	abilitation/Renewal	Compliance	Growth	Service Improvement
1185 - Silverdale Road Resurfacing; from Twenty Mile Rd to Regional Road 20	\$	1,500,000			
602 - Spring Creek Rd Extension - From Hornak Rd to SG Rd 5				\$ 300,000	
976 - St. Ann's Road Reconstruction - From: Twenty Mile Rd to RR 20	\$	3,148,750			
14 - TWL-ID-B46 St. Ann's Bridge, 0.2 km South of Twenty Mile Rd.	\$	650,000			
169 - Pickup - To replace 2015 GMC Pickup Truck TR# 10018	\$	70,000			
237 - Miscellaneous Road Equipment	\$	7,000			
484 - Tandem Axle Dump Truck and Plow Unit - To replace 2015 International TR# 20036	\$	400,000			
485 - Replace 1 Tonne Dump Truck - To replace 2015 GMC TR# 25017	\$	110,000			
642 - Tandem Dump Truck and Plow Unit - To replace 2016 International TR# 20037	\$	400,000			
1036 - St. Ann's Road Reconstruction - Sidewalk Portion	\$	200,000			
713 - Signs - New & Replacement	\$	18,000			
	\$	6,503,750	\$ -	\$ 300,000	\$ -

#### 2025 Environmental Services Projects - \$1,695,000

Project	Rehabi	litation/Renewal	Coi	mpliance	Growth	Service Improvement
1252 - Dufferin Street Watermain Replacement	\$	60,000				
324 - Water Rate Study and Financial Plan			\$	60,000		
325 - Cube Van - To replace 2007 Chevrolet Van TR# 12004	\$	80,000				
420 - Water Meter Replacement Program	\$	35,000				
723 - Miscellaneous Water Equipment	\$	5,000				
743 - Water Meters - New Installation					\$ 25,000	
1250 - Dufferin Street Sanitary Sewer Replacement	\$	60,000				
430 - Urban Boundary Expansion - WW-SL-004B - Wastewater Servicing (Stage 3A)					\$ 200,000	
500 - Inflow & Infiltration Reduction Program	\$	200,000				
733 - Miscellaneous Wastewater Equipment	\$	5,000				
1032 - St. Ann's Road Reconstruction - Storm Sewer Portion	\$	700,000				
1182 - Townline Storm Water Management Pond			\$	265,000	·	
	\$	1,145,000	\$	325,000	\$ 225,000	\$ -

#### 2025 Parks and Recreation Projects - \$163,500

Project	Rehabilitation/Renewal	Compliance	Growth	Service Improvement
1159 - Miscellaneous Recreation Program Equipment	\$ 5,000			
1181 - New Wellandport Park & Shoreline Enhancements				\$ 150,000
138 - Miscellaneous Parks Equipment	\$ 8,500			
	\$ 13,500	\$ -	\$ -	\$ 150,000

#### 2025 Library Services Projects - \$186,700

Project	Rehabilitation/Renewal	Compliance	Growth	Service Improvement
1004 - Non Network Replacement Computers - Library Branches	\$ 3,000			
1077 - Revitalization of Caistorville Branch	\$ 100,000			
1171 - Library Furniture Replacement	\$ 6,100			
1173 - Addition to Makerspace			\$ 10,000	
775 - Addition to Audio Visual Collection - All Library Branches			\$ 15,600	
776 - Addition to Printed Collection - Smithville Library Branch			\$ 18,200	
777 - Replacement Computers - Library Branches	\$ 12,000			
779 - Addition to Printed Collection - Caistorville Library Branch			\$ 9,700	
780 - Addition to Printed Collection - Wellandport Library Branch			\$ 12,100	
	\$ 121,100	\$ -	\$ 65,600	\$ -

### 2025 Planning Projects - \$110,000

Project	Rehabilitation/Renewal	Compliance	Growth	Service Improvement
1213 - Affordable Housing Community Improvement Plan				\$ 15,000
1221 - Trees for All				\$ 10,000
188 - Official Plan Update		\$ 85,000		
	\$ -	\$ 85,000	\$ -	\$ 25,000

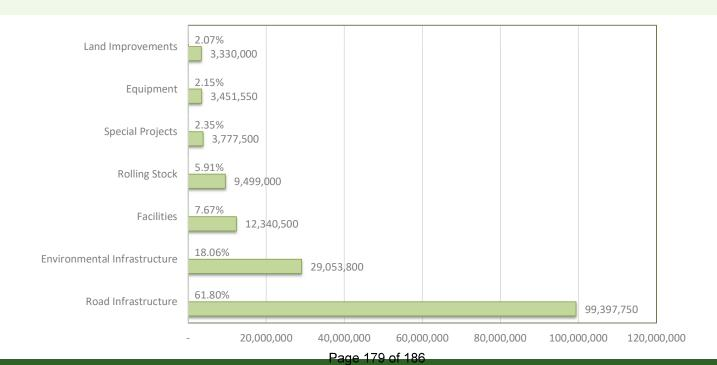
# 2025 Base Operating and Capital Budget Levy – Township Portion

	2024 Total Taxes	2025 Total Taxes (Proposed)	\$ Change	% Change
Assessment	\$390,400	\$390,400	\$0	0.00%
Municipal	\$1,657.99	\$1,782.37	\$124.38	7.50%
Hospital	\$38.68	\$34.98	-\$3.70	-9.57%
TOTAL	\$1,696.67	\$1,817.35	\$120.68	7.11%
Urban Service Area	\$72.60	\$76.83	\$4.23	5.83%
TOTAL WITH URBAN SERVICE AREA	\$1,769.27	\$1,894.18	\$124.91	7.06%

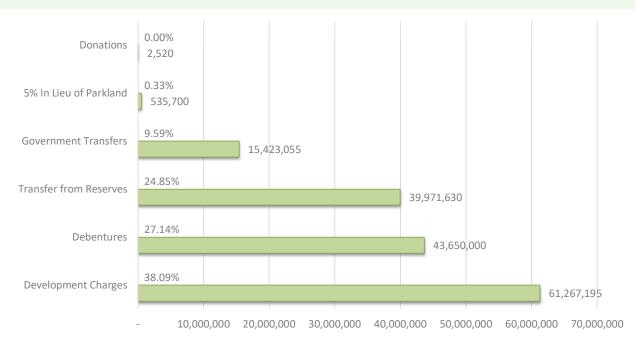
# 2025 Base Operating and Capital Budget Levy – Blended Rate

	2024 Total Taxes	2025 Total Taxes (Proposed)	\$ Change	% Change	
Assessment	\$390,400	\$390,400	\$0	0.00%	
Municipal	\$1,657.99	\$1,782.37	\$124.38	7.50%	
Hospital	\$38.68	\$34.98	-\$3.70	-9.57%	
Total Township	\$1,696.67	\$1,817.35	\$120.68	7.11%	
Region Education	\$2,889.18 \$597.31	\$3,128.40 \$597.31	\$239.22 \$0.00	8.28% 0.00%	
TOTAL	\$5,183.16 \$73.60	\$5,543.06	\$359.90	<b>6.94%</b>	
Urban Service Area TOTAL WITH URBAN SERVICE AREA	\$72.60 <b>\$5,255.76</b> Page 178 of 18	\$76.83 <b>\$5,619.89</b>	\$4.23 <b>\$364.13</b>	5.83% <b>6.93%</b>	

# Ten Year Capital Plan - Expenditures



# Ten Year Capital Plan - Funding

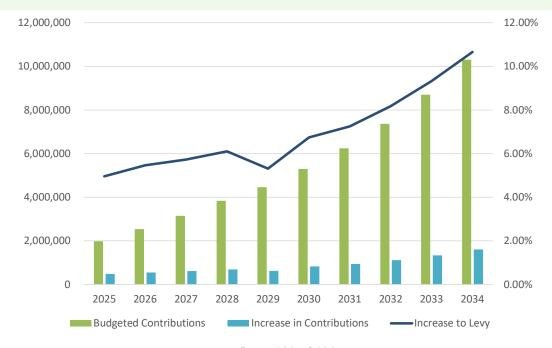


Page 180 of 186

# Forecast of Levy-Supported Reserve Closing Balances over Ten Year Capital Plan

Reserve	2024	2025	2026	2027	2028	2029	2030	2031	2032	2033	2034
Capital	1,358,800	153,860	466,210	680,910	1,792,110	1,511,810	1,780,560	852,460	1,341,660	2,036,460	5,722,460
Fire	1,368,200	732,000	1,158,800	(240,040)	340,352	1,128,822	2,012,987	2,997,184	4,308,621	5,988,745	8,074,894
Planning	311,950	288,370	237,120	173,720	196,820	151,520	127,020	159,745	228,245	310,445	397,045
Bridges	261,900	367,645	197,145	180,495	210,550	783,212	571,691	574,327	272,851	1,255,778	2,118,792
Facilities	284,600	272,100	157,100	206,100	234,700	210,300	74,900	193,400	438,500	414,200	561,600
Equipment	214,900	(205,600)	(39,300)	558,200	860,800	1,661,200	1,358,100	2,071,300	2,385,200	2,827,300	3,191,800
Cemetery	111,400	131,390	156,390	162,690	166,790	215,690	36,790	53,190	148,690	268,090	417,390
Library	475,200	362,600	368,100	368,300	268,250	191,690	58,240	37,410	60,960	94,400	36,620
Sidewalks	122,600	127,600	(41,900)	(35,800)	(29,100)	(21,700)	(13,600)	(4,700)	5,100	15,900	27,800
Technology	121,500	94,020	89,520	79,770	66,070	59,630	61,902	74,628	99,900	140,226	193,617
Closing	4,631,050	2,323,985	2,749,185	2,134,345	4,107,342	5,892,174	6,068,590	7,008,945	9,289,727	13,351,545	20,742,018

# Estimated Reserve Transfer Related Levy Increases over Ten Year Capital Plan



Page 182 of 186

# Questions/Comments